

# Twenty-second Meeting of the AFI Planning and Implementation Regional Group & Fifth Meeting of the Regional Aviation Safety Group for the AFI Region (APIRG/22 and RASG-AFI/5/4) (Accra, Ghana, 29 July – 02 August 2019)

## Agenda Item 3: Regional Activities

## UNSATISFACTORY CONDITIONS REPORTS (UCRs) – AIAG/16 REPORT

(Presented by IATA)

#### SUMMARY

This WP provides high level feedback on the outcomes of the Sixteenth Africa-Indian Ocean (AFI) Air Traffic Service (ATS) Incident Analysis Group (AIAG16) Meeting. The AIAG16 meeting analyzed the reported AIRPROX and related Air Safety Reports for the period 01 January to 31 December 2018. The 16<sup>th</sup> AIAG meeting took place in Johannesburg on the 6th and 7<sup>th</sup> of March 2019. The full AIAG16 Report is attached to this working paper as Appendix A.

# **REFRENCE(S):**

- AIAG16 Final Report Appendix A
- AIAG Terms of Reference

**Related ICAO Strategic Objective(s):** Safety, Air Navigation Capacity and Efficiency

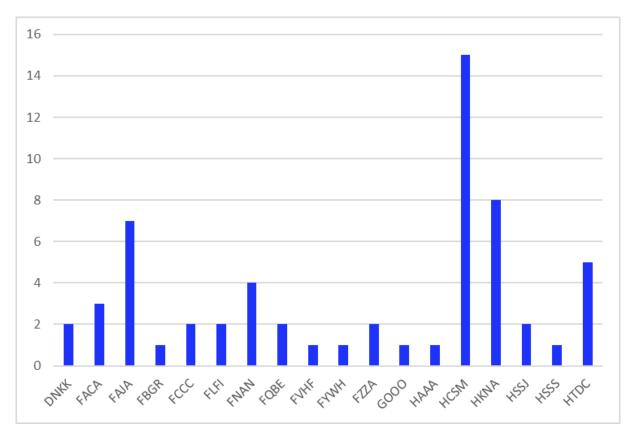
## 1. INTRODUCTION

- 1.1 The Africa and Indian Ocean (AFI) Air Traffic Service (ATS) Incident Analysis Group (AIAG) is a multi-stakeholder collaboration aimed at identifying and addressing the causal factors, for aviation safety occurrences resulting in the loss of separation in the AFI region.
- 1.2 The AIAG provides specific as well as general recommends to all AFI states, ANPS's, Aerodromes, Airspace Users, etc. as may be applicable, based on the AIAG analysis results that should be implemented to reduce the number of these occurrences to zero or as low as reasonably possible.

1

# 2. DISCUSSION

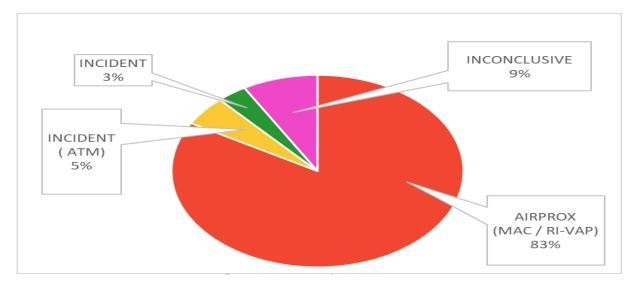
2.1 The AIAG16 meeting analyzed a total of 60 UCR's which occurred during the period 01 January to 31 December 2018 as received from 18 States in the AFI Region.

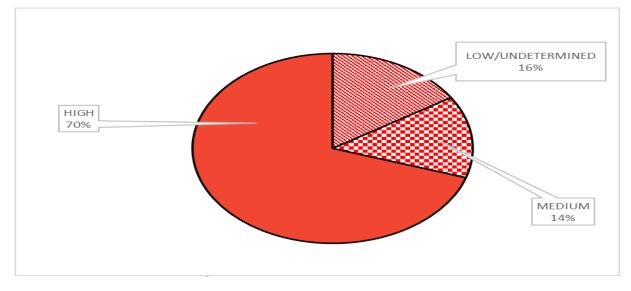


2.2 The analysis found that 50 of the 60 reported AIRPROX events were confirmed to be MAC<sub>1</sub> or RI-VAP<sub>2</sub> events. The majority of the MAC / RI-VAP events were classified high risk, whilst 14% were medium risk. The risk classification for the remaining 16% of MAC/RI-VAP events could not be determined.

<sup>&</sup>lt;sup>1</sup> MAC - Airprox / ACAS/TCAS alerts / loss of separation / near mid-air collisions

<sup>&</sup>lt;sup>2</sup> **RI-VAP** - Any occurrence at an aerodrome involving the incorrect presence of an aircraft, vehicle, or person on the protected area of a surface designated for the landing and take-off of aircraft, where such presence leads to the potential collision with an aircraft either on ground or in the air (approach / take off).

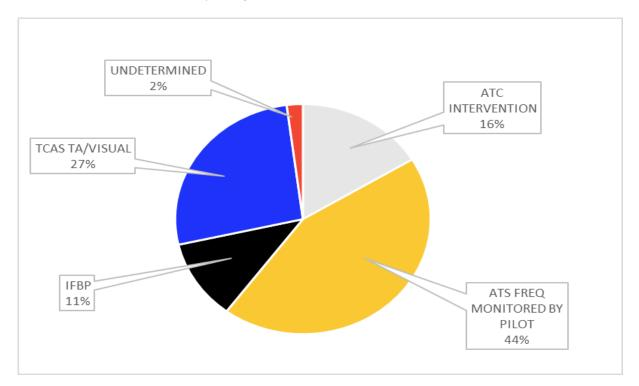




- 2.3 Analysis indicated that in the 50 MAC / RI-VAP events analyzed, the separation minima was compromised, but timeously restored by means of one, or a combination of, the following:
  - a) ATS frequency monitoring by the pilot,
  - b) TCAS TA / visual,
  - c) ATC intervention,
  - d) IFBP and
  - e) Undetermined.
- 2.4 A marked improvement is noted with respect to the separation being restored by undetermined means; 2% compared to 50% in 2017. It should also be considered that this has been achieved
  - 3

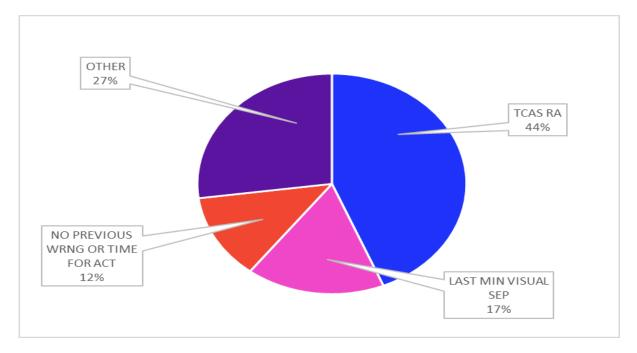
despite an almost 20% reduction in the feedback rate.

- 2.5 IFBP remains an important safety net, especially in the North East AFI Region where IFBP remains critical, having played a part in the restoration of separation in 10 of the 11 MAC events in this area.
- 2.6 The upward trend where separation is restored by crew through the monitoring of the ATS frequency (18% to 44%) and TCAS TA / VISUAL (14% to 27%) over the past year, is a concern in that the crew is effectively doing the work of the ATS.

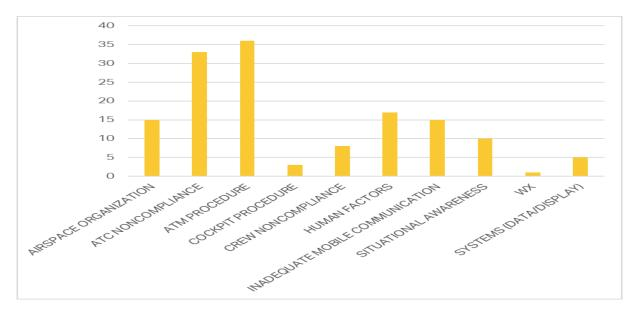


- 2.7 When separation was compromised, despite initial intervention, the value of TCAS RA has proved vital in collision avoidance in 21 of the 50 MAC / RI-VAP events, which is a 14% improvement when compared to the 58% of last year. The decrease in the use of TCAS RA however, is not indicative of an improvement in the safety nets.
- 2.8 The avoidance of collision was achieved through last minute visual separation in 8 events while the remaining 19 events were avoided through what can be interpreted as providence (no warning, no action or undetermined means). This is a 14% increase from 2017 and is indicative of extremely high risk in the safety management system.

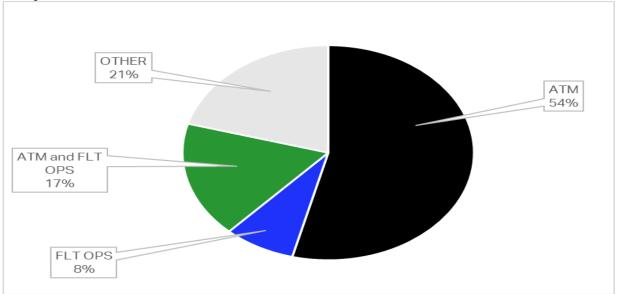
4



- 2.9 In line with a more holistic systems approach to analysis going forward the AIAG has combined causes and contributory factors into a single subject category Causal Factors. Analysis history has shown that there is never a single cause to any event; and that errors are symptoms of a greater problem in the system. For the effective addressing of safety issues all causal factors require addressing.
- 2.10 The following causal factors were identified through the 2018 analysis:
  - a) ATM procedures,
  - b) ATC non-compliance,
  - c) Human factors,
  - d) Inadequate mobile communications,
  - e) Airspace organization,
  - f) Situational awareness,
  - g) Crew non-compliance,
  - h) Systems data and display and
  - i) Weather.
- 2.11 Analysis indicates that ATM Procedures and ATC non-compliance were the biggest causal factors in 2018. This is disappointing considering the reported improvement in staffing levels and training in the region which were previously thought to be the biggest contributory factors. This is certainly indicative that there are underlying causal factors that are not being adequately addressed.
  - 5

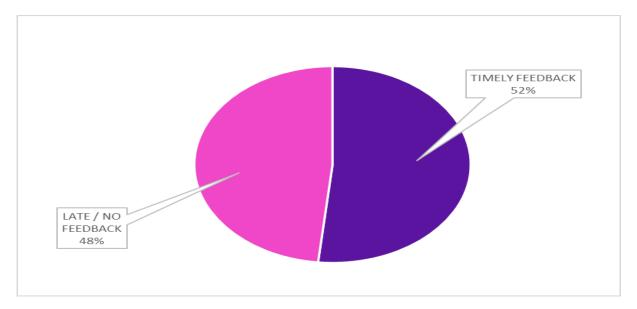


2.12 The analysis showed that 54% of the causal factors are found in the ATM domain and 17% in a combined ATM / flight operation (FLT OPS) environment; while 8% are found only in-flight operations.



- 2.13 The overall feedback rate has reduced to a low of 52% in 2018, including late feedback provided during the AIAG Meeting. This is largely a result of no investigation feedback being provided. Some States only provided feedback on 50% or less of the events that took place.
- 2.14 The success of AIAG and the improvement of ATS safety in the AFI Region hinges critically on the quality of the investigations and feedback reports, which should be completed and
  - 6

forwarded to the secretariat (asrafi@iata.org) in the shortest time possible and definitely well before the AIAG meeting commences.



2.15 The AIAG results and trends for the past 10 years show a general improvement in the number of MAC / RI-VAP events for the region. The trend however is not steep enough to achieve the regional target of zero AIRPROX by 2020.

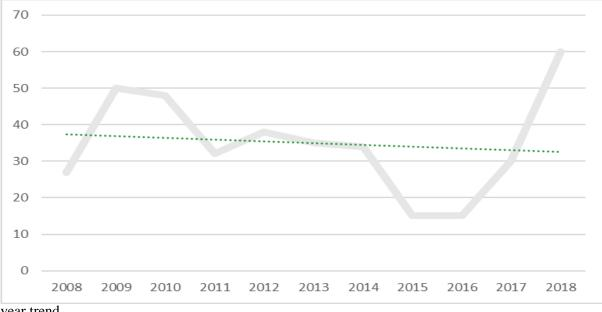


2.16 The overall causal factors over the past 10 years have been categorized into 3 main categories; ATM, CNS and human factors. Overall the trend in each case shows a decline in the numbers, however the trend for human factors is close to horizontal and should there be no real improvement in the next period, it will become an incline.

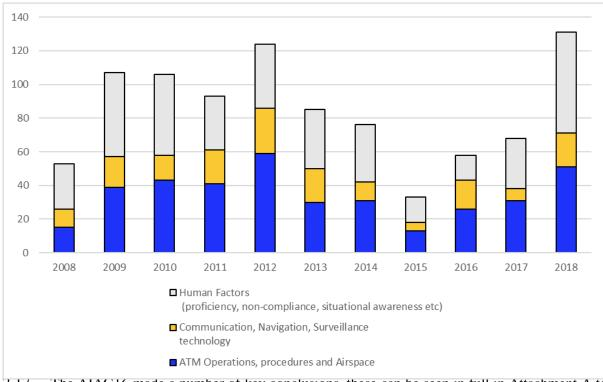




8



year trend



The AIAG16 made a number of key conclusions, these can be seen in full in Attachment A to 2.17this working paper. Fundamental to these are:

- a) The risk severity in the region remains alarmingly high;
- b) State Safety Programs (SSP), Safety Management Systems (SMS) and just culture in the region lack maturity;
- c) A lack of exhaustive investigation hinders the identification and addressing of all causal factors and lack of timely feedback hindering the AIAG process; and
- d) Inadequate civil / military coordination and cooperation continues to impact safety and efficiency in the region.

#### 3. ACTION BY THE MEETING

- 3.1 The meeting is invited to:
  - a) Take note of and endorse the content on the AIAG16 report found in Appendix A of this working paper,
  - b) Implement the state specific and general recommendations of the AIAG16,
  - c) Commit to:
    - i. Further develop the safety culture (including just culture) in the region through the effective implementation of SSP's and SMS;
    - ii. Ensure that the investigation of events drill down deep into all causal factors, finding not only the "what" happened, but more importantly, the "why" it happened;
  - iii. Submit comprehensive investigation report, including all causal factors (the "what" and the "why"), corrective and preventative action to the AIAG secretariat; and
  - iv. Make concerted efforts to implement more effective civil / military coordination and cooperation in the pursuit of improving both safety and efficiency in the region.

-END-