



INTERNATIONAL CIVIL AVIATION ORGANIZATION WESTERN AND CENTRAL AFRICA OFFICE

Twenty-fourth Meeting of the AFI Satellite Network Management Committee (SNMC/24)

(Abuja, Nigeria, 14-18 November 2016)

AFTN AND ATS/DS CIRCUIT AVAILABILITY STATISTICS FOR KANO FLIGHT INFORMATION REGION



LAGOS CENTER AFTN CIRCUIT AVAILABILITY FROM JANUARY TO OCTOBER 2016.

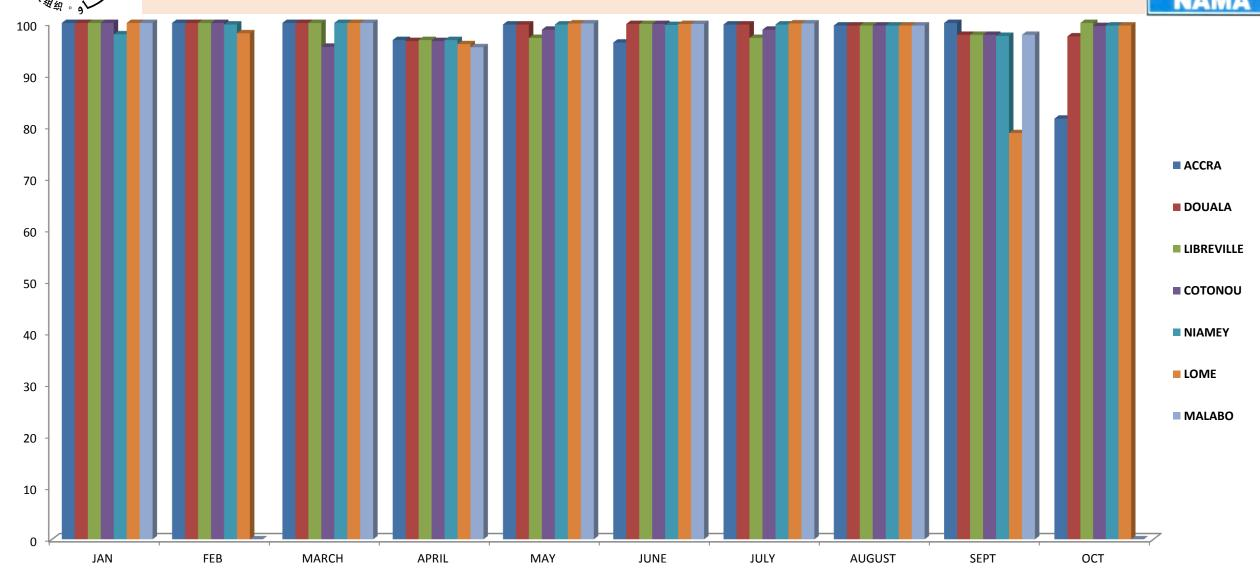


| STATION | ACCRA | DOUALA | LIBREVILLE | COTONOU | NIAMEY | LOME | MALABO |
|---------|-------|--------|------------|---------|--------|------|--------|
| MONTH | % | % | % | % | % | % | % |
| JAN | 100 | 100 | 100 | 100 | 97.8 | 100 | 100 |
| FEB | 100 | 100 | 100 | 100 | 99.7 | 98.0 | 98.0 |
| MARCH | 100 | 100 | 100 | 95.4 | 100 | 100 | 100 |
| APRIL | 96.7 | 96.5 | 96.7 | 96.5 | 96.7 | 95.9 | 95.3 |
| MAY | 99.7 | 99.7 | 97.1 | 98.7 | 99.7 | 99.9 | 99.9 |
| JUNE | 96.2 | 99.8 | 99.8 | 99.8 | 99.6 | 99.8 | 99.8 |
| JULY | 99.7 | 99.7 | 97.1 | 98.7 | 99.7 | 99.9 | 99.9 |
| AUGUST | 99.5 | 99.5 | 99.5 | 99.5 | 99.5 | 99.5 | 99.5 |
| SEPT | 100 | 97.7 | 97.7 | 97.7 | 97.5 | 78.7 | 97.7 |
| ОСТ | 81.5 | 97.4 | 100 | 99.4 | 99.5 | 99.5 | 100 |
| | | | | | ! | | |



AFTN PLOT







STATION

MONTH

JAN

FEB

MARCH

APRIL

MAY

JUNE

JULY

SEPT

OCT

AUGUST

ACCRA

%

100

100

100

96.7

99.7

96.2

99.7

99.5

100

81.5

DOUALA

%

100

100

100

96.5

99.7

99.8

99.7

99.5

97.7

97.4

I ACOC CENTED

COTONOU

%

100

100

95.4

96.5

98.7

99.8

98.7

99.5

97.7

99.4

NIAMEY

%

97.8

99.7

100

96.7

99.7

99.6

99.7

99.5

97.5

99.5

LOME

%

100

98.0

100

95.9

99.9

99.8

99.9

99.5

78.7

99.5



MALABO

| ATS/DS CIRCUIT AVAILABILITY FROM | I JAN TO | OCT | 2016 |
|----------------------------------|----------|-----|------|
| | | | |

| 新祖知。 9 y | ATS/DS CIRCUIT | AVAILABILITY | FROM JAN | 10 001 | 2016 |
|----------|----------------|--------------|----------|--------|------|
| | | | | | |
| | | | | | |
| | | | | | |

LIBREVILLE

%

100

100

100

96.7

97.1

99.8

97.1

99.5

97.7

100

| | ATS/DS CIRCUIT AVAILABILITY FROM JAN TO OCT 2016 | DIN |
|---|--|-----|
| · | | |

| 6 | 1 | AW | (A) |
|---|---|----|-----|
| | | | |

%

100

98.0

100

95.3

99.9

99.8

99.9

99.5

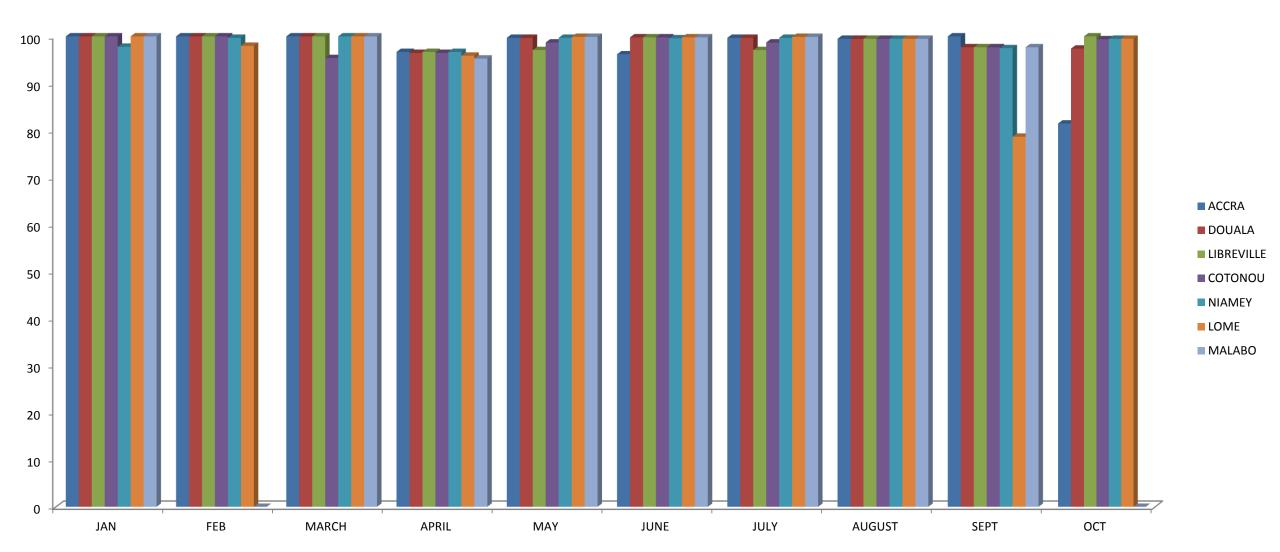
97.7

100



ATS/DS PLOT







COMMENT ON THE STATISTICS



REASONS FOR CIRCUIT FAILURE

- ❖ POWER OUTAGE AT THE EARTH STATION
- LOSS OF FRAME ON MODEM AND MOL2P
 - i. IN JAN, NAIMEY FRAME RELAY LINK ON MOL2P WAS DOWN FOR ABOUT 17HOURS.
 - ii. IN FEB, MALABO MODEM RECEIVE CARRIR WAS OFF FOR 10 DAYS.
 - iii. IN OCT, ACCRA MODEM TX & RX WENT OFF FOR 5 DAYS
 - iv. IN APRIL MOISTURE CAUSED EARTH STATION FAILURE





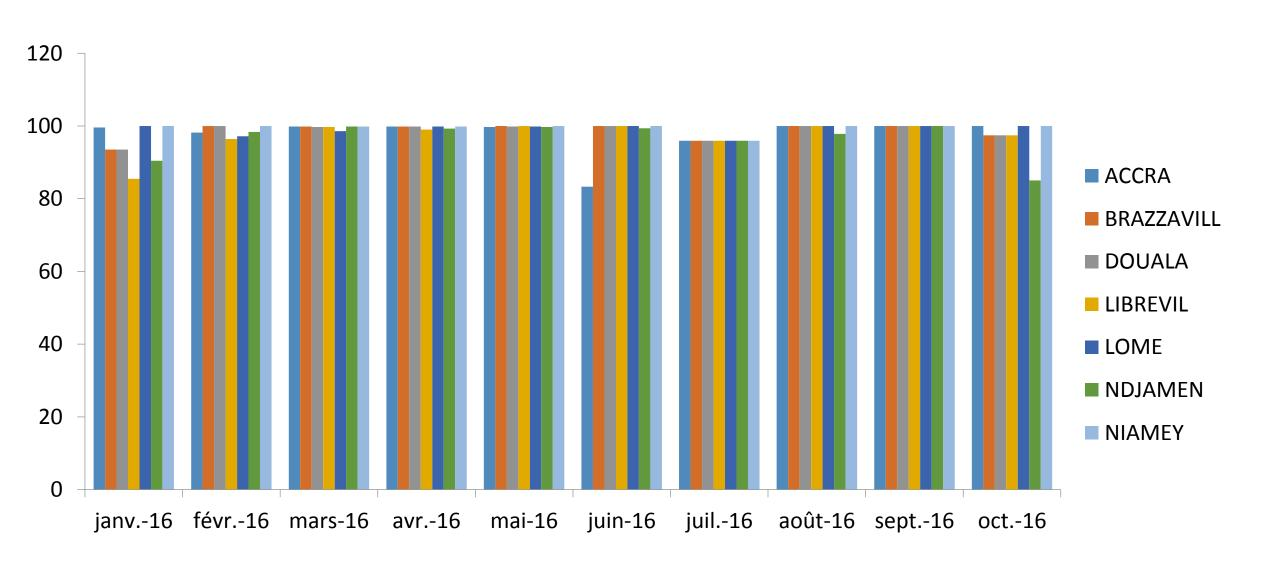
KANO CENTER AFTN CIRCUIT AVAILABILITY FROM JANUARY TO OCTOBER 2016

| stations | Accra | Brazzaville | Doula | Libreville | Lome | Ndjamena | Niamey |
|----------|--------|-------------|--------|------------|--------|----------|--------|
| Month | % | % | % | % | % | % | % |
| Jan. '16 | 99.60 | 93.35 | 93.55 | 85.48 | 100.00 | 90.45 | 100.00 |
| Feb. '16 | 98.21 | 100.00 | 100.00 | 96.43 | 97.17 | 98.36 | 100.00 |
| Mar. '16 | 99.86 | 99.86 | 99.72 | 99.72 | 98.61 | 99.86 | 99.86 |
| Apr.'16 | 99.86 | 99.86 | 99.86 | 99.03 | 99.86 | 9930 | 99.86 |
| May '16 | 99.73 | 100.00 | 99.87 | 100.00 | 99.87 | 99.73 | 100.00 |
| June '16 | 83.33 | 100.00 | 100.00 | 100.00 | 100.00 | 99.40 | 100.00 |
| July '16 | 95.97 | 95.97 | 95.97 | 95.97 | 95.97 | 95.97 | 95.97 |
| Aug. '16 | 100.00 | 100.00 | 100.00 | 100.00 | 100.00 | 97.85 | 100.00 |
| Sep. '16 | 100.00 | 100.00 | 100.00 | 100.00 | 100.00 | 100.00 | 100.00 |
| Oct. '16 | 100.00 | 97.45 | 97.45 | 97.45 | 100.00 | 85.08 | 100.00 |



AFTN PLOT







KANO CENTER ATS/DS PERCENTAGE CIRCUIT AVAILABILITY FROM JANUARY TO OCTOBER,2016

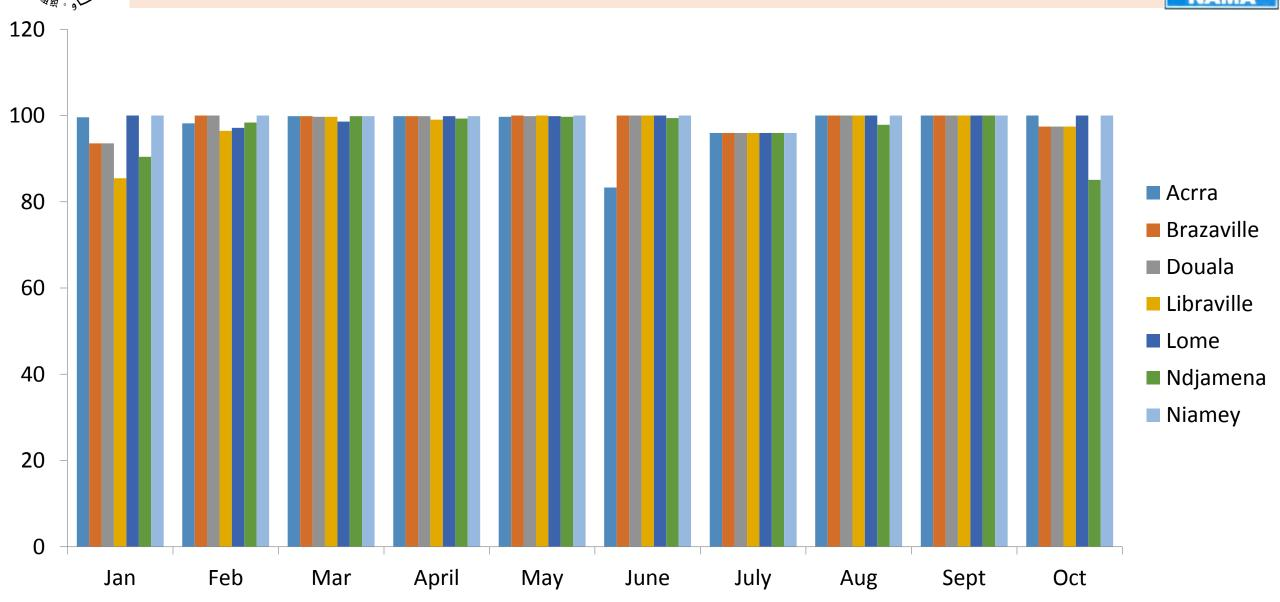


| Stations | Accra | Brazzaville | Douala | Libreville | Lome | Ndjamena | Niamey |
|----------|-------|-------------|--------|------------|-------|----------|--------|
| month | % | % | % | % | % | % | % |
| Jan | 98.79 | 98.5 | 97.85 | 98.8 | 100 | 99.3 | 100 |
| Feb | 100 | 100 | 100 | 99.4 | 100 | 97.6 | 100 |
| March | 99.86 | 98.75 | 99.7 | 99.72 | 98.6 | 99.86 | 99.86 |
| April | 99.86 | 99.86 | 99.86 | 99.03 | 99.86 | 99.30 | 99.86 |
| May | 99.7 | 100 | 99.86 | 100 | 99.86 | 99.86 | 100 |
| June | 100 | 100 | 100 | 100 | 100 | 99.86 | 99.4 |
| July | 95.97 | 95.97 | 95.97 | 95.97 | 95.97 | 95.97 | 95.97 |
| August | 100 | 100 | 99.87 | 99.87 | 100 | 96.81 | 100 |
| Sept | 100 | 100 | 100 | 100 | 98.47 | 100 | 100 |
| Oct | 96.77 | 100 | 100 | 98.25 | 100 | 98.78 | 100 |



ATS/DS PLOT









COMMENT ON THE STATISTICS

- The Earth station failed in July due to rain water that entered the waveguide assembly. It lasted for 3 days.
- Circuits with percentage availability below ICAO recommended 97% are in blue colour in the table







| | , • | • | | . 1 | 4 |
|-----|---------|-----|-----|---------|----------|
| Tha | meeting | 1 C | rac | DATSALL | $t \cap$ |
| | meemig | 12 | | iuosicu | w |
| | | | | 1 | |

- Note the statistical information contained in the paper
- Take actions to resolve problems of circuits that are not working well
- Pursue the re-engineering of the network more vigorously.





MERCI BEAUCOUP, MERCI

