

ECONOMIC DEVELOPMENT

NO COUNTRY LEFT BEHIND

AVIATION PERSONNEL FORECASTS

Sainarayan A

Chief Aviation Data and Analysis ICAO

Shenzhen / 13th December 2018



ECONOMIC DEVELOPMENT

NO COUNTRY LEFT BEHIND

39th Assembly Outcome regarding Personnel Forecasts

Report on the Development of a single set of harmonized long-term forecasts (A39-WP/64)

Update global and regional 20-year forecasts for pilots, maintenance personnel and air traffic controllers (DOC 9956) in April 2018 to meet the needs of the ICAO Next Generation Aviation Professional (NGAP) programme.

Global and Regional 20-year Forecasts

Doc 9956

Pilots • Maintenance Personnel • Air Traffic Controllers Approved by the Secretary General and published under his authority





Aviation Data and Analysis Panel met in March 2017

The Panel recommended that:

a) the Secretariat should continue its work in the development of the forecast of licensed aviation professionals within the timeline proposed and with the help of the MDWG-LTF and the TFGs; and

b) the Secretariat should consider other sources of information available, which can supplement existing ICAO data and results of the survey.



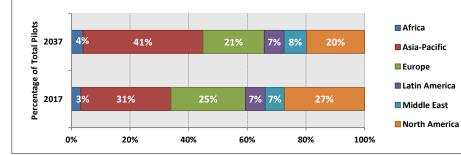


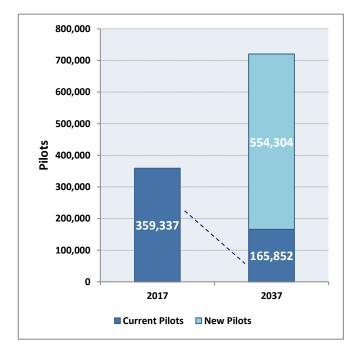




Commercial Pilot Demand Forecasts

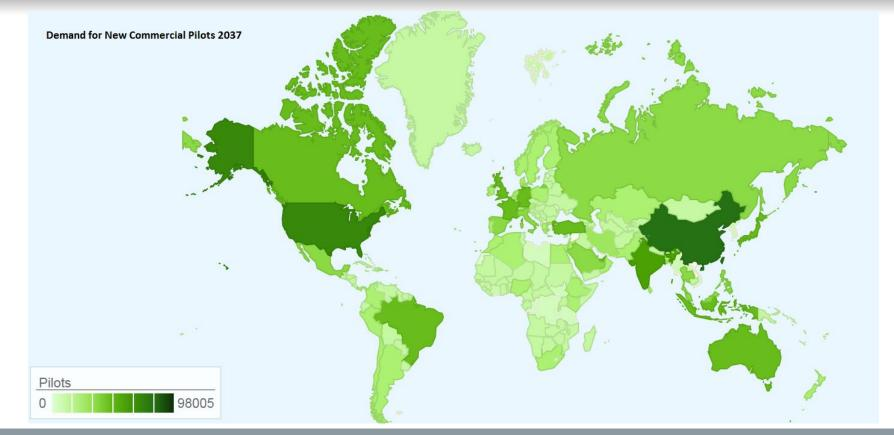
Region	2017 Total	2037 Total	2037 New*
Africa	11,610	28,915	23,457
Asia/Pacific	110,461	294,362	244,975
Europe	91,393	150,926	111,236
Latin America/Caribbean	24,189	48,454	36,374
Middle East	23,374	55,755	44,692
North America	98,310	141,744	93,570
World	359,337	720,156	554,304







ICAO ECONOMIC DEVELOPMENT





ICAO ECONOMIC DEVELOPMENT NO COUNTRY LEFT BEHIND

Commercial Pilot Demand Forecasts Top 10 Countries Driving the Growth in Demand for new Pilots

Country	Flag	Rank 2017	Pilots 2017	% of World 2017	Rank 2037	Pilots 2037	% of World 2037	Demand for new Pilots* 2037
China	*>	2	41,979	12.2%	1	115,876	16.7%	98,005
United States		1	81,366	23.6%	2	115,023	16.5%	74,811
India	θ	8	9,346	2.7%	3	35,701	5.1%	31,849
United Kingdom		3	12,387	3.6%	4	22,600	3.2%	17,058
United Arab Emirates		9	9,330	2.7%	5	20,467	2.9%	16,031
Australia	3 4	13	7,711	2.2%	6	18,552	2.7%	14,827
Canada	٠	5	10,285	3%	7	18,234	2.6%	13,176
Japan	٠	4	10,745	3.1%	8	17,558	2.5%	12,403
France		10	9,329	2.7%	9	15,708	2.3%	11,445
Germany		7	9,485	2.8%	10	14,944	2.1%	10,635
A								



ECONOMIC DEVELOPMENT NO COUNTRY LEFT BEHIND

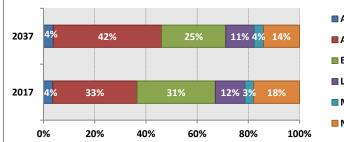
Air Traffic Controllers



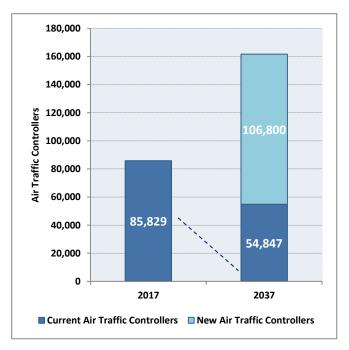


Air Traffic Controller Demand Forecasts

Region	2017 Total	2037 Total	2037 New*
Africa	3,098	6,190	4,203
Asia/Pacific	28,270	68,427	50,732
Europe	26,249	40,498	23,540
Latin America/Caribbean	9,962	17,895	11,418
Middle East	2,940	5,933	4,056
North America	15,310	22,704	12,852
World	85,829	161,647	106,800









Air Traffic Controller Demand Forecasts Top 10 Countries Driving the Growth in Demand for new Air Traffic Controllers

Country	Flag	Rank 2017	ATC 2017	% of World 2017	Rank 2037	ATC 2037	% of World 2037	Demand for new ATC 2037
China	•2	2	9,804	11.4%	1	26,021	16.1%	20,021
United States		1	13,868	16.2%	2	20,445	12.6%	11,522
India	8	11	2,229	2.6%	3	8,586	5.3%	7,234
United Kingdom		3	4,392	5.1%	4	7,292	4.5%	4,470
Australia	# #	10	2,239	2.6%	5	4,852	3%	3,436
Brazil	\diamond	5	3,182	3.7%	6	5,337	3.3%	3,237
France		7	2,880	3.4%	7	4,667	2.9%	2,795
Turkey	C+	13	1,914	2.2%	8	3,686	2.3%	2,463
Germany		4	3,273	3.8%	9	4,516	2.8%	2,403
Japan	٠	6	2,997	3.5%	10	4,364	2.7%	2,394



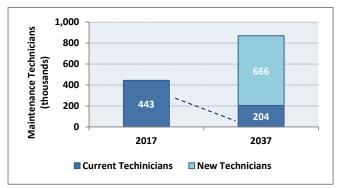
Maintenance Technicians and Cabin Crew



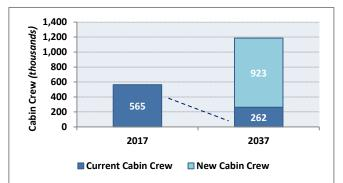
Maintenance Technicians and Cabin Crew Demand Forecasts

Maintenance Technicians

Region	2017 Total	2037 Total	2037 New*
Africa	14,081	35,008	28,407
Asia/Pacific	132,910	354,931	295,572
Europe	114,084	181,408	132,690
Latin America/Caribbean	30,310	59,869	44,734
Middle East	24,718	59,501	47,760
North America	127,174	179,015	116,827
World	443,276	869,732	665,990



Region	2017 Total	2037 Total	2037 New*
Africa	18,660	46,239	37,452
Asia/Pacific	182,215	484,718	402,826
Europe	139,110	250,080	187,882
Latin America/Caribbean	36,080	74,644	56,719
Middle East	49,559	116,771	93,435
North America	139,540	213,096	144,864
World	565,163	1,185,548	923,179





NO COUNTRY LEFT BEHIND

Maintenance Technicians and Cabin Crew Demand Forecasts Top 10 Countries Driving the Growth in Demand for new Technicians and Cabin Crew

Country	Flag	Maintnance Technicians 2017	Cabin Crew 2017	Maintnance Technicians 2037	Cabin Crew 2037	New Maintnance Technicians 2037	New Cabin Crew 2037
China	*)	52,062	63,784	142,617	179,608	120,468	152,425
United States		100,512	124,328	139,876	182,631	90,053	121,804
India	8	11,404	14,488	43,358	56,670	38,663	50,695
United Kingdom		14,198	22,107	24,977	43,368	18,664	33,356
United Arab Emirates		9,111	21,938	20,686	45,916	16,385	35,389
Australia	**	8,851	13,609	21,189	32,999	16,909	26,451
Japan	٠	11,724	21,102	18,206	37,684	12,644	27,371
Canada	•	12,552	15,140	21,172	30,343	14,959	22,973
France		11,157	15,226	18,368	26,959	13,288	19,962
Germany	-	11,085	16,434	17,023	27,319	12,015	19,779

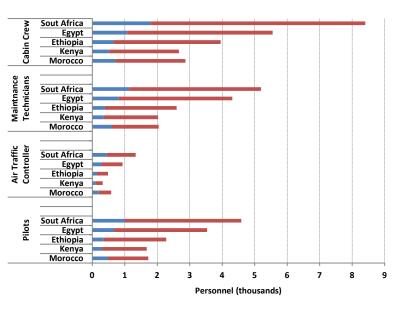


Regional and Global Personnel Summary



Africa (Top 5 Countries driving the demand for new personnel)

Personnel Forecast 2037



2017 2037 Total 2037 New Country Flag Sout Africa > =2,025 4,585 3,589 1.386 3.530 2.859 Egypt Ethiopia **-8**-741 2,279 1,927 Kenya 694 1,675 1,372 Morocco 1.014 1.724 1.238

Pilots

Maintenance Technicians

Country	Flag	2017	2037 Total	2037 New
Sout Africa	\succ	2,300	5,192	4,053
Egypt	8	1,677	4,312	3,495
Ethiopia	-é-	810	2,598	2,209
Kenya		815	2,027	1,672
Morocco		1,265	2,046	1,439

Air Traffic Controllers

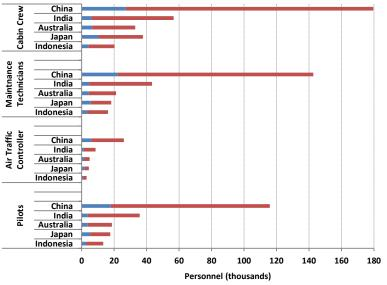
Country	Flag	2017	2037 Total	2037 New
Sout Africa	\succ	692	1,336	887
Egypt	8	443	935	652
Ethiopia	-ē-	225	482	339
Kenya	=	162	323	219
Morocco		312	585	385

Cabin Crew								
Country	Flag	2017	2037 Total	2037 New				
Sout Africa	\succ	3,694	8,405	6,616				
Egypt	8	2,236	5,551	4,478				
Ethiopia	-0-	1,415	3,954	3,295				
Kenya	=	1,150	2,667	2,150				
Morocco		1,499	2,868	2,151				



Asia/Pacific (Top 5 Countries driving the demand for new personnel)

Personnel Forecast 2037



FIIOL3							
Country	Flag	2017	2037 Total	2037 New			
China	*)	41,979	115,876	98,005			
India	8	9,346	35,701	31,849			
Australia	#	7,711	18,552	14,827			
Japan	٠	10,745	17,558	12,403			
Indonesia		5,794	13,232	10,581			

Dilote

Maintenance Technicians

Country	Flag	2017	2037 Total	2037 New
China	•)	52,062	142,617	120,468
India	8	11,404	43,358	38,663
Australia	# *	8,851	21,189	16,909
Japan	٠	11,724	18,206	12,644
Indonesia		7,176	16,210	12,930

Air Traffic Controllers

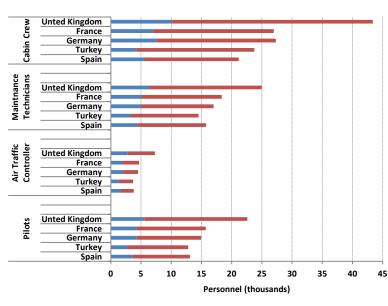
Country	Flag	2017	2037 Total	2037 New
China	•>	9,804	26,021	20,021
ndia	8	2,229	8,586	7,234
Australia	# #	2,239	4,852	3,436
Japan	٠	2,997	4,364	2,394
ndonesia		1,302	2,987	2,164

Country	Flag	2017	2037 Total	2037 New
China	•>	63,784	179,608	152,425
India	8	14,488	56,670	50,694
Australia	#	13,609	32,999	26,451
Japan	٠	21,102	37,684	27,372
Indonesia		8,598	20,299	16,325



Europe (Top 5 Countries driving the demand for new personnel)

Personnel Forecast 2037



Country	Flag	2017	2037 Total	2037 New	С
Unted Kingdom		12,387	22,600	17,058	Unte
France		9,329	15,708	11,445	Franc
Germany		9,485	14,944	10,635	Germ
Spain	6	8,533	13,094	9,446	Spair
Turkey	C+	6,191	12,814	10,141	Turke

Pilots

Air Traffic Controllers

Country	Flag	2017	2037 Total	2037 New
ed Kingdom		4,392	7,292	4,470
nce		2,880	4,667	2,795
many		3,273	4,516	2,403
in	6	2,612	3,805	2,120
key	C+	1,914	3,686	2,463

Maintenance Technicians

Country	Flag	2017	2037 Total	2037 New	C
Unted Kingdom		14,198	24,977	18,665	Unte
France		11,157	18,368	13,288	Gerr
Germany		11,085	17,023	12,015	Fran
Spain	6	10,581	15,779	11,281	Spai
Turkey	C+	7,628	14,530	11,254	Turk

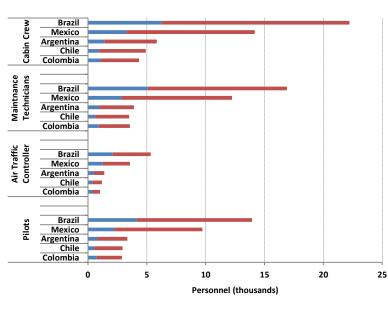
Country	Flag	2017	2037 Total	2037 New
nted Kingdom		22,107	43,368	33,356
ermany		16,434	27,319	19,779
ance		15,226	26,959	19,962
pain	6	12,855	21,163	15,590
ırkey	C+	9,570	23,770	19,582



ECONOMIC DEVELOPMENT NO COUNTRY LEFT BEHIND

Latin America/Caribbean (Top 5 Countries driving the demand for new personnel)

Personnel Forecast 2037



2017 2037 Total 2037 New Flag Country Brazil 0 7,723 13,939 9,807 4.836 9,726 7,468 Mexico 2,548 Argentina 1,577 3,347 Chile 1.104 2,937 2,393 Colombia 1,527 2.882 2,145

Pilots

Maintenance Technicians

0 (-	0047	0007 7 ()	0007 N
Country	Flag	2017	2037 Total	2037 New
Brazil	\diamond	9,437	16,900	11,827
Mexico	4	6,116	12,237	9,389
Argentina		1,846	3,907	2,969
Chile	•	1,277	3,493	2,859
Colombia		1,882	3,559	2,650

Air Traffic Controllers

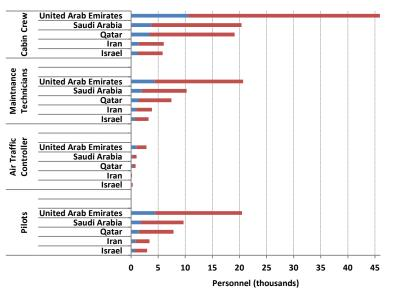
Country	Flag	2017	2037 Total	2037 New
Brazil	\diamond	3,182	5,337	3,237
Mexico	4	1,945	3,562	2,308
Argentina		769	1,392	894
Chile	•	560	1,183	818
Colombia		597	1,027	639

Cabin Crew								
Country	Flag	2017	2037 Total	2037 New				
Brazil	\diamond	11,988	22,212	15,922				
Mexico	4	6,927	14,170	10,921				
Argentina	•	2,745	5,854	4,478				
Chile	•	1,970	4,912	3,955				
Colombia		2,273	4,334	3,229				



Middle East (Top 5 Countries driving the demand for new personnel)

Personnel Forecast 2037



	• • •				~ ~ ~
Country	Flag	2017	2037 Total	2037 New	Country
United Arab Emirates		9,330	20,467	16,031	United Arab Em
Saudi Arabia	-	3,787	9,704	7,874	Saudi Arabia
Qatar		3,117	7,846	6,431	Qatar
Iran		1,627	3,410	2,628	Iran
Israel	٥	1,322	2,954	2,321	Israel

Air Traffic Controllers

Country	Flag	2017	2037 Total	2037 New
ted Arab Emirates		1,476	2,836	1,894
udi Arabia	100	445	1,007	721
tar		400	843	588
ı		124	203	124
ael	٥	154	295	197

Maintenance Technicians

Pilots

Country	Flag	2017	2037 Total	2037 New
United Arab Emirates		9,111	20,686	16,385
Saudi Arabia	100	4,015	10,250	8,285
Qatar		2,964	7,454	6,092
Iran		1,909	3,864	2,947
Israel	٥	1,475	3,237	2,523

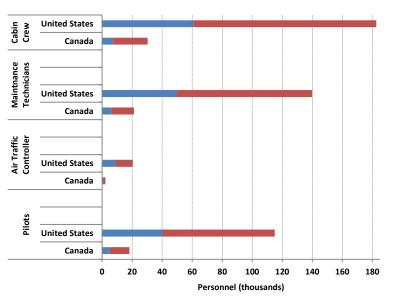
Country	Flag	2017	2037 Total	2037 New
United Arab Emirates		21,938	45,916	35,389
Saudi Arabia	100	7,898	20,371	16,630
Qatar		7,579	19,102	15,710
Iran	٠	2,787	6,042	4,694
Israel	٥	2,515	5,816	4,634



ECONOMIC DEVELOPMENT NO COUNTRY LEFT BEHIND

North America (Top 5 Countries driving the demand for new personnel)

Personnel Forecast 2037



Country	Flag	2017	2037 Total	2037 New			
United States		81,366	115,023	74,811			
Canada	٠	10,285	18,234	13,176			

Pilots

Air Traffic Controllers

Country	Flag	2017	2037 Total	2037 New
United States		13,868	20,445	11,522
Canada	+	1,434	2,249	1,326

Maintenance Tec	hnicians
-----------------	----------

Country	Flag	2017	2037 Total	2037 New
United States		100,512	139,876	90,053
Canada	+	12,552	21,172	14,958

Cabin	Crew
-------	------

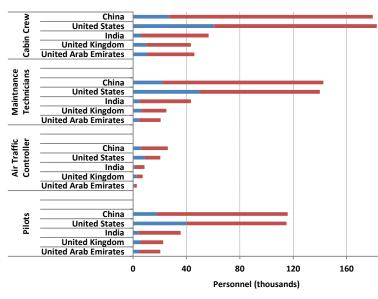
Country	Flag	2017	2037 Total	2037 New
United States		124,328	182,631	121,804
Canada	•	15,140	30,343	22,973

Current Personnel New Personnel



World (Top 5 Countries driving the demand for new personnel)

Personnel Forecast 2037



111005						
Country	Flag	2017	2037 Total	2037 New		
China	•>	41,979	115,876	98,006		
United States		81,366	115,023	74,811		
India	8	9,346	35,701	31,849		
United Kingdom		12,387	22,600	17,058		
United Arab Emirates		9,330	20,467	16,031		

Pilots

Maintenance Technicians

Country	Flag	2017	2037 Total	2037 New
China	*)	52,062	142,617	120,468
Jnited States		100,512	139,876	90,053
ndia	8	11,404	43,358	38,663
United Kingdom		14,198	24,977	18,664
United Arab Emirates		9,111	20,686	16,385

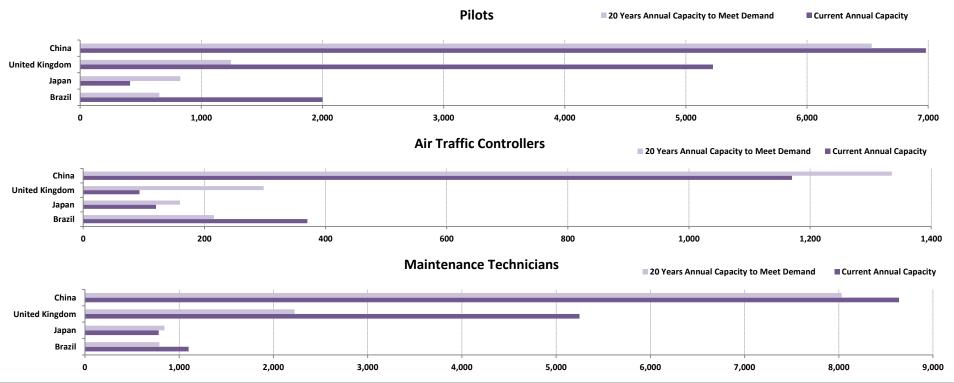
Air Traffic Controllers

Country	Flag	2017	2037 Total	2037 New
China	*)	9,804	26,021	20,022
United States		13,868	20,445	11,521
India	0	2,229	8,586	7,234
United Kingdom		4,392	7,292	4,470
United Arab Emirates		1,476	2,836	1,894

Country	Flag	2017	2037 Total	2037 New
China	*)	63,784	179,608	152,425
United States		124,328	182,631	121,804
India	8	14,488	56,670	50,695
United Kingdom		22,107	43,368	33,356
United Arab Emirates		21,938	45,916	35,389









NO COUNTRY LEFT BEHIND

Technology impact on Personnel Demand

- Ride sharing companies such as Uber plan to offer multimodal air transportation between suburbs, cities, and ultimately within cities in the future
- They will likely develop fleets of small, electric VTOL (Vertical Take-off and Landing)
- These fleet will require pilots and technicians to be maintained. The impact of this futuristic air transportation mode is not reflected in ICAO personnel forecast.





Conclusion

- Asia will lead the growth for new fleet and personnel
- Analysis shows that gap exists between available training capacity and demand in fast growing markets
- Need to invest in new training capacity and or utilize available surplus capacity in more mature markets
- Addressing the gap by appropriate policy interventions is therefore essential for States to secure the sustainable growth of air transport and maximize the social and economic benefits offered by air transport.
- States are invited to use the ICAO personnel forecast application in https://data.icao.int/trafficforecast for their planning needs. Please contact Wendy Fu wfu@icao.int for further information.







ICAO ECONOMIC DEVELOPMENT NO COUNTRY LEFT BEHIND

