2015 ICAO Air Services Negotiation Event Antalya Turkey 19-23 October

Connectivity, Regulatory Framework and Economic Development of Air Transport and Tourism



Stephen Van Beek Economic Affairs

19 October 2015

ICAN2015

50,000+ City pairs

 Who is ACI? Airports Council International is the worldwide representative of airports. We are now headquartered in Montreal, Canada with 590 airport members, operating fully 1,850 airports in 173 countries, representing 95% of the world's passenger traffic.



AIRPORTS COUNCIL INTERNATIONAL

- ACI consists of a World office—formerly in Geneva, now in Montreal—and five Regions: Africa; Asia-Pacific, which includes the Middle East; Europe; Latin America-Caribbean; and North America. *Our common location with ICAO and IATA provides important and frequent opportunities to cooperate and advance initiatives on behalf of the larger industry.*
- Initiatives such as APEX (Airport Excellence in Safety) and ASQ (Airport Service Quality) provide industry-leading services to airports worldwide

Traffic & Connectivity

2,200 Airports

160+ Countries

Passengers, Cargo & Movements



ACI ANNUAL WORLD AIRPORT TRAFFIC REPORT

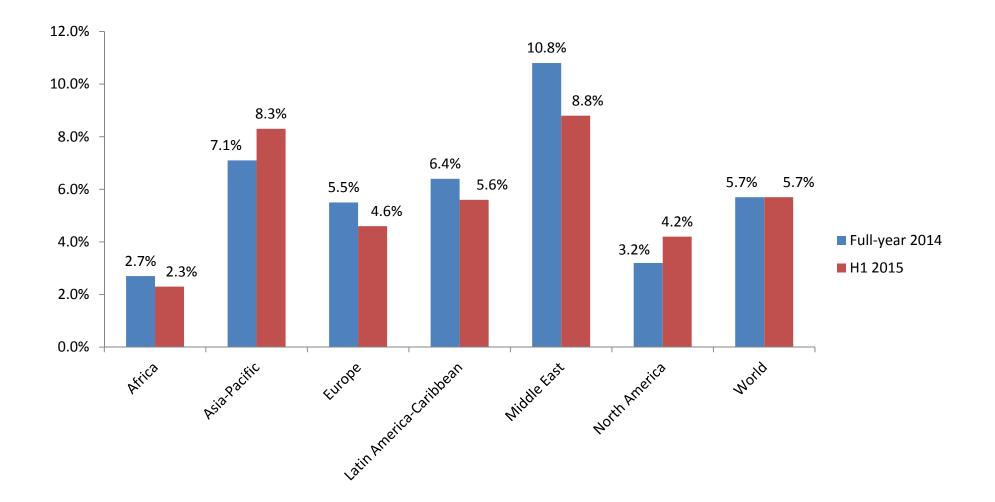
Over 2,200 airports More than 160 countries

A COMPREHENSIVE ANALYSIS OF TRENDS AND DATA IN AIRPORT TRAFFIC

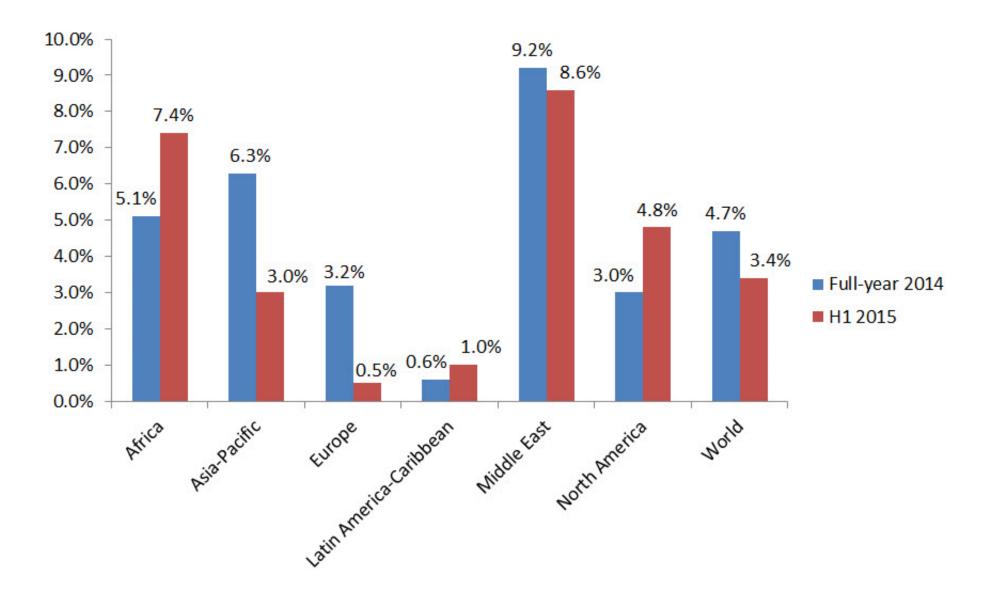
> THE AUTHORITATIVE SOURCE FOR GLOBAL AIRPORT TRAFFIC STATISTICS AND ANALYSIS ON PASSENGER, CARGO AND AIRCRAFT MOVEMENTS.

> > 2014

Passenger traffic by region (FY 2014 vs. H1 2015)



Cargo traffic by region (FY 2014 vs. H1 2015)



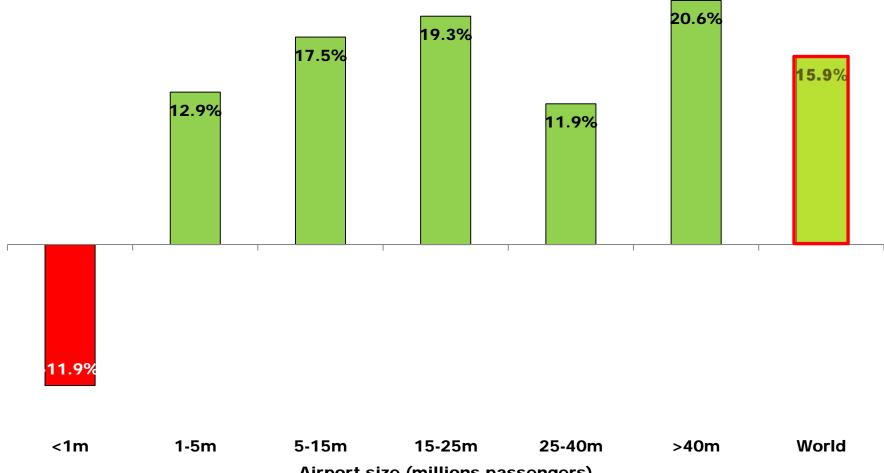


A COMPREHENSIVE VIEW OF THE INDUSTRY'S 2013/2014 FINANCIAL PERFORMANCE

ESTIMATED INDUSTRY REVENUES (MILLIONS US\$)

	Total revenue	2013/2012 % change	Aeronautical revenue*	2013/2012 % change	Non-aeronautical revenue**	2013/2012 % change
Africa	2,900	3.9%	2,100	11.3%	800	-6.8%
Asia-Pacific	37,000	11.8%	18,800	12.9%	18,200	10.7%
Europe	49,800	2.3%	30,100	6.1%	19,700	-3.2%
Latin America- Caribbean	7,000	6.8%	4,400	5.5%	2,600	9.3%
Middle East	8,700	11.6%	4,400	5.7%	4,300	18.4%
North America	25,500	4.4%	13,900	0.6%	11,600	9.6%
World	130,900	5.4%	73,700	5.9%	57,200	4.9%

NET PROFIT MARGINS (2013)



Airport size (millions passengers)

Three thoughts related to connectivity, regulation and economic development:

- 1. We should continue to build on successful efforts where we clearly share common purpose (security, facilitation, A-CDM)
- 2. We should tackle the issues that challenge us collectively (GHGs/climate, competition, remote airports)
- 3. We should find new ways of addressing old division (liberalization/Open Skies, airport regulation)



Join Us!



Leading, representing and serving the global airport community www.aci.aero