

# **GHG Trends in Aviation to 2050**

#### **Gregg G. Fleming, U.S.DOT/Volpe Center**

#### **Urs Ziegler, Federal Office of Civil Aviation, Switzerland**





## Background

- Each three-year work cycle the Committee on Aviation Environmental Protection's Modelling and Databases Group (ICAO/CAEP/MDG) develops environmental trends in aviation to include:
  - Noise;
  - Local Air Quality (LAQ); and
  - Greenhouse Gas Emissions (GHG)
- CAEP/MDG aims to use the latest input data and related assumptions on a global scale
- Work driven by ICAO Assembly Resolution A37-18, "assess the present and future impact and trends of aircraft noise and aircraft engine emissions"

ENV2015



## **Presentation Overview**

## GHG Trends (38th Assembly, in 2013)

- Assumptions
- Models and databases
- Scenarios
- Results (fuel burn, demand uncertainty, CO<sub>2</sub> and alternative fuels)

## Summary





### **GHG Trends - Assumptions**

- Results are based on the latest CAEP central demand forecast
  - Consensus view of CAEP experts, meeting unique requirement of CAEP analyses (i.e., trends, stringency, etc.)
  - Separate forecast for PAX, cargo and business aviation
  - Base year of 2010, using the MDG common operations database (COD)
  - Forecasted years included 2020, 2030 with an extension to 2040; results extrapolated to 2050
- Data presented for 2005 and 2006 were reproduced from prior trends assessments





## **GHG Trends – Models and Database**

- Three models contributed results to the GHG trends assessment:
  - FAA's Aviation Environmental Design Tool (AEDT)
  - EUROCONTROL's Advanced Emissions Model (AEM)
  - Manchester Metropolitan University's Future Civil Aviation Scenario Software Tool (FAST)
- Key databases included:
  - Airports database
  - Campbell-Hill and Growth and Replacement Fleet database

ENV2015

Common operations database (COD)

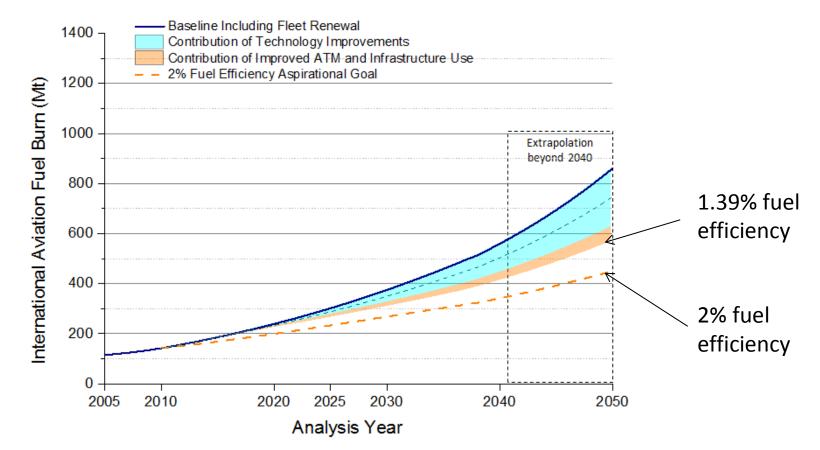




#### **GHG Trends – Scenarios**

Scenario	Name	Technology Improvement	Operational Improvement
1	Baseline Including Fleet Renewal	None	None
2	Low Aircraft Technology and Moderate	0.96%/annum, 2010-2015	CAEP/8 IE
	Operational Improvement	0.57%/annum, 2015-2050	(Independent Experts)
			Lower Bound
3	Moderate Aircraft Technology and Operational	0.96%/annum, 2010-2050	CAEP/8 IE Lower Bound
	Improvement		
4	Advanced Aircraft Technology and Operational	1.16%/annum, 2010-2050	CAEP/8 IE Upper
	Improvement		Bound
5	Optimistic Aircraft Technology and Advanced	1.50%/annum, 2010-2050	CAEP/8 IE Upper
	Operational Improvement		Bound
6	Low Aircraft Technology and CAEP/9	0.96%/annum, 2010-2015	CAEP/9 IE
	Independent Expert (IE) Operational	0.57%/annum, 2015-2050	
	Improvement		
7	Moderate Aircraft Technology and CAEP/9 IE	0.96%/annum, 2010-2050	CAEP/9 IE
	Operational Improvement		
8	Advanced Aircraft Technology and CAEP/9 IE	1.16%/annum, 2010-2050	CAEP/9 IE
	Operational Improvement		
9	Optimistic Aircraft Technology and CAEP/9 IE	1.50%/annum, 2010-2050	CAEP/9 IE
	Operational Improvement		
ICAO Global Aviation Partnersnips on Emissions Reductions (E-GAP) Seminar ICAO Headquarters, Montréal, 16 to 17 September 2015			ENV2015

#### Fuel Burn Trends from International Aviation, 2005 to 2050



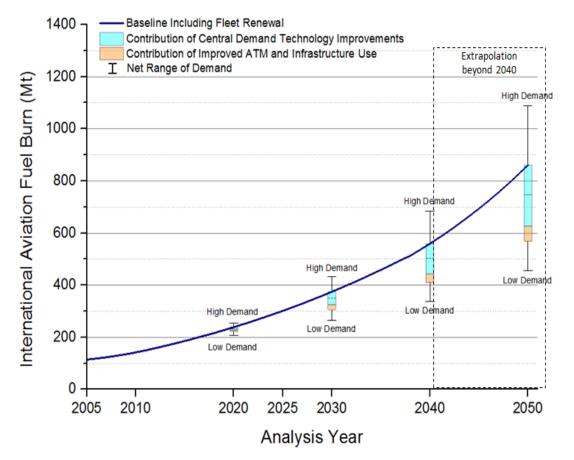
**ENV2015** 

\*Dashed line in technology contribution sliver represents the "Low Aircraft Technology Scenario." Note: Results were modelled for 2005, 2006, 2010, 2020, 2025, 2030, and 2040 then extrapolated to 2050.

Range of Uncertainties Associated with Demand Forecast, 2005 to 2050

UNITING AVIATION E-GAP

**ICAO** 



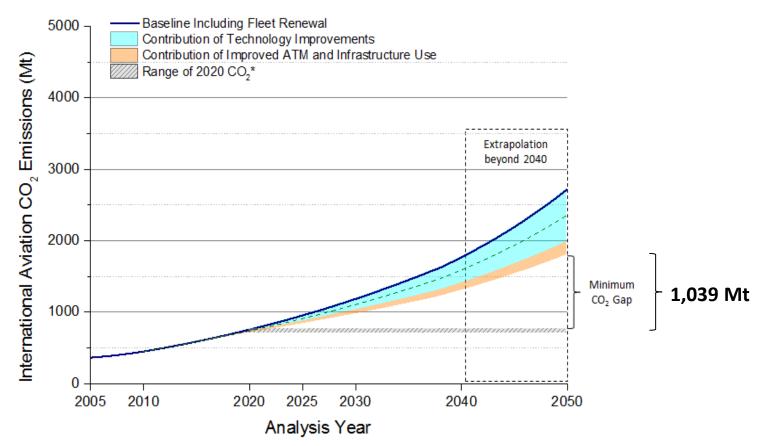
Note: Fuel burn was only modelled for the central demand forecast. The effects of the high and low demand sensitivities shown are based on the ratio of forecasted revenue passenger kilometres for high/low demand relative to central demand.

ICAO Global Aviation Partnerships on Emissions Reductions (E-GAP) Seminar ICAO Headquarters, Montréal, 16 to 17 September 2015

#### **ENV2015**

CO<sub>2</sub> Emissions Trends from International Aviation, 2005 to 2050

E-GAP -



**ENV2015** 

\*Actual carbon neutral line is within this range

UNITING AVIATION

**ICAO** 

Dashed line in technology contribution sliver represents the "Low Aircraft Technology Scenario." Note: Results were modelled for 2005, 2006, 2010, 2020, 2025, 2030, and 2040 then extrapolated to 2050.



#### **Consideration of Alternative Fuels**

- CAEP Member State and Observer Organization provided targets for alternative fuel production in 2020 and 2050
- Alternative fuels considered in terms of net life cycle CO<sub>2</sub> – both combustion (X3.16) and production (X0.51)
- Approach based on best available scientific literature, but not fully vetted and endorsed by ICAO
- Approach does not represent a change of practice/paradigm
- Work needed to further develop methodologies to take account of aviation net life cycle CO<sub>2</sub> emissions

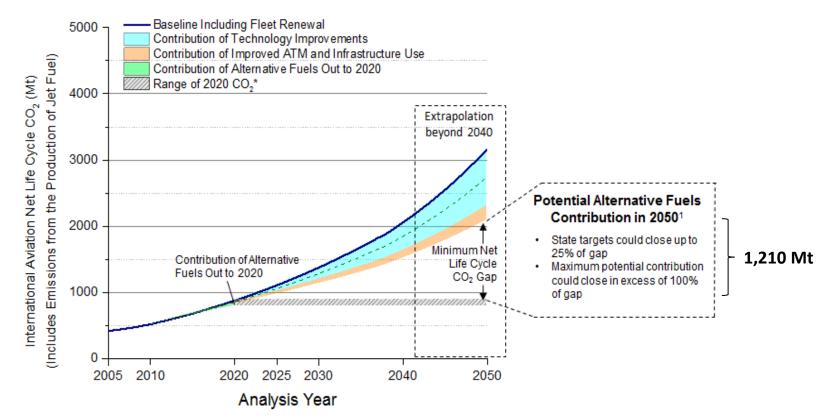
ENV2015

#### Net Life Cycle CO<sub>2</sub> Emissions Trends from International Aviation, 2005 to 2050

E-GAP -

UNITING AVIATION

**ICAO** 



**ENV2015** 

\*Actual carbon neutral line is within this range Dashed line in technology contribution sliver represents the "Low Aircraft Technology Scenario." <sup>1</sup>If all alternative fuels in 2050 were zero net carbon Note: Results were modelled for 2005, 2006, 2010, 2020, 2025, 2030, and 2040 then extrapolated to 2050.



#### Summary

- The uncertainty associated with future aviation demand is notably larger than the range of contributions from technology and operational improvements.
- International aviation fuel efficiency is expected to improve to 2050; but measures in addition to those considered in this analysis will be required to achieve the 2 percent annual fuel efficiency aspirational goal.
- Considering only aircraft technology and operational improvements, additional measures will be needed to achieve carbon neutral growth relative to 2020.
- Sustainable alternative fuels have the potential to make a significant contribution; insufficient data are available to confidently predict their availability over the long term.
- Although the data/assumptions herein date to 2013, there's no indication it would look significantly different with 2015 information.





# ICAO Partners multiplying environmentally sustainable aviation action





International Coordinating Council of Aerospace Industries Associations











Schweizerische Eidgenossenschaft Confédération suisse Confederazione Svizzera Confederaziun svizra

