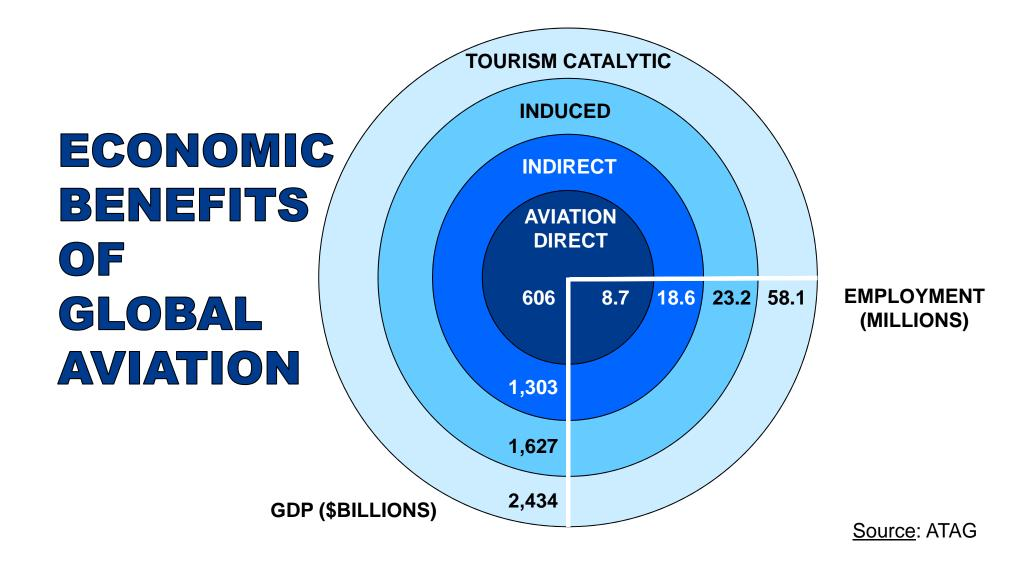




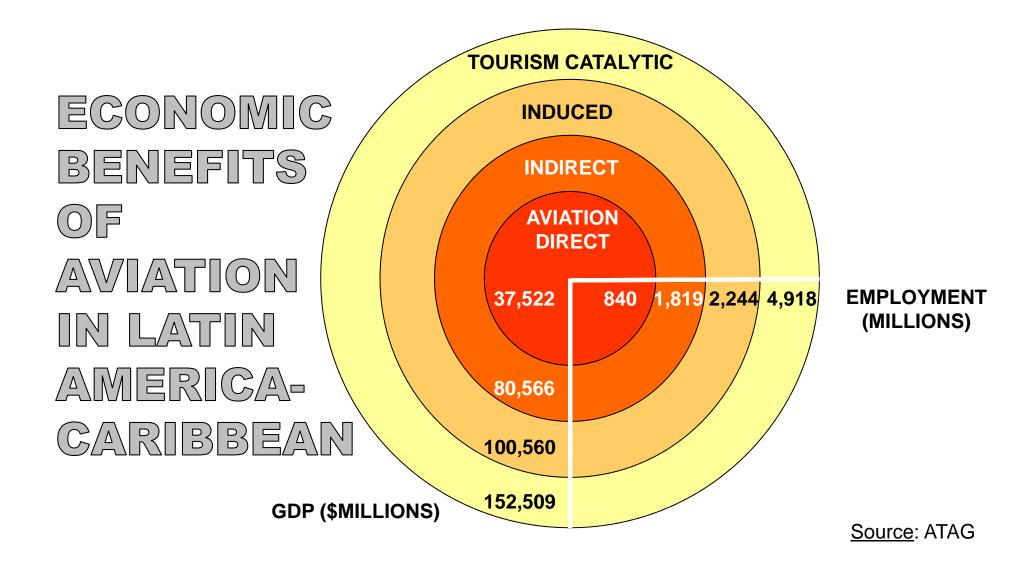


Leading, representing and serving the global airport community www.aci.aero



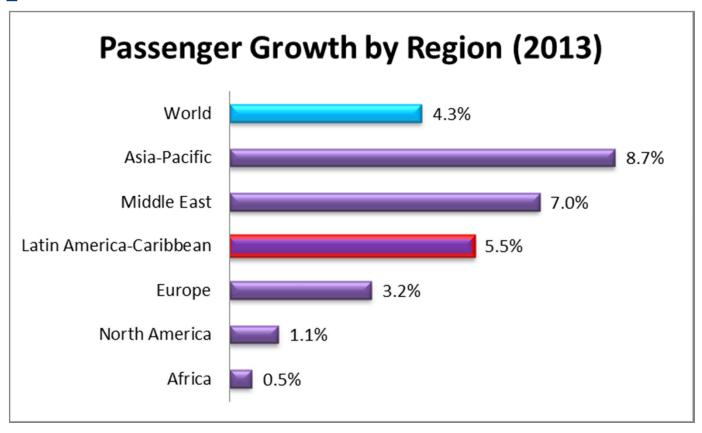
### TOTAL WORLDWIDE PASSENGERS (2003–2013)





#### PASSENGER GROWTH

#### BY REGION (2013)



## TOTAL FORECASTED PASSENGER GROWTH BY REGION

	*****************************	2012	2013	2014	2015	2016	2021	2031	2011-2016	2011-2031
	Africa	4.8%	6.2%	6.2%	5.7%	5.5%	5.1%	4.7%	5.7%	5.0%
******	Asia/Pacific	7.0%	7.7%	7.6%	7.3%	7.1%	6.1%	5.4%	7.3%	6.0%
-	Europe	2.0%	3.6%	4.2%	3.7%	3.4%	3.1%	2.5%	3.4%	2.9%
	Lat America/Caribbean	5.3%	6.8%	6.4%	6.0%	5.5%	5.2%	4.8%	6.0%	5.2%
	Middle East	7.0%	7.3%	6.3%	5.7%	5.3%	5.0%	4.6%	6.3%	5.1%
7	North America	2.6%	2.8%	2.9%	2.5%	2.3%	2.0%	1.8%	2.6%	2.0%
	World	4.1%	5.1%	5.2%	4.8%	4.6%	4.1%	3.8%	4.8%	4.1%



# CONGESTION THREATENS FUTURE GROWTH OPPORTUNITIES



