



# ICAO

# **Regional Air Transport Conference**

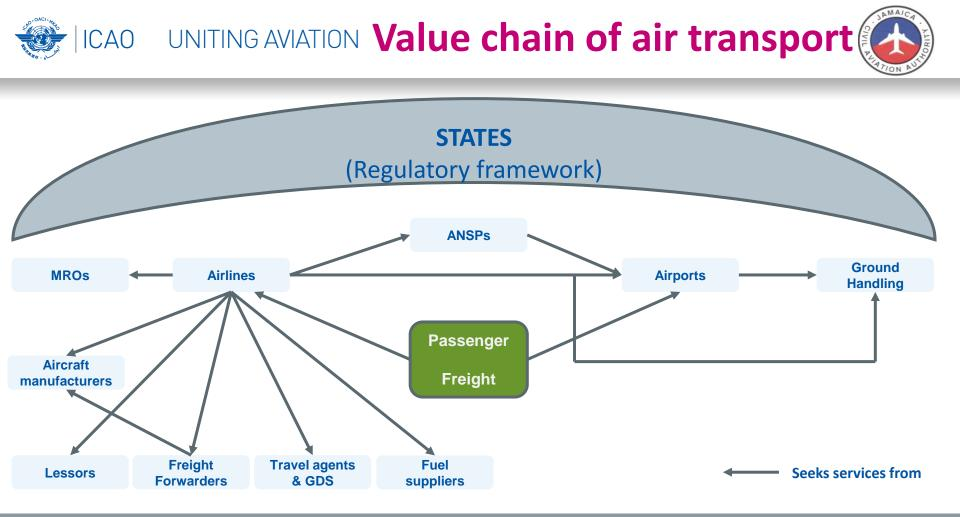
# Setting the Scene

Narjess Abdennebi

Chief Economic Policy and Analysis Section, ICAO nabdennebi@icao.int



Montego Bay, Jamaica, 7-9 October 2014







- UN specialized agency, created in 1944 upon the signing of the Convention on International Civil Aviation (Chicago Convention); 191 Member States
- Develops international SARPs and policies/guidance
- Ongoing mission: support and enable a global air transport network that meets or surpasses the social and economic development and broader connectivity needs of global businesses and passengers



## ICAO UNITING AVIATION The Chicago Convention



Doc 7300/9



#### **Convention on** International Civil Aviation

Convention relative à l'aviation civile internationale

Convenio sobre Aviación Civil Internacional

Конвенция о международной гражданской авиации

> This document supersedes Doc 7300/8. Le présent document annuie et remplace le Doc 7300/8. Este documento remplaza el Doc 7300/8. Настоящий документ заменяет Doc 7300/8.

Ninth Edition – Neuvième édition – Novena edición – Издание девятое — 2006

International Civil Aviation Organization Organisation de l'aviation civile internationale Organización de Aviación Civil Internacional Международная организация гражданской авиации Preamble THEREFORE, the undersigned governments having agreed on certain principles and arrangements in order that international civil aviation may be developed in a safe and orderly manner and that international <u>air transport</u> <u>services may be established on the basis</u> <u>of equality of opportunity and operated</u> soundly and economically;

**Cooperating on Global Aviation Progress:** Celebrating 70 Years of the Chicago Convention



UNITING AVIATION L'AVIATION UNIE UNIENDO A LA AMACIÓN ОБЪЕДИНЕНИЕ АВИАЦИИ 团结航空 لتوحد الطير ان

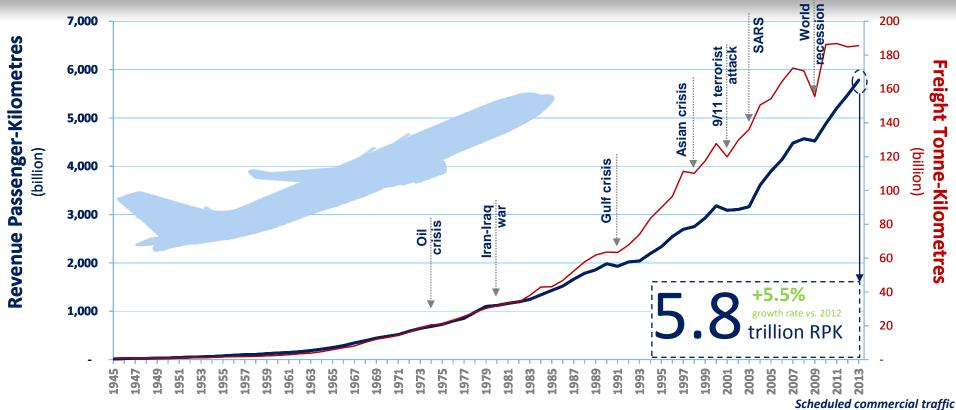




- Safety
- Air Navigation Capacity and Efficiency
- Security & Facilitation
- Economic Development of Air Transport
  - Foster the **development** of a **sound** and **economically-viable** civil aviation system
  - State-recognized need for ICAO's leadership in harmonizing the air transport framework focused on economic policies and supporting activities
- Environmental Protection



## ICAO UNITING AVIATION Air Transport Development



**Source:** ICAO Annual Reports of the Council (preliminary figures)

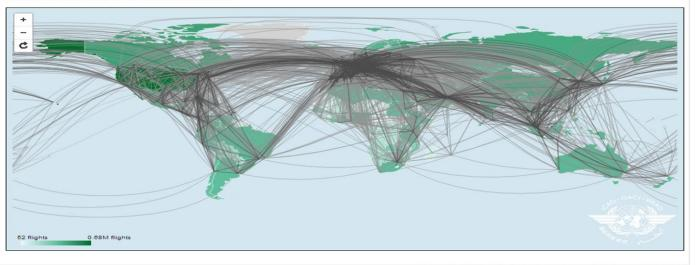
Total (international and domestic) services



# **Traffic Networks Development** 2003 *vs.* 2013

Ranking			2003
affic Filter Opt	ions Colours		
ear	Minimum number of flights	From	То
2013 •	0 100 1000 1500	Country Please select a country •	Country 🔻
World traffic		City 🔹	City 🔻
world dame		Reset	

Choose on a country to see cities on the map.



<sup>(</sup>International scheduled departures. Source: ISDB Form C, RCA, OAG)

Number of routes increased by 30% in the last decade showing the dramatic growth of new regional hubs and the challenges for infrastructure needs



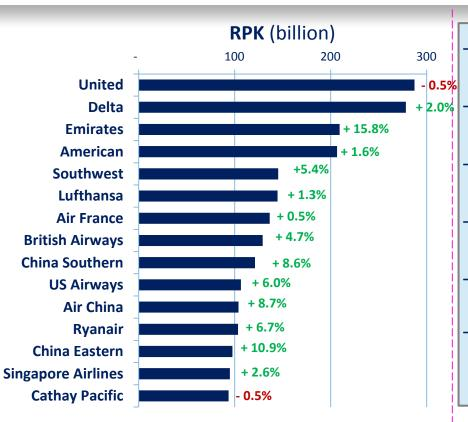
ICAO UNITING AVIATION The Size of the Industry in 2013

3.1 billion passengers 49 million tonnes of freight 1 000 scheduled airlines +> 26 000 aircraft in service More than 4 000 airports +170 air navigation providers



## UNITING AVIATION World Top 15 Airlines in 2013





- 5 carriers from North America
- 5 carriers from Asia/Pacific
- 4 carriers from Europe
- **1** carrier from Middle East
- 2 low-cost carriers: Southwest and Ryanair
- Highest growth → Emirates
   with +15.8 % RPK growth in 2013 vs 2012

Note: scheduled services



## UNITING AVIATION World Top 15 Airports in 2013





- **10** airports in **North America** *(including the Top 5)*
- **4** airports in **Europe** (3 of them recorded negative growth)

### - **1** airport in **Asia/Pacific:** *Beijing (PEK)*

Source: ACI





200

YoY

(2013 vs. 2012)

+ 5.0% + 1.0% + 3.8% - 1.8% - 7.8% + 3.2% - 7.2%

+ 4.6% + 6.2%+ 4.2% - 5.9% + 10.1%

+ 10.3% - 1.2% - 4.9%

								-			-		-		
	AIRLINES		F	RPK (	(billio	on)		<b>YoY</b> (2013 vs. 2012)	4	AIRPORTS	De	epart	: <b>ures</b> (t	thousa	nd)
	-	· 10	20	30	40	50	60	, ,			-	50	100	150	2
	TAM Airlines	59.3						<b>+</b> + 0.9%		Mexico City (MEX)	198.3				
	GOL	34.7						🔶 + 7.6%		Bogota (BOG)	161.3				
LC	Cs Copa	21.0						<b>+</b> 16.3%		São Paulo (GRU)	142.1				
	Aeromexico	20.6						<b>1</b> + 10.9%		São Paulo (CGH)	104.8				
	Avianca	19.3						<b>+</b> 21.4%		Brasilia (BSB)	89.8				
	LAN Chile	17.3						4 - 9.0%		Lima (LIM)	76.6				
	Volaris	13.9						<b>+</b> 18.6%		Rio De Janeiro (GIG)	71.6				
Aero	lineas Argentinas	12.9						<b>+</b> 16.7%		Santiago (SCL)	70.4				
	LAN Peru	12.2						<b>+</b> 4.3%		Cancun (CUN)	67.9				
	AZUL	11.3						<b>+</b> 33.0%		Guadalajara (GDL)	66.2				
	Interjet	8.5						<b>+</b> 23.5%	F	Rio De Janeiro (SDU)	63.7				
	Oceanair	6.3						<b>+</b> 34.4%		Campinas (VCP)	63.6				
Aer	omexico Connect	6.0						<b>+</b> 37.5%		Panama City (PTY)	63.1				
	TACA Airlines	5.6						<b>+</b> 14.1%		Buenos Aires (AEP)	57.1				
С	aribbean Airlines	4.6						<b>+</b> + 3.8%		San Juan (SIG)	54.9				
-	The Top 15 airline	es accoun	ts for	84% of	f the tr	raffic o	of the	Region	-	Each airport of <b>the</b>	-		an increa	<b>se</b> in 201	3
-	1 <sup>st</sup> and 2 <sup>nd</sup> airlines	are <b>Braz</b>	ilian -	4 Me	xican a	airline	<b>s</b> in th	ne Top 15	-	6 Brazilian airports	in the To	p 15			
-	5 LCCs in the Top	15							-	2 airports serving S	ão Paulo	(GRU a	and CGH)	ranked in	n the T
Note	: total (int. and dom.) s	chedule <u>d s</u> e	ervice <u>s</u>				_				Note: tota	l (int. <u>an</u>	d dom.) sch	neduled and	l non-sc

UNITING AVIATION

<u>Note: total (</u>int. and dom.) scheduled services Source: ICAO Form A and ICAO estimates

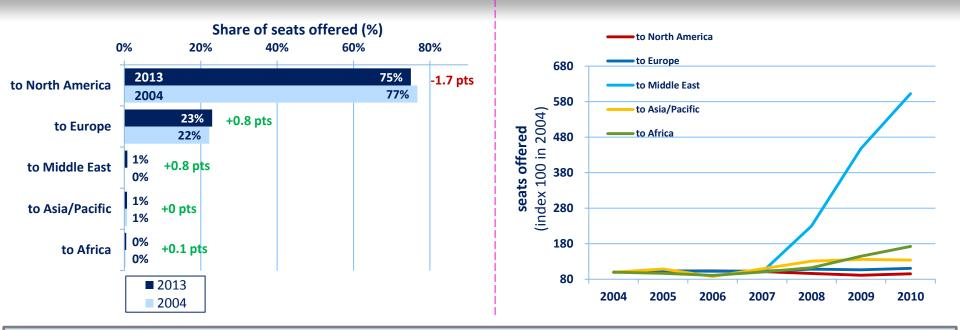
**ICAO** 

Note: total (int. and dom.) scheduled and non-scheduled services Source: ACI

CGH) ranked in the Top 5

# Inter-region capacity offered from Latin America/Caribbean





#### FROM LATIN AMERICA/CARIBBEAN:

- <u> $1^{st}$  destination</u>: to North America (-1.7 pts)  $\rightarrow$  <u>75% of seats offered</u>
- Fastest growth destination: to Middle East → few seats offered
- Distribution of seats offered among regions is very <u>unbalanced</u>

UNITING AVIATION

**ICAO** 

<u>Note:</u> direct and non-direct flight excluding restrictions - <u>Source</u>: OAG



# Movement of passengers, mail and cargo involving the **minimum of transit points**

- which makes trip as **short** as possible
- with optimal user satisfaction
- at the **minimum** price possible

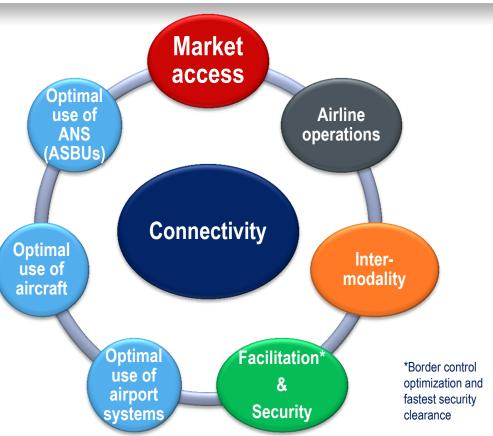
## UNITING AVIATION Connectivity components

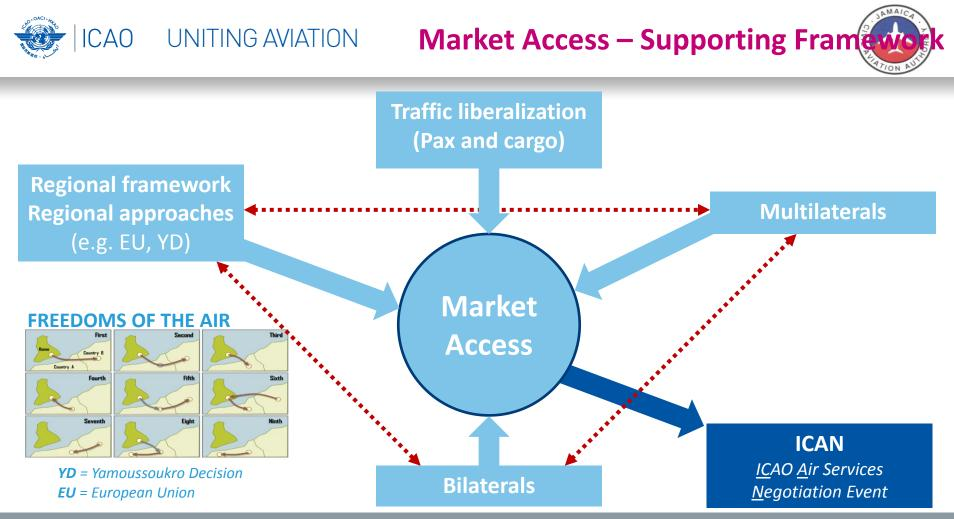
## Connectivity needs a strong supporting framework

#### This includes

**ICAO** 

- Market access (e.g. liberalization)
- Facilitation (border control optimization)
- Security (fastest clearance)
- Optimal use of:
  - air navigations services (incl. ASBUs)
  - Aircraft
  - Airport systems
- Intermodality
- Airline operations











### UNITING AVIATION ICAN Benefits



Venue/Year	2008 Dubai, UAE	2009 Istanbul, Turkey	2010 Montego Bay, Jamaica	2011 Mumbai, India	2012 Jeddah, Saudi Arabia	2013 Durban, South Africa	2014* Bali, Indonesia
Number of participating States	27	52	38	64	62	73	63
Number of bilateral meetings held	100	200	200	370	350	486	
Number of agreements (including Open Sky Agreements) and arrangements (MoUs, Agreed Minutes, etc.) signed	20	60	60	120	130	458	

#### Improve efficiency of negotiations

- A place to meet for multiple ASA talks
- A forum to get info, discuss issues
- A platform for bilateral, multilateral talks
- Save time and money for States

## ICAN 2015: Turkey

### ICAN 2016: Latin America

\*Pre-registered States as of Sep 2014





ATConf/6 recommended action	Actions taken by ICAO	Target timelines
Develop a compendium of competition policies and practices of States and regional bodies	<ul> <li>-Preliminary version prepared in 2013</li> <li>-ATRP/12 reviewed, endorsed and set up a Working Group (WG2) to assist further work on this task</li> <li>-Updates of the compendium on going</li> </ul>	-1Q 2014 done -3Q 2014 to 2Q 2015 -On going



## ICAO UNITING AVIATION International agreement on air carrier ownership and control

ATConf/6 recommended action	Action	Target timelines
Develop an international agreement to liberalize air carrier ownership and	- Task to be undertaken by ATRP/12 Working Group 1 (WG1)	- 3Q 2014 to 1 <sup>st</sup> Q 2015
control (O&C) (Priority A)	<ul> <li>To be considered by ATRP/13 in April 2015</li> <li>ATRP will present proposal to governing bodies in late 2015 or early 2016</li> </ul>	- 2 <sup>nd</sup> Q 2015 - 4 <sup>th</sup> Q 2015 or 1 <sup>st</sup> Q 2016





Before the travel	During the travel	After the travel		
<ul> <li>Balance passenger rights/industry competitiveness</li> <li>Pre-travel information, including price transparency</li> </ul>	<ul> <li>Assistance/compensation, as provided by regulations or contract</li> <li>Coordination between stakeholders to address "massive disruptions"</li> </ul>	Efficient complaint handling procedures		

Proposed complementing guidance: (i) enhanced definition of "massive disruptions"; (ii) Contingency mechanisms ; (iii) scheduled and non-scheduled traffic.

<u>Next step</u>: Submit these core principles for review by the FAL Panel for consideration to be included in Annex 9 - Facilitation





- <u>Convention on International Civil Aviation (Doc 7300)</u>
- <u>Convention for the Unification of Certain Rules for International Carriage by Air</u> of 28 May 1999 (Doc 9740)
- Working Papers for the Sixth Air Transport Conference (ATConf/6)
- 38th session of the ICAO Assembly (<u>A38</u> website) Working Papers of the Economic Commission (EC) (Notably WP/56)
- <u>Assembly Resolutions in Force: A38-14</u>: Consolidated statement of continuing ICAO policies in the air transport field
- ICAO/UNWTO Joint Statement, 18 March 2013
- ICAO/World Customs Organization
  - Moving Air Cargo Globally
  - Joint Communiqué on Enhancing Air Cargo Security and Facilitation Collaborative Solutions to Future Challenges (Manama, Bahrain 17 April 2014)
  - Joint Communiqué on Enhancing Air Cargo Security and Facilitation Synergy through Cooperation (Singapore, 6 July 2012)
- <u>Multilateral Agreement on Open Skies for Members of the Commission Latin American Civil Aviation</u> (LACAC)



## Thank you

### nabdennebi@icao.int