

# MIDANPIRG/18 and RASG-MID/8 Virtual Meetings

(15 - 22 February 2020)







# MIDANPIRG/18, Agenda item 5.2.6:

# **Specific Air Navigation issues**



Presented by the secretariat

Copyright © ICAOMID

Slide 2





# Air Traffic Flow Management: MID ATFM CONOPS V1.0

It was recognized during the discussion of the MIDANPIRG/17, based on States survey, that the MID Region is still in the first steps related to the establishment of ATFM capabilities. And agreed on the Decision 17/22: related to the Multi-Nodal ATFM Solution for the MID Region:

That,

a) the Multi-Nodal Concept be implemented in the MID Region, as a first phase, which would be evolved to a centralized ATFM system in the future; and

b) the ATFM Task Force develop the ATFM Concept of Operations for MID Region, accordingly, including the minimum flight data that should be exchanged by ATFM Units.

Reference to the ATFM TF meetings and related workshops and in participation of the TF Core team, members, and comments received from MID States ; the TF drafted the CONOPS V0.3 which was reviewed by the ATM SG/6 meeting (9 – 12 Nov 2020), and agreed to present it to MIDANPIRG/18 for endorsement as MID ATFM CONOPS V1.0, as at Appendix A.



MID ATFM CONOPS V1.0





### Air Traffic Flow Management: MID ATFM CONOPS V1.0

Why	To establish a Regional framework for ATFM implementation in the MID Region
What	Agreement on the MID Region ATFM CONOPS V1.0
Who	MIDANPIRG/18
When	Feb 2021





### DRAFT MIDANPIRG CONCLUSION 18/XX: MID ATFM CONOPS

That, The MID ATFM CONOPS V1.0 at Appendix A, is endorsed.





### Air Traffic Flow Management: ATM Operational data exchange

In reference to the MIDANPIRG CART implementation "Plan of Actions" which was endorsed by MSG/7, in particular to the Key Activities related to Regional Network Operations Recovery:

Key activity	Action	Pillars	Priority	Champion	Indicators If applicable	Timelines Target	Status
Air Navigation Services Business Continuity & Recovery	Provide the necessary support and assistance to concerned States (AIM, ATM, CNS, MET and SAR) to ensure the continuity of service during COVID-19 crisis and recovery phases.	Implementation Support	High	AIM SG ATM SG MET SG CNS SG	Percentage of continued provision of ANS services within the MID region	Continuous	Survey circulated to States to monitor the BCPs and continuous availability of ANS services.
ATFM Operational Flexibility	Coordinate with States to alleviate non required ATFM restrictions during current, restart and recovery phases.	Communication and Implementation Support	High	ATFM TF ATM SG	Number of States that apply ATFM restrictions alleviations	September 2020	Airlines are providing operational issues to IATA AME to be addressed with the concerned state, if required via the ATFM TF
Aeronautical Information Management	Monitor the implementation of the standardized COVID-19 related NOTAM templates and related Aeronautical information publications and report to DGCA-MID and MIDANPIRG, as appropriate.	Monitoring and Reporting	High	AIM SG	Number of States implemented the NOTAM template	Continuous	On daily bases, monitor and updated summaries on ICAO MID webpage with the measures and publications by all MID States.
Regional Network         Coordinate with States to provide support to ensure measures are in place to handle the growth of traffic during the recovery           Recovery         Exchange information about intention to operate and Airspaces/Aerodromes operational status, between Air Operators and States/ANSPs up to normal situation.		Communication	High	ATFM TF ATM SG	Platform of sharing/exchange of the operational data	Continuous	IATA is providing ITO Data to ICAO MID on a Biweekly Basis. ICAO MID established a secure Platform for data sharing. States to nominate FPs to gain access.
Overflight Permissions	Monitor the regional implementation of the relief and facilitation of overflight permissions for non-scheduled flights in response to the SL: AN 8/0 & ME 6-20/144 (12 July 2020) and report to the DGCA-MID and MIDANPIRG, as appropriate.	Monitoring and Reporting	Medium	ACAO	Percentage of timely issuance of OVFC permissions	Continuous	VTCs were held with States to encourage States adopt standardized process to facilitate the OVFPs for non-scheduled flights and will report to DGCA-MID and MIDANPIRG
pyright © ICAON	pyright © ICAOMID Slide 6						





### Air Traffic Flow Management: ATM Operational data exchange

- ITO secure webpage was established under ICAO MID to share the Airspace users forecasted data with MID States and ANSPs, which provide increased visibility for ATS and related services planning.
- Furthermore and as an outcome of the ATFM TF/4 (20 22 September 2020) related to the exchange of ATM operational data based on ICAO ATM/CDM process, a customized version of the process were developed for the MID Region in coordination with the ATFM TF Chairperson, in order to exchange ATM Operational Data between MID States/ANSPs, related to Airspace / Routes and users demand.
- > The process Provide effective cross-border coordination mean between adjacent ANSPs.
- It also provides a collaborative platform for the coordination to manage traffic (in recovery phases), suitable for States/sub-regions/regions that have not yet implemented or established ATFM structure.
- > The draft procedure is at **Appendix B**.





## Air Traffic Flow Management: ATM Operational data exchange

Why	To establish a regional framework for ATM Operational Data exchange
What	Agreement on the MID ATM/CDM Data exchange process
Who	MIDANPIRG/18
When	Feb 2021





### DRAFT MIDANPIRG CONCLUSION 18/XX: ATM OPERATIONAL DATA EXCHANGE

### That,

in order to ensure better coordination between ANSPs and improve ATS planning:

- a) Airspace users are invited to share their forecasted demand through the provision of their Intention To Operate (ITO) data, on regular basis,
- b) States be urged to nominate Focal Points/Coordinators for ATM data exchange; in order to be granted access to the ITO data available on ICAO MID secure portal (group "RO-MIDITO"), and
- c) ICAO MID to organize periodic coordination meetings for ANSPs to exchange ATM operational data, starting Q1-2021.





### Air Traffic Flow Management: MID ATFM Action Plan

In reference to the Action plan pf the ATFM implementation in the MID Region, the TF member/stakeholders continues to perfume the assigned tasks to establishment of ATFM capabilities in the MID Region. Accordingly the ATFM implementation Action Plan is amended, as at **Appendix C**.







## ACTION BY THE MEETING

The meeting is invited to:

- a) endorse MIDANPIRG Draft Decision 18/xx: MID ATFM CONOPS;
- b) endorse MIDANPIRG Draft Decision 18/xx: ATM Operational Data Exchange; and
- c) encourage State and Stakeholders to actively participate in the operational data exchange meetings.







Copyright © ICAOMID

Slide 12



#### MIDANPIRG/18 & RASG-MID/8-PPT/28 Appendix A

#### INTERNATIONAL CIVIL AVIATION ORGANIZATION



#### **MID REGION**

#### AIR TRAFFIC FLOW MANAGEMENT

#### **CONCEPT OF OPERATIONS**

Version 1.0 Feb 2021

This document was developed by the MIDANPIRG Air Traffic Flow Management Task Force (ATFM TF) and reviewed by the ATM SG.

Approved by MIDANPIRG/XX and published by the ICAO MID Office, Cairo

### **Table of Contents**

1.	Overview	2
	Scope	
3.	Current Operations in the MID Region	4
4.	Concept – Regional ATFM	6
5.	Operational Scenario	23
6.	Expected Benefits of the Concept	26
	achment A: ATFM Background	
Att	achment B: Participation Analysis – Changi Case Study	B-1

#### 1. Overview

#### Concept Development and references

1.1 This MID Regional Air Traffic Flow Management (ATFM) Concept of Operations (CONOPS) was developed based on ICAO Doc 9971 and the Asia/Pacific Regional ATFM CONOPS

1.2 The Concept was tested in a series of Human-in-the-Loop (HITL) simulation exercises held at various ANSPs. It is based upon operationally proven *ATFM Measures* used to more efficiently manage delays incurred by all aircraft operating to a constrained resource, such as an airport or a sector of airspace, regardless of their point of departure and including flights controlled by ANSPs outside the control authority of ATC at the constrained resource.

#### Fundamental Concept of ATFM

1.3 Central to this CONOPS is the fundamental concept of balancing air traffic demand and capacity. While ANSPs and airport operators should strive to increase and optimize airspace and airport capacity to meet demand, traffic growth, surges in traffic and capacity constraining events cause imbalances. ATFM measures that may be utilized include *inter-alia* strategic landing slot allocation, miles/minutes in trail, level capping, re-routing and tactical airport slot allocation.

1.4 Implementation of effective ATFM improves predictability, reduces fuel burn / emissions and operating costs, reduces pilot and ATC workload, improves or maintains safety and equity.

#### ATFM and Collaborative Decision-Making

1.5 The Collaborative Decision Making (CDM) process, a key enabler of ATFM, allows all of its subscribing members, called CDM stakeholders, to participate in decisions that affect them after all relevant information has been made available to them. This applies to all types of decisions in the strategic, pre-tactical, and tactical phases.

1.6 **Figure 1** illustrates the integration of CDM into ATFM functions. The flow shows the independent evaluation of capacity and demand for the resource, the monitoring of the demand and capacity, the evaluation of ATFM measures, the involvement of stakeholders through CDM, and the execution and updating of the ATFM measures. Core functions of shared situational awareness and post-operations analysis are supported across all functions.

1.7 Using the available data, demand and capacity are monitored throughout the day by close communication and collaboration with other resource managers to identify any imbalances. Flow Managers have tools in order to evaluate various ATFM measures and organize CDM stakeholders participation and agreement before implementation. Once an ATFM measure is implemented, all stakeholders will stick to the planto optimize their operations while monitoring the effectiveness of the measure implemented.

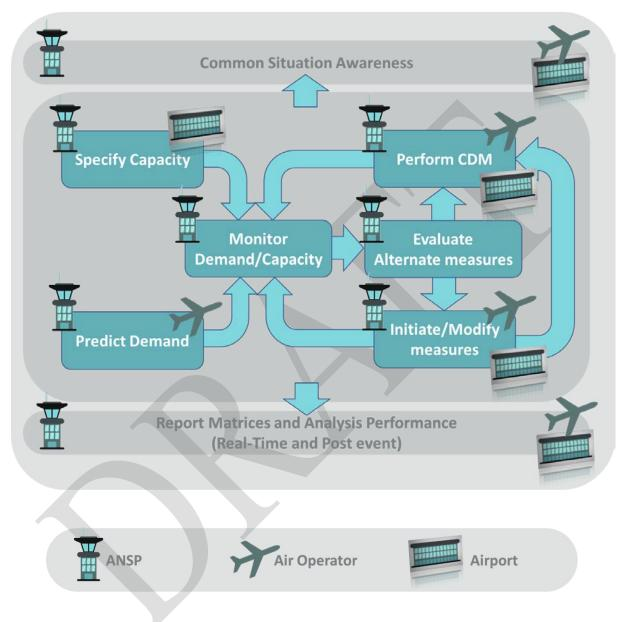


Figure 1: ATFM/CDM Functions

#### 2. Scope

2.1 This document presents the regional ATFM CONOPS, supporting demand and capacity balancing for airports and airspace within the MID Region. The Concept includes existing ATFM/CDM principles that complements the ATFM measures currently in practice, such as conventional Ground Delay Programs (GDPs) or airborne holdings.

2.2 (CDM) is a key component of the CONOPS and is covered throughout this document. The CONOPS may be applied to any airport or airspace within the MID Region or elsewhere, especially in those airports or airspace serving significant number of international flights.

#### Document Overview

2.3 The document first discusses current operations and providing the justification for the Regional ATFM Concept. The proposed concept is then provided, followed by an operational scenario illustrating the concept, and finally the expected benefits.

2.4 The Concept will affect each stakeholder differently. The specific roles of each stakeholder group are detailed; Flow Management Position (FMP), Aircraft Operators, Airport Operators, ATC Tower, ATC Approach and ATC Area Control Centre roles are explained in Section 4.

The document has the following Sections:

- Section 3 Current Operations, describes the current status of ATFM operations in MID region and the associated need for improvement.
- Section 4 Proposed Concept Regional ATFM, provides a detailed description of the concept, including assumptions, core capabilities, stakeholder responsibilities, and policy considerations. The section first describes the parts of the concept that must be consistent for any implementation of Regional ATFM. Implementation considerations, adaptable according to the needs of individual ANSPs are also described.
- Section 5 Operational Scenario, illustrates an example of the step-by-step procedures for handling a given capacity reducing event, following the Regional ATFM Concept.
- Section 6 Expected Benefits of Proposed Concept, presents a summary of the expected benefits resulting from the implementation of the proposed concept.

#### 3. Current Operations in the MID Region

3.1 ANSPs in the MID Region currently have limited ATFM/CDM procedures in place to manage the traffic flows within their Flight Information Regions (FIRs). There is also lack of regional agreement to manage traffic flows between ANSPs. Some MID States do have some tools and processes to monitor and predict resource utilization, but the predictions are not always accurate, automated, or cross-border shared.

3.2 Strategic balancing of capacity at airports in the MID Region is currently undertaken through the airport slot allocation process or the application of Minimum Departure Intervals (MDIs). During the pre-tactical and tactical ATFM phases<sup>1</sup>, balancing of arrival demand with the available capacity at airports is mostly reactive in nature. Planning ATFM measures ahead of time is difficult because the demand data are not generally accurately predicted and there is limited control of departures. As a result, most of the demand balancing is carried out by ANSPs within their own area of responsibility through tactical flow management in some FIRs with the support of arrival management systems (AMAN). This reactive management of demand often results in inefficient means of balancing flows, such as airborne holding and vectoring.

3.3 A challenge in terms of implementing an advanced ATFM system within the Region is the high percentage of international traffic. This characteristic poses a challenge to implementation due to the cross-border effect of ATFM measures such as Ground Delay Programs (GDPs) that assign flights with Calculated Take-Off Times (CTOTs) to comply with. Current, flights departing from airports outside of the ANSP's controlling authority operate as they originally intended, without absorbing all or even some of the delay. Accordingly, a new cross-FIR boundary concept is proposed to overcome

<sup>&</sup>lt;sup>1</sup> Strategic, Pre-Tactical and Tactical ATFM Phases are defined in ICAO Doc 9971 – *Manual on Collaborative Air Traffic Flow Management* 

this challenge and effectively apply ATFM measures to flights operating into constrained airports and airspace, while operating from airports or in the airspace of a different control authority.

3.4 There are, however, several ANSPs in the MID Region controlling significant domestic traffic, such as Egypt, Iran, Iraq and Saudi Arabia, where GDPs might be effective with only domestic traffic operating in accordance with assigned slots.

Successful Implementation Example 1: Bay of Bengal Cooperative Air Traffic Flow Management System (BOBCAT)

3.5 International collaboration for demand and capacity balancing has been demonstrated by initiatives such as the Bay of Bengal Cooperative Air Traffic Flow Management System (BOBCAT).

3.6 BOBCAT is a secure web-based computer system used to manage westbound aircraft operating through Afghanistan airspace from South and Southeast Asia to Europe during the busy nighttime period.

3.7 As a result of the lack of Communication Navigation Surveillance (CNS) facilities and military operations aircraft flying through this airspace are subject to restrictive separation requirements. In 2006 ICAO, upon request of IATA, formed a task force to implement a solution to the restrictions placed on aircraft flying through Afghanistan Airspace. AEROTHAI consequently developed a web-based solution which was implemented in July 2007.

3.8 BOBCAT assigns take-off times (departure slots) and levels for flights crossing the Kabul FIR based on Aircraft Operator requests. The request period is specified and the slot allocation occurs based on the existing requests. Aircraft Operators can request adjustments to the slot allocated based on their operational need and availability.

3.9 Some of the benefits realized since implementation of BOBCAT are:

- Regularity of departures
- Orderly Afghanistan entry
- Optimal FL achieved (80 90% in Afghanistan)
- Reroutes and technical stops eliminated
- Reduction of Air Traffic Control Officer and flight crew workloads
- Environmental Outcomes (Annual, based on IATA estimates in 2007):
  - Estimated Airline Cost Savings: US\$86 million
  - Estimated Fuel Savings: 85,000 metric tons
  - Estimated Emissions Savings: 356,000 metric tons

#### Successful Implementation Example 2: ATFM in Australia

3.10 Air services Australia has an automated ATFM system where projected demand and capacity are balanced through the implementation of ATFM measures, predominantly GDPs, and the assignment of ATFM slot times to aircraft. Aircraft Operators are advised of flight-specific off-block times at the domestic departure airports. These off-block times are calculated to deliver aircraft to the destination airport at the allocated arrival slot time. The ATFM system is used for pre-tactical and tactical planning and managing the arrival flows associated with the major Australian airports of Sydney, Melbourne, Brisbane, and Perth. The system offers effective pre-tactical and tactical decision support for managing demand-capacity imbalances and reducing air traffic saturation. CDM is supported through flight schedule updates, shared situational awareness, and schedule management

#### MID Region ATFM Concept of Operations

(e.g., substitutions and cancellations).

#### Successful Implementation Example 3: ATFM in Japan

3.11 In 2005 the Japanese Civil Aviation Bureau (JCAB) established the Air Traffic Management Centre (ATMC) by recomposing the existing ATFM Centre to act as the leading and central function in order to drive forward Japanese Air Traffic Management (ATM). Through this office they are developing and implementing typical ATFM measures such as GDPs with slot swapping capability, re-routing, miles/minutes in trail, and Specifying Calculated Fix Departure Time for Arrival Spacing Program (SCAS). The ATMC has implemented CDM practices through twice-yearly stakeholder meetings and making available dynamic capacity changes every hour using web-based information sharing.

#### 4. Concept – Regional ATFM

4.1 The regional concept was developed specifically for ANSPs in the MID Region based on APAC experience and could also be implemented in other regions. The MID Region is comprised of independent ANSPs, each managing traffic in their respective FIR with no overarching authority for the entire Region such as EUROCONTROL in Europe. The ATFM Concept for the MID Region is based on a model of distributed authority throughout the Region. Each individual ANSP will be responsible for issuing ATFM Measures to balance demand with capacity for airports and airspace within their FIR. Aircraft Operators will adhere to the ATFM policies, rules, and guidelines as defined and shared by the ANSP. Other stakeholders support each ANSP's ATFM measures as further described in this CONOPS.

4.2 The Concept is described from the perspective of a single ANSP managing the flow of traffic to to a constrained resource. These individual ATFM systems will communicate to ATFM systems in other ANSPs and continuously update them, providing the authorized stakeholders with a consistent and up to date network-wide information.

#### Concept Overview

4.3 ICAO Doc 9971 – Manual on Collaborative Air Traffic Flow Management is the foundation of the Regional ATFM concept. While this document provides guidance for harmonizing ATFM concepts across the world, different States and Regions still have the flexibility to devise policies and procedures to best suit their individual circumstances, at the same time keeping a balance between this and a network-wide seamless flow of traffic. The concept for Regional ATFM considers the unique characteristics of the MID Region, such as high international traffic volume from a wide variety of aircraft operators, and the large number of small FIRs.

4.4 Within the MID Region there is a need to balance demand against capacity at airports with a high concentration of international traffic during the pre-tactical and tactical phases. In the majority of ANSPs that have advanced ATFM capabilities implemented, GDPs are used to effectively match the demand with the airport capacity by redistributing the demand by issuing departure times to flights operating within the control authority of the ANSP, in some cases responding to adjacent FIR requirements. This trades airborne holding for ground delay, which is the fundamental benefit of a GDP. The Regional ATFM concept adopts the GDP as the foundation of operations, but with several key differences.

4.5 One of the parameters for a GDP is the scope of non-exempt and exempt flights. Exempt flights are considered in the demand but are not expected to respond to an ATFM control time. Reasons for exempting flights include flights departing outside of a certain distance or international flights. The longer flights are typically exempted when a GDP is implemented due to a capacity reducing event that has potential to be cancelled early; if many flights are airborne at the time the ATFM measure is cancelled, they will have absorbed delay that cannot be recovered. International flights are normally exempted from GDPs because ANSPs do not have the authority to delay flights departing from airports outside of their control, and due to the fact that international flights generally travel longer distances. However, the Regional ATFM concept, which aims to address cross-border ATFM, includes short- and long-haul international flights to achieve optimized demand/capacity balancing at constrained resources.

4.6 When a GDP is implemented, exempt flights are assigned to slots first, followed by non-exempt flights—meaning exempt flights will receive minimal delay. Even though exempt flights are issued a slot, they are not required to absorb any delay assigned by the GDP. As a result, it is important to have sufficient "participation" (i.e. a high volume of non-exempt flights) in order to implement a fair and effective GDP.

4.7 In the region, there are operational models where ANSPs do not allocate slot times for exempted flights and have given the flexibility to aircraft operators to depart at the strategically approved departure times.

4.8 ANSPs set the rules by which flights are exempted based on agreements with airlines, ANSPs, or airports. One of the main challenges is achieving agreements with enough stakeholders to issue effective GDPs. ATFM/CDM models in other parts of the world only include domestic traffic in ATFM measures (GDP and ground stop [GS]). In the majority of the MID States, where majority of traffic is international, this model cannot be applied.

4.9 Data analysis studies were conducted for Singapore's Changi Airport to estimate the percentage of non-exempt traffic needed to implement effective programs. Based on the analysis and operational experience in the U.S., South Africa, and Australia, a participation level of 75% is desirable for effective and equitable AFTM using existing GDP principles (see Attachment B for a summary of the Singapore participation case study).

4.10 The Regional ATFM concept consequently requires participation from many departure airports, ANSPs, and airlines to achieve a high level of non-exempt flights. For this reason, one of the fundamental principles of the Regional ATFM concept is providing Aircraft Operators (i.e. airlines) the ability to specify their delay absorption intent between ground delay and airborne flying time adjustments to achieve their assigned ATFM arrival slot. This overall flexibility is expected to increase participation by giving long-haul flights the ability to take their delay in the air, where the delay can be recovered if the program is cancelled early. Also, flights that are airborne at the time the program is implemented will be able to absorb program delay in this concept, further increasing participation.

#### Delay Absorption Intent

4.11 One unique aspect of the Regional ATFM concept is that instead of flights being required to take all of the delay on the ground, Aircraft Operators can choose how to distribute the delay assigned via the ATFM measure throughout various phases of flight. The three delay intent fields are described below.

- Gate Delay Intent: Delay intended to be taken while parked at the gate. By default, pre-departure flights are assumed to take all program delay at the gate. Before the flight pushes back, the Aircraft Operator has the ability to move all or a portion of the delay to the Airport Surface Delay Intent and/or the Airborne Delay Intent.
- **Airport Surface Delay Intent:** Delay intended to be taken between pushback and takeoff. This allows for flights to plan taking additional ground delay in cases where the airport or ATC requires the parking stand to be vacated prior to the absorption of all intended ground delay.
- **Airborne Delay Intent**: Delay intended to be taken efficiently during the cruise portion of the flight. For flights that are airborne or will soon be airborne when the ATFM measure is implemented, all of the program delay is assigned to the

Airborne Delay Intent. The ability to absorb program delay in the air is not part of any current operational ATFM system.

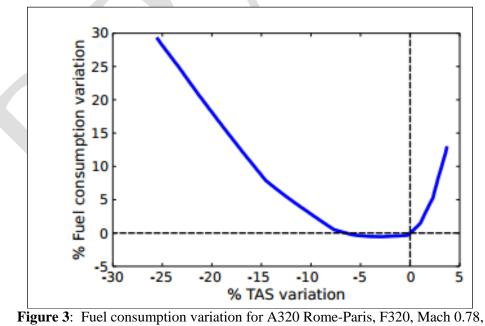
4.12 **Figure 2** illustrates the opportunity for absorbing delay in various phases of flight.



Figure 2: Opportunity for Absorption of Delay per Phase of Flight

4.13 Permitting flights to absorb ATFM program delay in the air can increase the number of flights participating in the program. In current ATFM systems GDPs generally exempt longer distance flights (e.g. flights traveling more than 2000 NM) due to risk of such flights taking unrecoverable delay; these flights could absorb delay on the ground, depart, and then the constraint at the arrival airport does not materialize, meaning that the flight absorbed delay unnecessarily.

4.14 Under the Regional ATFM concept, these longer flights can fly at a slower speed without any increase in fuel burn. For example, one study has shown that a flight between Rome and Paris can decrease its cruise speed by about 6% without changing altitude or fuel burn (**Figure 3**). The risks of long haul flights either taking unrecoverable delay or not participating in the ATFM program are decreased.



Cost Index 25 [Muñoz 2013]

4.15

Aircraft Operators may notify their delay intent by using one of two methods:

- via a web-based interface; or
- via a new flight plan or flight plan amendment.

4.16 When using the web interface, the Aircraft Operator directly enters the delay intent fields demonstrated in **Figure 4**. The aircraft operator may apportion some or all of the total delay to any of the three fields.

4.17 If the flight plan method is used the ATFM system infers the Intended Gate Delay and Intended Airborne Delay based on the filed Estimated Off-Block Time (EOBT) and filed Estimated Elapsed Time (EET) extracted from the new or amended flight plan.

🔵 🗢 👔 caas-atfm svorites 🛛 🖕 🗔 Suggi	ested Sites 👻 😰 Web Slice	Gallery -			• 🗟 47 🗙 🔂 Bing		-
ivil Aviation Authority of					<u>0</u> • □ • □ ⊕	▼ Page ▼ Safety ▼ Tool	-
CAAS Col Auston Australia of Singura	Major: TG 12 Flights /				013-08-15 0700 013-08-15 1000		
ACID	From	SOBT	TMI Delay	Gate Delay	ARPT Surface Delay	Airborne Delay	
TGW2133	VHHH	0400	0	0	0	0	
TGW2133	VTSS	0430	20	0	0	20	
TGW2783	RPVM	0435	25	0	0	25	
TGW2639	VOMM	0500	25	10	5	10	
TWG2105	VTBS	0630	25	25	0	0	
					Reset	Submit	

Figure 4: Example of web-based interface for delay absorption intent.

4.18 If the flight plan method is used to submit delay intent, en-route ATC will be aware of the flight-planned cruise speed and will control the flight appropriately. Flights that specify airborne intent via the web interface are expected to communicate their intended cruise speed to en route ATC as a request per current ATC procedures. ATC will continue to control the flight as done in current operations but may assist the pilot in meeting their intended airborne delay. This approach minimizes the required training and involvement of en-route ATC for the deployment of this Regional ATFM concept. Involvement of en-route ATC is a future consideration for the concept.

4.19 Since many of the major airports in the MID Region are IATA level 3 (Slot Controlled Airports), much of the work to balance demand and capacity in the strategic ATFM phase is already taking place. This process requires a rigorous analysis of the airport operations in order to determine the capacity of the airport. The scheduled demand is usually coordinated during bi-annual IATA Slot Conferences.

4.20 Airport Strategic Slot information is used by the ATFM process to transition from the strategic plan to the pre-tactical plan, then to the tactical plan on the day of operations. The flight data from the Strategic Slots is loaded in the ATFM System by the Aircraft Operators or ANSP at least one day prior to the day of operations. **Figure 5** shows a sample of the type of demand graph that should be available to the relevant stakeholders to quickly identify periods of demand-capacity imbalances and decide whether or not an ATFM measure must be implemented.

#### MID Region ATFM Concept of Operations

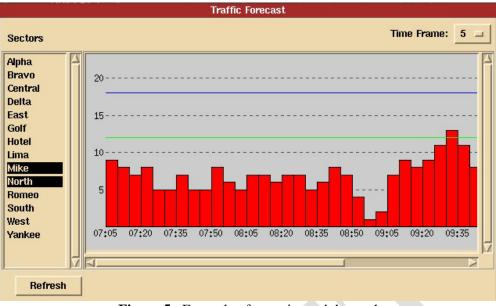


Figure 5: Example of capacity and demand

4.21 The stated capacity may change throughout the day due to operational factors or forecast weather. Capacity rates can be loaded into the ATFM system to reflect the capacity during a specific time period. For example, runway configuration changes could vary the rates in a predictable manner.

#### Initiating an ATFM measure

4.22 The Flow Management Position (FMP) continuously monitors the demand and capacity. When the current or predicted demand exceeds the capacity, the FMP will determine whether or not an ATFM program is needed based on the severity of the demand-capacity imbalance as well as feedback from CDM stakeholders. Before implementing ATFM measure under an ATFM program, the FMP and CDM stakeholders will have the ability to model with different parameters, including:

- Start and end time
  - Flights with estimated landing times within the start and end time of the program will receive ATFM slots
  - Non-exempt and exempt flight criteria
- Exemption criteria by: airline, airport, distance from arrival airport, or flight
  - Airborne Exemption Horizon: Flights that are airborne when the program is initiated and expected to land within the Airborne Exemption Horizon are exempted from the program
- Airport Acceptance Rate (AAR)
  - Number of aircraft that can land at the airport in a given time bin based on the predicted conditions
- Required Notification Time
  - When an ATFM measure is run, pre-departure flights that are expected to depart sooner than the Required Notification Time will have a default delay intent to absorb all of their delay in the air

4.23 The FMP will evaluate if the demand is sufficiently smoothed and also consider the average delay, maximum delay, and the number of affected flights to determine the impact of the ATFM program. Once the optimal parameters are set, the FMP runs the program and slot times are sent to Aircraft Operators, air traffic control towers, and other stakeholders.

#### Maximum Delay concept

4.24 Included in the concept it is the acknowledgment that certain flights will have a limited amount of delay that can be absorbed. For example, an active flight cannot absorb any delay on the ground and will only be able to efficiently absorb a limited amount of delay in the air based on remaining flying time. Also, flights may have a limited amount of delay they can absorb on the ground due to constraints of the departure airport. For example, if some airports have very high gate utilization and very few holding areas, the amount of ground delay for a flight will be limited.

4.25 To address this, the concept includes a component termed Maximum Delay. Maximum Delay is made up of three parameters: *Maximum Gate Hold*, *Maximum Surface Hold*, and *Maximum Airborne Adjustment*. The Maximum Gate Hold can be provided by the associated departure Airport Operator and the Maximum Surface Hold can be provided by the departure tower. Both of these parameters can be set by time frame and by departure terminal. The Maximum Airborne Adjustment is estimated by the ATFM system considering the distance between the departure and arrival airports or remaining flying time for airborne flights.

4.26 The use of the Maximum Delay concept can be tailored for implementation based on the needs of individual ANSPs. The considerations for the use of Maximum Delay are presented in paragraphs 4.76 and 4.77.

#### Collaborative Decision-Making

4.27 Through the ATFM System, stakeholders will be given a broader view of system constraints that might affect their operation with enough lead time to create a plan of action. This increased situational awareness will facilitate stakeholder collaboration in deciding a course of actions.

4.28 Aircraft Operators are given the flexibility to manage their allocated ATFM delays in order to best meet their business objectives. Aircraft Operators will have the capability to substitute slots between any two flights that they operate. This can be done to reduce the delay of a high priority flight or move a delayed flight (e.g., mechanical delay, crew delay, or delay from a prior flight segment) into a slot that it can meet.

4.29 Aircraft Operators also have the ability to substitute flights into a later slot even if they don't have another flight that they operate to swap into the earlier slot. This is called an Inter-Operator Slot Exchange. The flight requesting a later slot submits the earliest time that it can operate and the system automatically selects one or more flights to move forward. Notifications are then sent to the Aircraft Operators that have flights which had their delay reduced, known as *bridged flights*.

#### <u>Compliance</u>

4.30 Non-exempt flights will be measured for compliance based on their allocated slot times versus actual time of operation. Medium and long-range flights which can absorb some delay in the air are measured for compliance with reference to the calculated time over (CTO) an arrival fix (AFIX). Short-haul flights that cannot efficiently absorb a significant amount of delay in the air may instead be measured for compliance with either their actual off-block time (AOBT) or actual take-off time (ATOT).

4.31 For ATFM measures relating to airspace demand and capacity balancing, compliance may be measured against the CTO at an en-route fix (RFIX).

4.32 Compliance is measured at a fix rather than at landing as flights have more control over

meeting a fix crossing time prior to initiated tactical ATC sequencing into the arrival airport. ANSPs specify the fixes that are to be used both for ATFM measures and measuring compliance. Flights will attempt to arrive at this fix within a compliance window.

4.33 Exempt flights are not considered for compliance measurement. These exempt flights are determined by the FMP for a given program and could include flights outside a given radius, flights departing from certain airports, and special case flights, for example, very-very important person (VVIP) flights. These flights will be assigned a slot time, which may involve some delay, but the flights will not be expected to comply with their assigned delay.

4.34 Where an exempted flight is not allocated with a tactical departure slot time, the compliance to strategically approved departure time needs to be measured, in order to avoid over demand.

4.35 Additionally, flights will be filtered from compliance consideration in cases where the Aircraft Operator is not at fault. For example, if the pilot does everything in their control to meet assigned slot times yet the flight arrives early or late due to an ATC constraint, then the flight will not be considered non-compliant.

4.36 ANSPs have the flexibility to develop their own policy and procedures for the handling of non-compliant flights. The considerations for the alternatives are explained in paragraphs 4.71 to 4.75.

4.37 Measuring and sharing of compliance statistics must be part of every implementation of the Regional ATFM concept and shall ensure access to all authorized stakeholders.

4.38 An agreed view of the compliance data needs to be availed to the general public to ensure the transparency of the entire process.

#### Post-Operations Analysis

4.39 A key component of the ATFM system as a data-sharing platform is the analysis capability enabled to study the effectiveness of ATFM programs and ATFM Measures applied and to establish trends over time. Post-operational analysis is indispensable for the FMPs to improve the parameters in the ATFM measures to achieve the desired outcome. The results of these analyses can be shared among FMPs in the region and "best practices" can be established.

4.40 A proposed metrics used for post operations analysis are listed in the tables below. **Table 1** lists the general scenario metrics, which are used to measure the severity of events that occurred, the ATFM measure parameters selected to resolve the issues, and the impact of the ATFM measure on stakeholders during a given time period. **Table 2** lists the CDM action metrics, which are used to determine how active the Aircraft Operators were in managing their flights.

Metric	Description	Туре
Number of Flights	The total number of flights that received calculated times	ATFM measure
Start/Stop Time	The Start and End time of the ATFM measure. The time period when the FMP wanted to control the demand	ATFM measure
Lead Time	The number of minutes the ATFM measure was implemented before the Start Time	ATFM measure
Number of Exempt/ Non-Exempt flights	The number of flights that were exempt from the ATFM measure to the number of	ATFM measure

	non-exempted according to the parameters	
	specified by FMP (percentage)	
Number of ATFM measure Events	The number of FMP actions that reassigned flights in the ATFM measure (i.e. number of revisions and compressions)	Operational Activity
Total Assigned Delay	The sum of the delay assigned by the ATFM measure	Operational Impact
Max/Average Assigned Delay	The maximum and average delay	Operational Impact
Total Gate/Surface/Airborne Delay	The total actual delay taken at the gate, on the airport surface, and in the air	Operational Impact
Number of Cancellations	The number of flights canceled and were part of a given ATFM measure	Operational Impact
Number of Unexpected Flights	The number of flights that appeared after the ATFM measure was already implemented	Operational Impact
Compliance to the assigned times	Percentage of flights complying to assigned departure/fix times	Operational Impact
Utilization of capacity	Percentage of the count difference between the planned flights and the actual flights	Operational Impact
Details of exempted flights	Full details of exempted flights to avoid misuse of this arrangement	Operational Impact
Delay savings	Difference between potential (theoretical) delay and actual delay	Operational Impact
Fuel savings	Fuel savings derived from the delay savings	Operational Impact
Emission savings	Emission savings derived from the fuel savings	Operational Impact

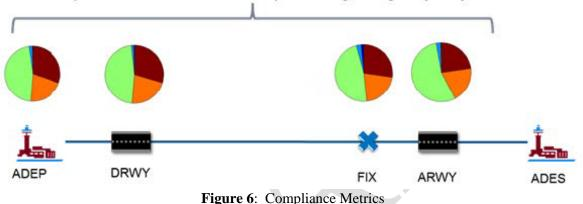
 Table 1: General Scenario Metrics

Metric	Description
Number of Evaluations	Total number of CDM stakeholders participation organized before implementation an ATFM measure.
Number of Substitutions	Total number of flights that were substituted
Number of Inter-Operator Slot Exchanges (ISEs)	Total number of ISEs
Number of Bridged Flights	The number of flights that were bridged
Number of Cancellations	Total number of canceled flights for a given time period
Substitution Savings	The amount of the savings in minutes of flights that move forward as a result of a substitution
Bridging Savings	The amount of the savings in minutes of flights that move forward as a result of being bridged
Number of Delay Modifications	Number of modifications made by the Aircraft Operator to their flight event times to show flight would be delayed

Metric	Description		
Number of Delay Intent Modifications	Number of modifications made by the Aircraft Operator to their delay intent values		
Number of technical support	Number of operational/technical support provided by the FMP for an any other stakeholder to meet an ad hoc operational needs		
Table 2: CDM Action Metrics			

4.41 Compliance metrics are useful for reviewing the effectiveness of an ATFM measure and identifying systemic hindrances. There are many ways that users can view compliance metrics. For example, in **Figure 6** compliance is compared at various points in flight progress. The different colors in the pie chart show different levels of compliance, where orange and red are different degrees of late and blue and dark blue are different degrees of early.

Compliance Measurement at various points along the flight trajectory



#### Stakeholder Roles and Responsibilities

4.42 With the exception of the FMP, Regional ATFM stakeholders are the same as in the flight and ATM operations, but with added roles. First of all, stakeholders will collaborate on a daily basis in order to ensure the smoothest operations. This communication is done by sharing data with the ATFM System as well as during virtual/teleconferences organized by the FMP or any stakeholder. This communication will lead to a common view of the most accurate demand and resource capacities. When multiple ANSPs have implemented this concept, the virtual/teleconferences may exist at one or more levels of stakeholder participation to provide the necessary information to all stakeholders in the Region.

4.43 In addition to increased communication among the stakeholders, each stakeholder group has specific changes that result from the concept, described as follows:

#### Flow Management Position

4.44 Upon implementation of Regional ATFM, an FMP will need to be established within each ANSP. FMPs will be part of a flow management unit that is responsible for managing the operation of the ATFM system and the associated CDM processes within the ANSP.

4.45 The main responsibility of the FMP is to monitor the demand by viewing flight data from the ATFM System and comparing that to the arrival capacity of the airport(s) in their jurisdiction. The FMP collaborates with relevant stakeholders to update the capacity (i.e. AAR) when there is a constraint such as predicted weather or resource maintenance/outage. Whenever the predicted demand exceeds the capacity, the FMP shall organize CDM stakeholder's virtual/teleconferences to determine the best solution for the problem, which will likely involve implementing an ATFM measure. The FMP will have the ability to model various initiatives to smooth the imbalance and, in coordination with local stakeholders, select the solution that suits the best to meet the operational objectives set by the CDM

stakeholders. Additionally, if multiple ANSPs in the region have an ATFM system, the FMP may coordinate with FMPs of other ANSPs to establish the best regional solution taking all the regional requirements into consideration. While ANSPs may have different ATFM systems, they will transmit and receive data in a common way, thereby enabling all regional FMPs to share the same operational information.

4.46 Once the ATFM program is running, the FMP will monitor the performance of the program. The FMP has the ability to revise a program if any of the parameters need to be changed. The FMP also has the ability to perform a compression (optimizing slot allocation) on a program to reassign flights to slots and to fill in any empty slots. Both of these actions involve having new slot times assigned and sent to the Aircraft Operators; therefore, these FMP actions are limited to operational need based on updated flight data or capacity information.

4.47 The FMP will also be responsible for organizing scheduled and ad-hoc virtual/teleconferences. Scheduled teleconferences will be held on a regular basis as agreed by the CDM stakeholders. The daily airspace plan will be discussed and could include: demand anticipated during the day, weather forecasts and constraints, resource availability/non-availability, any degradation of the ATS or its supporting services provisions, special use of airspace, Aircraft Operator operations, proposed ATFM measures modeling and implementation, and post-event analysis. Ad-hoc virtual/teleconferences can also be held should circumstances dictate a need.

#### Aircraft Operators

4.48 Aircraft Operators will participate in CDM stakeholder's virtual/teleconferences and may also organize one in consultation with FMP, when multiple stakeholder's input is required.

4.49 Aircraft Operators will see changes in the way they manage their flights due to the redistribution of inevitable delay. When a demand and capacity imbalance is predicted, an ATFM program will shift the delay from the more costly airborne holding delay to the more efficient ground delay or airborne adjustment. Both the Flight Operations Center (FOC) and pilot need to be aware of the assigned ATFM measure and work to comply with it in order for the concept to be effective and equitable.

4.50 An additional role of the Aircraft Operator is to provide the demand inputs into the ATFM System in the pre-tactical and tactical time frame. These data could include flight schedule uploads and flight plans. As the time to operate the flight approaches, the Aircraft Operator can update flights' EOBT (e.g. flights delayed due to technical issue) through the ATFM System, making the changes visible to all stakeholders.

Note: Delay information input to the ATFM system does not replace the aircraft operator or pilot-in-command obligation to file delay, amendment, or cancellation and new FPL information, as specified in ICAO Doc 4444 PANS-ATM and State AIP.

4.51 When an ATFM program is implemented, Aircraft Operators have the flexibility to prioritize flights within the pool of slots they have been assigned and to specify the intended delay distribution for their flights. The FOC will communicate this delay intent to pilots and the flights will be measured for compliance with the slot times, as described in paragraphs 4.71 to 4.75.

#### Airport Operators – Departure Airports

4.52 Airport Operators will participate in CDM stakeholder's virtual/teleconferences and may also organize one in consultation with FMP, when multiple stakeholder's input is required.

4.53 Airport Operators will be impacted by implementation of a ATFM measures as a departure flight may elect to take ground delay at the gate or between pushback and departure (Airport surface delay), which affects gate allocations and movement area and apron and taxiway usage. The Airport Operators' main involvement in the regional concept is to coordinate with Aircraft Operators

for absorbing delay on the ground whenever necessary.

4.54 Where airport terminal (gate) capacity is constrained, Airport Operators may submit Maximum Gate Delay values to the ATFM system, as described in paragraphs 4.24 to 4.26.

#### Airport Operators – Arrival Airports

4.55 Airport Operators will participate in CDM stakeholder's virtual/teleconferences and may also organize one in consultation with FMP, when multiple stakeholder's input is required.

4.56 Airport Operators will be responsible for advising the FMP on capacity constraints predicted at the airport. They will be expected to participate in scheduled and ad-hoc teleconferences. The Airport Operator will advise the FMP should the ATFM measures have an adverse effect on operations at the monitored airport.

#### Airport Collaborative Decision Making (A-CDM) Interface

4.57 A-CDM systems should interface with the ATFM system, using the Regionally agreed terminologies relevant to both ATFM and A-CDM; CTOT and calculated landing time (CLDT).

#### ATC – Departure Tower

4.58 The ATC Tower will participate in CDM stakeholder's virtual/teleconferences and may also organize one in consultation with FMP, when multiple stakeholder's input is required.

4.59 The Tower ATC can facilitate compliance with ground delay intent as far as operational constraints allow. With access to the flight-specific intended takeoff time, Tower ATC officers can assist flights to have a compliant departure.

4.60 In addition, the Departure Tower ATC can coordinate where to best place the aircraft on the movement area in order to absorb the ground portion of the delay, without affecting the other aircraft movements.

4.61 Lastly, the Tower can submit Maximum Surface Delay values to the ATFM system, as described in paragraphs 4.24 to 4.26. The ATFM system should flag Maximum Surface Delay values input by ATC to identify where ATC or airport surface capacity constraint results in non-compliance with an ATFM measure.

#### ATC – Arrival Tower

4.62 The ATC Tower will participate in CDM stakeholder's virtual/teleconferences and may also organize one in consultation with FMP, when multiple stakeholder's input is required.

4.63 The ATC Tower supervisor will be required to keep the FMP advised of constraining events at the airport. The Tower supervisor will be required to participate in teleconferences so as to add to the pre-tactical and tactical CDM processes. In addition, the tower supervisor will be required to tactically determine the AAR and advise the FMP if any change in the AAR is required.

#### ATC – Approach Control Unit (APP)

4.64 The ATC <u>Approach Control Unit (APP)</u> will participate in CDM stakeholder's virtual/teleconferences and may also organize one in consultation with FMP, when multiple stakeholder's input is required.

4.65 <u>Approach Control Unit (APP)</u> will have no requirement to change their operational procedures to accommodate flights subject to an ATFM measure. Pilots may request an altitude or speed change in order to comply with their delay intent distribution. The ATC will follow normal ATC

operating procedures before approving these changes. Education on the fundamental principles of the Regional ATFM concept will serve to increase controllers' awareness.

4.66 Terminal Area (TMA) ATC units in certain implementations of ATFM may have the authority to de-prioritize non-compliant flights. This model can be adopted but requires compliance status of flights being available to ATC. Adding this function to the terminal ATC depends on the ANSP's decision made in terms of compliance handling described in paragraphs 4.71 to 4.75.

#### ATC – Area Control Centre (ACC)

4.67 The ATC <u>Area Control Centre (ACC)</u> will participate in CDM stakeholder's virtual/teleconferences and may also organize one in consultation with FMP, when multiple stakeholder's input is required.

4.68 En-route ATC units and centers will have no requirement to change their operational procedures to accommodate flights subject to an ATFM measure. Pilots may request an altitude or speed change in order to comply with their delay intent distribution. The ATC will follow normal ATC operating procedures before approving these changes. Education on the fundamental principles of the Regional ATFM concept will serve to increase controllers' awareness.

4.69 Terminal Area (TMA) ATC units in certain implementations of ATFM may have the authority to de-prioritize non-compliant flights. This model can be adopted but requires compliance status of flights being available to ATC. Adding this function to the terminal ATC depends on the ANSP's decision made in terms of compliance handling described in paragraphs 4.71 to 4.75.

#### Proposed Changes Resulting from Implementation

4.70 The following Technology and Policy changes supporting the implementation of the Regional ATFM Concept are proposed.

#### Technology Changes

4.71 Stakeholders will be able to perform demand and capacity balancing during the pretactical and tactical phases with the ATFM system. Through this system the FMP can model ATFM programs with participation of CDM stakeholders and with various parameter values to optimize the solution. When the ATFM measure is acceptable to the CDM stakeholders, then the ATFM measure runs and the slot times are automatically calculated and sent to the appropriate Aircraft Operators as well as shared with all stakeholders using a common platform such as a web interface.

4.72 Common situational awareness for all the stakeholders is essential for implementing effective ATFM measures; the ATFM system will bring this situational awareness to ANSPs, Aircraft Operators, Airport Operators, and other stakeholders. The ATFM system will integrate various data sources with the most accurate and up-to-date operational information. Users can connect to the ATFM system to view pertinent information as well as update any changes to their operations. Efficient sharing of more accurate data leads to better decision making in a timely manner. A CDM platform is required where Aircraft Operators are able to carry out advanced CDM processes to optimize schedules.

4.73 Users will be able to access stored data for post-operation analysis. Stakeholders will be able to view metrics for any previous day of operations (for a list of metrics, refer to paragraph 4.37 Tables 1 and 2). Statistical analysis of post operations data will help identify shortfalls in operations and methods to improve operations.

#### Policy Changes

4.74 Policy changes associated with Regional ATFM include involvement in teleconferences, which will increase information sharing compared with current-day operations. CDM stakeholders may participate in scheduled teleconferences to discuss the plan for the day as well as to

review operations on the previous day. The stakeholders calling into the scheduled teleconferences include the FMP, Aircraft Operators, neighboring ANSP facilities, the ATC tower(s), and the local Airport Operator. If necessary, the FMP will coordinate with the FMPs of other regional ANSPs in a separate teleconference. The FMP may also convene and chair ad-hoc teleconferences to handle unforeseen demand and capacity imbalances.

4.75 Policy in terms of data sharing will have to change with the implementation of ATFM since sharing of data is the foundation of CDM. Aircraft Operators will have the ability to view delay metrics associated with their flights as well as aggregate metrics for all flights. ATC stakeholders will have unlimited situational awareness with regard to slot assignments. Access, security, and data integrity must all be addressed in single ATFM System instances and in the connectivity and data sharing between multiple ATFM System instances.

4.76 Aircraft Operators and third-party agencies generally measure on-time performance (OTP) by comparing flights' actual off-block times (AOBT) with their scheduled off-block times (SOBT). With the implementation of ATFM, the policy for measuring OTP should consider flights impacted by an ATFM measure. For these flights, on-time performance should be determined by comparing flights' actual off-block times and actual landing times with their intended off-block times. This is a challenge for ATFM systems since Aircraft Operator on-time performance is often defined by legislative action. To date, the impact of an ATFM initiative on a departure OTP metric has not been formalized.

#### Justification for Changes

4.77 Table 3 summarizes the major changes resulting from the Concept, and their justifications.

Change	Justification
Introduce a Flow Management Position	<ul> <li>A smoother transition of strategic demand and capacity balancing to pre-tactical and tactical demand and capacity balancing</li> <li>A means of evaluating proposed ATFM measures in collaboration with the stakeholders prior to implementation</li> <li>A communication position within the ANSP to keep stakeholders apprised of the operational conditions</li> </ul>
Assign slot times to flights to manage demand-capacity imbalances	<ul> <li>Reduced fuel burn / emissions</li> <li>Reduced controller workload</li> <li>Increased predictability of operations</li> <li>Enhanced safety due to reduced congestion</li> </ul>
Aircraft Operators share flight data with ATFM system	• Accurate and common picture of demand
FMP specifies capacity	• Accurate and common picture of capacity
Aircraft Operators specify delay absorption intent	<ul> <li>Increased participation improves ATFM measure effectiveness and results in a more equitable delay assignment</li> <li>Increased flexibility for Aircraft Operators to manage flights</li> <li>Reduced risk of absorbing unrecoverable delay</li> </ul>
International and airborne flights	• Increased participation improves ATFM measure effectiveness and results in a more equitable delay assignment

Change	Justification
participate in ATFM measures	
Aircraft Operators have the ability to substitute flight slots	• Flexibility for Aircraft Operators to manage flights based on their business models
Airport Operators and ATC Tower specify Maximum Ground Hold	<ul> <li>Increased situational awareness</li> <li>Aircraft Operators: aware of flights which may have received more delay than they can absorb</li> <li>FMP: more accurate picture of when flights will actually arrive at the terminal area</li> </ul>
Measure compliance at a fix prior to landing	<ul> <li>Ensure a smooth flow of traffic to the constrained airport</li> <li>Move Aircraft Operator compliance point beyond tactical terminal control area.</li> </ul>
Post-Operations Reporting	• Provide a means to discover ways to improve operations
Teleconferences	<ul> <li>Increased situational awareness</li> <li>Operational data exchange</li> </ul>

#### Table 3: Changes and their Justifications Arising from the Concept

#### Impacts During Deployment

4.78 The participation of stakeholders has contributed to the development of the concept of operations; this participation will need to continue for successful operational deployments. This participation would include:

- Participation in stakeholder meetings establishing business rules specific to an ANSP's implementation;
- Development of operational procedures;
- Training of staff;
- Participate/organize operational daily and ad-hoc virtual/teleconferences; and
- Active participation in data sharing and ATFM measure execution.

#### Multi-Nodal Concept

The Regional ATFM concept has been described in the above from the perspective of a single ANSP. The concept readily applies to multiple ANSPs in the same region all implementing this form of ATFM/CDM. A key to the concept is that each ANSP would be responsible for implementing ATFM programs to airports and airspace within their area of responsibility according to the concept illustrated in this document. Information sharing between the ATFM systems would allow the users from any of the systems to have access to network-wide information. This includes Aircraft Operator access to controlled flights arriving at airports within the areas of responsibility of multiple ANSPs, and Air Traffic Control Tower access to ATFM information on departure flights bound to airspace and airports within the areas of responsibility of multiple ANSPs with CTOT and CTO reflecting delay intent from their respective ATFM measures. Details of the concept and procedures could be customized in each ANSP based on their individual operational requirements, but it is strongly recommended to keep the concept as consistent as possible across the region. Refer to paragraphs 4.70 to 4.78 for the details that

can be adapted. **Figure 7** provides an example of the networked ATFM nodes under the MID Regional ATFM concept.

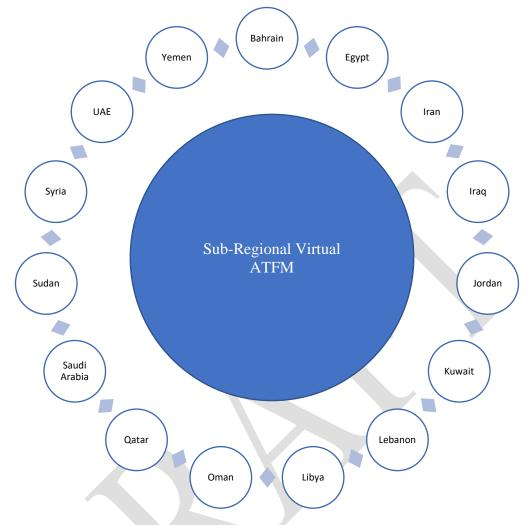


Figure 7: Distributed Multi-nodal ATFM Network

#### Implementation Considerations

4.79 The following concept elements can be addressed to meet the needs of a specific ANSP. The variations on the elements are described below to provide the full breadth of the concept without indicating a preference for a specific implementation.

#### Compliance Handling

4.80 High levels of compliance are critical for ATFM measures to have a predictable and efficient flow of traffic. Non-compliant flights could cause bunching in the arrival flow, requiring ATC to impose airborne holding or other tactical interventions on compliant flights. Non-compliance could consequently result in loss of trust among Aircraft Operators in the efficiency and equity of the Concept.

4.81 In current ATFM implementations, ANSPs have developed a range of procedures for preventing non-compliance. The options, together with their advantages and disadvantages are presented below along with their advantages and disadvantages. Note that the options are not mutually exclusive.

- Sharing of compliance statistics with stakeholders
  - Advantages

- Promotes CDM principles through the transparency of data;
- Aircraft Operators will strive for high compliance to maintain/improve the airline's reputation;
- Flights that are unable to absorb delay (e.g. VVIP flights and emergencies) will not be penalized for non-compliance.
- Disadvantages
  - No direct consequences for non-compliance
- Departure ATC prevents pushbacks or departures if flights will be noncompliant with their assigned CTOTs
  - Advantages
    - Little if any non-compliance with CTOTs
  - Disadvantages
    - Increased workload for ground movement controllers
    - Operational challenges associated with pilots absorbing delay at a holding pad
    - No penalty for non-compliance with intended airborne delay
- Deprioritize non-compliant flights in the arrival airspace
  - Advantages
    - Equitable amounts of delay taken for compliant and non-compliant flights
    - Compliant flights are not penalized when other flights are non-compliant
  - Disadvantages
    - Technical and procedural challenges associated with integrating the ATFM system and AMAN
    - Increased workload for approach controllers

4.82 Tactically deprioritizing flights in the approach airspace would require the ANSP to define fixes outside of the approach area that would be used to measure the compliance. If the ANSP has an AMAN, it would be best to measure compliance prior to the AMAN handoff point. This would ensure smooth delivery of the flow into the AMAN, which would then be used to sequence flights to the runway. It would also provide sufficient time for a Flow Manager or supervisor to decide which flights to deprioritize if the ANSP decides to deprioritize non-compliant flights. Due to the unique geometry of the airspaces, the distance from the airport at which compliance is measured will be adapted to each ANSP.

4.83 The size of the window at which flights are considered compliant is dependent on implementation and stakeholder involvement. An asymmetric (e.g. -5, +10 minutes) window could be used because Aircraft Operators have more control over not arriving early than not arriving late. In other words, Aircraft Operators could be late due to a variety of reasons such as weather deviations or

an ATC constraint. Pilots generally have enough control over the flight to prevent an early arrival.

4.84 Individual ANSPs in the region will set compliance standards within their areas of responsibility; however, a standard procedure for handling non-compliance is recommended in the region for operating consistency.

#### Performance Metrics and Post-Operational Analysis

4.85 The metrics for post-operation analysis described in paragraphs 4.37 to 4.39 should be applied to all the ANSPs in the region because they are metrics related to the broader Regional ATFM concept and not the specific implementations. The common set of metrics will help the international ATFM community develop a method for comparison with operations around the world. In addition to those metrics, the concept allows for ANSPs to develop their own metrics and statistics particular to their operations. Some possible metrics/statistics to consider are:

- Program Delivery Shows how effective the ATFM measure was at balancing the capacity and demand. It compares the expected demand after the ATFM measure was implemented with the actual demand. This is useful in identifying periods of non-compliance.
- On-Time Performance Metrics Typically ATFM only considers whether ATFM measures were successful in balancing demand with resource capacity. On-Time performance represents another aspect of national airspace operations that is a good indicator of efficiency and is directly tied with impacts to the passengers. It is important to track the impact on passengers because it gives an insight on whether ATFM measures were able to provide benefits to more passengers rather than more aircraft.
- Environmental Metrics Shifting air delay to ground delay has a positive impact on the environment through emissions reduction. Fuel burn metrics could be developed to study and track positive impacts of implementing an ATFM measure. The metrics could also support achieving the environmental goals any government may have.

Additional metrics could delve deeper into airport and airspace operations. They would be useful in identifying root causes of inefficiencies that have been exposed by higher-level aggregate metrics.

#### Maximum Delay

4.86 The implementation of the Maximum Delay to flights will be determined by each ANSP. Three options are:

- 1. Added as a parameter for the Aircraft Operators to compare to assigned delay
- 2. Incorporated into FMP demand predictions
- 3. Maximum Delay is incorporated in slot assignment

4.87 The first use will help Aircraft Operators manage their flights by ensuring the assigned delay is not greater than the Maximum Delay via delay intent adjustments and substitutions. The second use will help the FMP determine the effectiveness of a modeled ATFM measure. For example, if many flights are receiving more delay than their Maximum Delays, the FMP could increase the participation to reduce the average delay of participating flights. Maximum Delay during slot assignment could limit the delay assigned to flights such that their assigned delay is less than or equal to their Maximum Delay. This approach is not recommended for initial implementation, because it requires very accurate calculations of Maximum Delay.

## Future Considerations – Role of En-route ATC

4.88 **Role of En-Route ATC**: The Concept of Operations states that the FOC will communicate delays associated with ATFM measures to their pilots. If the pilot needs to absorb some delay in the air in order to be compliant, the pilot will request speed and altitude changes to ATC, and the controller will approve the request if possible. With this tactic, en-route ATC will operate under the same procedures used currently.

4.89 Increasing the involvement of en-route ATC is possible based on ANSP involvement, controller training, and the desire to be actively involved in supporting airborne adjustments. For example, the en-route ATC could be aware of controlled flights' calculated times and actively direct flights to ensure compliance. This involvement increases the workload of en-route controllers but increases the likelihood that flights are compliant with the ATFM assigned delays. Due to the required time to add this role and the large number of stakeholders impacted, this role is not considered for the current concept, but may be considered in the future.

### 5. Operational Scenario

5.1 The initial conditions for this scenario are illustrated in **Figure 8**. The FMP views the demand and capacity predictions at the arrival airport. The FMP sets the runway configuration and AAR after coordinating with the tower and terminal supervisors. The pre-tactical demand is lower than the nominal capacity, so there is no need for any arrival airport ATFM measures.

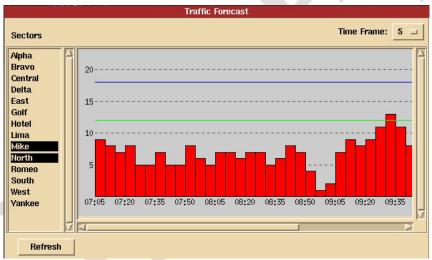


Figure 8: Demand and Capacity Prediction

5.2 At 0000 UTC, the military informs the FMP of a military exercise that will impact the operations at the airport. The reduced capacity will likely cause a demand and capacity imbalance, which can be managed by running an ATFM measure. The parameters for the ATFM measure are selected such that the capacity reducing event will have the least possible impact on all of the stakeholders. The result of the modeled ATFM measure is shown in **Figure 9**, with the parameters listed below:

- AAR based on the capacity reducing event: 25 between 0500 and 1100 UTC
- ATFM measure start time: 0500
- ATFM measure end time: 1100
  - Flights with estimated landing times between the start and time of the program will receive a slot, or Calculated Landing Time (CLDT), at the arrival airport.

- Non-exempt flights: 15 major airlines from the region
  - The major airlines will attempt to comply with their assigned slot times, regardless of their departure airport.
  - The few remaining flights from other airlines are exempt and will receive priority in slot assignments.
  - Exempt/Non-exempt status can also be set for specific airports and flights and based on distance.
- Active Flight Exemption Horizon: 1 hour
  - Airborne flights estimated to land within the next hour will be exempt from the program and receive priority in slot assignments because they will not be able to efficiently absorb any delay.
- Required Notification Time: 1 hour
  - The default intent for pre-departures that are estimated to depart within the next hour is to absorb all of their delay in the air because the FOCs require approximately one hour to notify pilots of the ATFM measure.

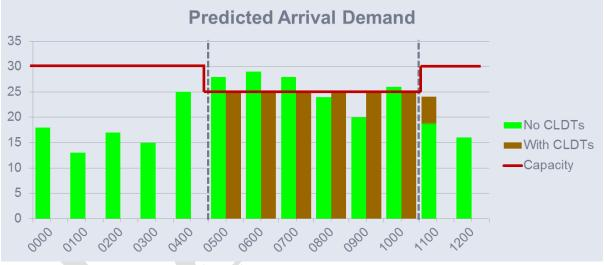


Figure 9: Modelled ATFM program

5.3 The FMP coordinates with CDM stakeholders via teleconference to coordinate the potential impact of implementing the ATFM measure. While all stakeholders can provide input on the program parameters and suggest alternative solutions, the FMP is the ultimate decision-maker.

5.4 The FMP runs the proposed ATFM measure, and slot assignments are sent to Aircraft Operators. The slot assignment event times are prefixed with the letter C for Calculated and include:

- Calculated Off-Block Time (COBT)
- Calculated Take-Off Time (CTOT)
- Calculated Time Over (CTO)
- Calculated Landing Time (CLDT) (arrival slot time)
- 5.5 Aircraft Operators have the flexibility to distribute the delay intent of pre-departure

flights into three attributes: Intended Gate Delay, Intended Surface Delay and Intended Airborne Delay. In certain cases, Aircraft Operators will coordinate gate and surface delay intents with the Airport Operator to manage gate turnaround times and gate conflicts.

5.6 The Thai Airways FOC decides to absorb a portion of the assigned delay of flight THA641 in the air (**Figure 10**). Of the 20 minutes of the assigned delay, THA641 intends to absorb 10 minutes at the gate and 10 minutes in the air. The FOC submits the delay intent to the ATFM system via the web interface. The FOC then informs the pilot of the intended delay.

	Major: Tl 140 Fligh	HA ts Affected			13-06-09 0500 13-06-09 1000	
ACID	From	SOBT	TMI Delay	Gate Delay	ARPT Surface Delay	Airborne Delay
THA561	VVNB	0330	20	20	0	0
THA204	VTSB	0355	20	20	0	0
THA641	RJAA	0050	20	10	0	10
THA762	VTSB	0425	25		0	0
THA923	EDDF	1410	25		0	0

Figure 10: Delay Absorption Intent

5.7 The event times associated with the intended delay are prefixed with the letters "DL". For flights that intend to absorb some delay on the airport surface or the air, their DL Off-Block Time (DLOBT) and DL Take-Off Time (DLTOT) will be different from the Calculated "C" times associated with the slot. **Table 3** shows the updated DL-times for THA641 based on ten minutes of gate delay and ten minutes of airborne delay. Notice the DLOBT and DLTOT are both ten minutes earlier than the COBT and CTOT because the flight intends to make up that additional ten minutes delay in the air.

ACID	DLOBT	СОВТ	DLTOT	СТОТ	DLLDT	CLDT						
THA641	0100	0110	0110	0120	0600	0600						

 Table 3: the updated DL-times

5.8 Aircraft Operators also have the ability to substitute flight slots in order to meet their business objectives. For example, CPA713 is a high-priority flight, so the Cathay Pacific FOC substitutes it with CPA739. The CLDTs of the two flights are swapped and the CTOTs are recalculated based on the new slot times. The result of the substitution is shown in **Figure 11**.

## Pre-Substitution

ACID	ADEP	стот	ΑΤΟΤ	SLDT	CLDT	TMI Delay
CPA739	VHHH	0345		0705	0710	5
CPA713	VTBS	0455		0710	0720	10

Post-Substitution

ACID	ADEP	стот	ATOT	SLDT	CLDT	TMI Delay
CPA739	VHHH	0355		0705	0720 🦱	15 (+10)
CPA713	VTBS	0445		0710	🍉 0710 🥒	0 (-10)

Figure 11: Pre- and Post- Flight Substitution

5.9 Pilots request pushback clearance at the departure airport at the Delayed Off-Block Time (DLOBT). Following the departure airport's procedures, flights receive clearance for pushback. At certain departure airports, procedures may be altered such that flights can only receive pushback approval if the request is within a compliance window.

5.10 Approach and en-route controllers will operate as they do in current operations and may have a basic understanding of the Regional ATFM concept. Flights that intend to absorb some delay in the air may request speed and or altitude changes en-route in order to meet the intent. The en-route controller may accept or reject the speed or altitude request based on ATC operational requirements.

5.11 Arriving flights will be measured for compliance at an AFIX prior to landing. If a flight's actual time over (ATO) the fix is within the compliance window of the flight's CTO for the fix, the flight will be considered compliant. In addition, flights that are late to the fix due to an ATC constraint will not be considered non-compliant.

# 6. Expected Benefits of the Concept

6.1 There are many expected benefits with the implementation of the Regional ATFM concept. The major areas of improvements upon the current procedures include:

- A smoother transition of demand and capacity balancing from strategic to pretactical and tactical phases of ATFM.
- Reduced fuel burn and emissions.
- Accurate and common view of demand and capacity predictions.
- A means of modeling and evaluating proposed ATFM measures in collaboration with the stakeholders prior to implementation.
- Flexibility for Aircraft Operators to optimize their schedules through a webbased CDM platform.
- Flexibility for flights to absorb inevitable delay on the ground or efficiently through the en-route portion of the flight rather than by holding in the terminal area.
- A more reliable data source of stakeholder intent—this applies to Aircraft Operators sharing how they intend to operate the flights, as well as ANSPs and airports sharing any resource constraints.
- Enhanced safety by ensuring safe traffic densities.

## MID Region ATFM Concept of Operations

- A data platform that integrates various flight data sources and provides common situational awareness to the stakeholders.
- An environment in which ATFM measures and other operational procedures can be improved through post-operational trend analysis.

.....

-END-

# Attachment A: ATFM Background

# ATFM Measures

A.1. There are a wide variety of ATFM measures that resolve demand-capacity imbalances by shifting demand either spatially or temporally. These measures can be classified into the following three groups

- Spacing Restrictions—Require consecutive flights in a common flow to be separated by a specified time or distance.
  - Miles-in-Trail (MIT)
  - Minutes-in-Trail (MINIT)
  - Minimum Departure Intervals
- Rerouting: Shifts demand around a weather constraint to create a spatially balanced flow of traffic.
  - Fix balancing
  - Collaborative Trajectory Options Diversion of flows
  - Level capping (i.e. restricting the altitude of certain flight plans)
  - Re-route
- Ground Holding: Shifts predicted airborne holding delays to ground holding at the departure airport by controlling flights' departure times.
  - Ground Delay Program (GDP)
  - Ground Stop (GS)

# Some actions that would be used to mitigate the impact of ATFM Measures:

A.2. Some measures can be taken by the Airspace User to mitigate the impact of a proposed ATFM measure based on their business model: slot swapping is the most commonly used method. Re-routings, even though they are ATFM measures, may also be used by Airspace User(s) to that end, when, for example, an Airspace User opts for a longer route or a speed reduction in order to avoid a congested area at a specific time. In all cases, such mitigations can only be chosen following an established CDM process.

A.3. Slot swapping can be applied either manually or via automated means. The ability to swap ATFM departure slots gives Airspace Users the possibility to change the order of departure of the flights that should fly in a constrained area. This action provides Airspace Users with the ability to manage and adapt their business model to a constrained environment.

A.4. Airborne holding may be complementary to ground delay programs and ground stops. Airspace Users may, in collaboration with the ANSP, choose to use this program to keep a small inventory of holding aircraft during periods of congestion, to maintain demand pressure on the approach. The supply of available aircraft can prevent losing opportunities when departure demand is not constant or when meteorological conditions vary. Airborne Holding, in general, is costlier than other methods, but Air Traffic Managers may plan for airborne holding when required delays are predicted to be low.

A.5. It is recognized that airborne holding is a last-resort measure, as in-flight holding places a hefty burden on both Airspace Users and ANSPs. In the event that the arrival of a given flow of traffic needs to be delayed, measures such as slowing aircraft well before the planned top of descent, and making use of the required time of arrival (RTA) have proven to be effective. Most of these techniques make good

use of aircraft capabilities and usually reduce operating costs and environmental impacts without increasing the workload of the ATC.

### ICAO Guidance on ATFM

A.6. The ICAO Doc 9971- *Manual on Collaborative Air Traffic Flow Management (ATFM)* provides recommendations for ATFM implementation. ATFM should be implemented in phases in order to build stakeholder knowledge as operations become more complex. It is also important for procedures to be developed in a harmonious manner among states in the region to reduce operational differences. ICAO also recommends three communication methods for information sharing: scheduled telephone or web conferences, tactical telephone conferences, and an automated web page or ATFM operational information system.

A.7. The list below is a summary of the ICAO document's suggested initial steps to implement ATFM:

- Establish objectives, project management plan, and oversight of ATFM
- Identify personnel who will lead the development of ATFM
- Brief stakeholder groups on ATFM principles
- Define the ATFM structure that will be established
- Consider the facilities and equipment that will need to be procured
- Develop a model for establishing AAR
- Identify points of contact for dealing with ATFM issues
- Define the elements of common situational awareness including: Meteorological information
- Traffic display tools
- Identify the appropriate means of ATFM communication
- Develop Letters of Agreement between adjacent FIRs
- Develop user manuals and training materials

.....

# Attachment B: Participation Analysis - Changi Case Study

B.1. This following is a summary of an analysis conducted to determine a required participation level for effective implementation of ATFM measures.

B.2. A fast-time simulation was created to simulate the impact of various participation levels on ATFM measure effectiveness, using scheduled takeoff times were from Changi arrival data. The flight progress was simulated with GDPs implemented with various reduced capacities at two participation levels. 1400 NM and 2400 NM radii around Changi provide approximately 50% and 75% participation levels, respectively. The map in **Figure B1** shows the airports that are included in the two radii explored.



Figure B1: Airports within Participation Radius

B.3. The results for the two participation levels are compared in **Figure B2**. As indicated by the plots, the total delay increases exponentially as the capacity is reduced. In the severe case of a 16 flights/hour airport capacity (about half of the nominal arrival capacity), participating flights receive an average of 2.3 hours of delay when participation is 50% and about 1.6 hours of delay when participating flights reduces the delay per participating flight by 0.7 hours. The reason for this reduction is that there are fewer exempt flights that get priority in the slot assignment.

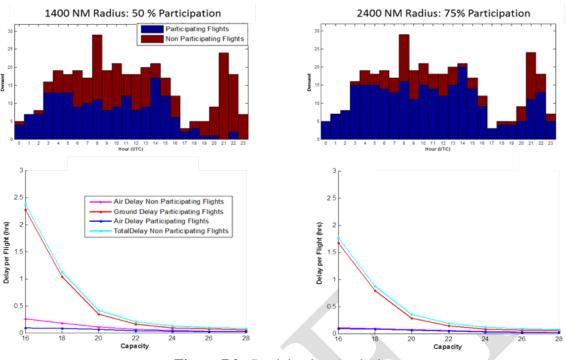


Figure B2: Participation Analysis

B.4. The delays for the non-participating flights are also reduced when the participation level is increased. In the example below, the airborne delay for non-participating flights is reduced from 0.3 hours to about 0 hours when increasing participation from 50% to 75%. This is because the demand of participating flights is generally lower than the capacity of 16 when the participation is 75%, whereas when the participation level is 50% there are a significant number of non-participating flights that need to be delayed in order to bring the total demand below capacity.

B.5. When the capacity reduction is less significant, the difference between the two participation levels is less pronounced. For example, when capacity is reduced to 20, the average delay for participating flights is reduced from 0.4 hours to 0.3 hours for 50% and 75% participation, respectively. The reason for this reduction in the difference between the two participation levels is due to the fewer flights that receive delay. As shown in **Figure B2**, the demand is below 20 for most of the day, meaning an ATFM measure is not needed for most of the day.

B.6. Based on these results and knowledge from currently implemented ATFM systems, high participation (>75%) is necessary to manage the flow of traffic during events with a relatively high reduction in capacity. If the capacity reducing event induces minor delays, the flow may be managed with less than 75% participation.

# INTERNATIONAL CIVIL AVIATION ORGANIZATION



# ICAO MID

# MID REGION SIMPLIFIED PROCEDURE FOR AIR TRAFFIC MANAGEMENT COLLABORATIVE DECISION MAKING AND SHARING OF INFORMATION

MID ATM/CDM

Edition 0.5, Feb 2021

#### INTRODUCTION

1. The intention of this simplified CDM procedure is to provide effective process for air navigation service providers (ANSPs) in order to carry out cross-border coordination with their adjacent ANSPs taking into consideration the circumstances that would have impact on traffic flows. This includes going into a contingency situation or returning to normal operations.

2. The main objective of the procedures, however, is to provide a better collaborative platform for the coordination and management of traffic during the disruption caused by the COVID-19 Pandemic. These procedures would also support a smooth and less challenging return to normal operations. In this regard, the templates at Appendices A and B were developed to support coordination between adjacent area control centers (ACCs).

3. The procedures are most suitable for those States that have not implemented or established an ATFM structure yet; as well as in the ICAO Regions where no regional/sub-regional ATFM solutions had been implemented. The well-established regional or sub-regional ATFM solutions would normally ensure collaboration between their members, however, it is recognized that coordination with their adjacent States/Regions might remain a challenge.

Note 1: The procedure is not intended to replace in any form the guidance in Manual on Collaborative Air Traffic Flow Management (Doc 9971) or provisions in other ICAO documentation related to ATFM/CDM or Regional ATFM/CDM plans or guidance.

4. The procedure outlined in this document requires several layers of collaboration and coordination as follows:

- a) National Level.
- b) Cross border between adjacent States.
- c) Multi-States Collaboration (Optional).
- d) Regional. Which could be part of the contingency coordination teams (CCTs) framework or similar mechanism.

Note 2: Contingency Coordination Teams (CCTs) terminology utilized on these pages represent: contingency coordination teams, regional contingency groups, contingency and emergency response groups or any similar framework.

#### National Level

5. At National level, where no ATFM system is in place, a National Collaborative Decision Making (CDM) Committee should be established to coordinate the ATM issues (en-route and terminal). The Committee should be composed of representatives from all entities that have involvement/impact on ATM operations (ATS, MET, AIS, CNS, SAR, PANS-OPS, regulator, airspace users, airport operators, military authorities, etc.).

6. In cases where a State already have an established Committee or other mechanism is in place, measures should be taken to ensure that it addresses ATM operations-related issues and contingency planning as well as the optimization of airspace management.

7. The CDM Committee should hold daily coordination meetings/telecoms to address the operational

status and agree on the measures that should be implemented to mitigate the associated challenges.

8. A-CDM, at the airports where it is implemented, will facilitate the work of the CDM Committee, as well as for effective optimization of flight operations at the airports and relevant terminal airspaces.

9. An ATM/CDM Coordinator should be appointed to lead the communication between all stakeholders at national level, including airports, who will also act as the point of contact for cross-border coordination with the adjacent ANSPs/ACCs. It is recommended that the coordinator is an active/dynamic en-route air traffic controller/supervisor knowledgeable of the airspace with high level tactical skills, able to discuss, coordinate and explore solutions to traffic flows. Where an ATFM structure is in place, the ATFM Manager would play this role.

#### **Cross-border** Coordination

10. The relevant communication and exchange of operational information among stakeholders on a realtime basis forms the backbone of CDM. This exchange may be accomplished by a variety of means including telephone calls, web conferences, e-mail messages, and electronic data exchange including, but not limited to web page displays. The purpose of the information exchange is to increase stakeholder situational awareness, improve operational decision-making, and enhance the efficiency of the ATM system.

11. It is a significant advantage if a tool is in place to exchange information between the adjacent ACCs. Nevertheless, operational issues for discussion could be coordinated by emails and discussed via telephone. In addition, the use of web-conference applications should be considered, which improve the exchange/sharing of information through view-my-screen options.

12. It is recommended that the ATM/CDM Coordinators from adjacent States communicate together at least once daily on a suitable time for both parties that ensure all matters related to operations are addressed in a timely manner. Timing of daily teleconference should be based on either traffic distribution of associated shift changes.

#### Recommendation: daily telecom at 08:00 local time.

13. The objective of daily teleconferences between adjacent ACCs is mainly to address the operations outlook and any factor affecting normal operations so as to agree on ATM measures to overcome challenges impacting traffic flows and operational requirements agreed upon via the ATS Letters of Agreement (LoAs).

14. The sharing of information and coordination at national, cross-border and regional levels between stakeholders provides the following tangible and measurable operational benefits:

- reduction of unnecessary delays and airborne holding due to, better planning, increased situational awareness and solutions developed via the coordination process;
- reroute flights in collaboration with neighboring ANSPs, taking into account airspace user needs;
- fuel savings due to better-coordinated tactical air traffic management;
- communicating in a timely manner the impact of special events, contingency and crisis including weather, national disaster, disruption of services, etc.;
- advance planning for the events and for post-events recovery;

- top management kept briefed and informed; and
- optimized implementation of ATFM measures due to improved view of demand and capacity predictions.

15. The Table at **Appendix A** presents a simplified ATM/CDM Telecom Template to facilitate the daily discussions between adjacent ACCs or ATFM units during the COVID-19 Pandemic and preparation for the resumption of normal operations. A more detailed Template for teleconferences during normal situation (after the pandemic) is provided at **Appendix B**. The Table Templates would form the basis for the development of ATFM Daily Plans.

#### Multi States Conference Calls:

16. Instead of having one-to-one daily conferences, several States may decide to organize joint teleconferences to address the topics outlined in Appendices A or B. For better management of joint teleconferences, follow-up, monitoring and reporting, a lead State/ANSP would be nominated that will ensure communication between the States members of the joint teleconferences as well as communicating and reporting as deemed necessary to the relevant ICAO Regional Office/CCT.

### **Regional Level**

17. ICAO Regional Offices consolidate the inputs received from their relevant States or Group of States as well as those provided by the airspace users and share it as required for regional/inter-regional consideration through the CCT framework or any other mechanism for discussion and agreement on necessary ATM measures to mitigate the identified challenges.

18. Regional Offices organize periodic teleconferences, as deemed necessary, (preferably on weekly or biweekly basis) with States and Organizations concerned. During these regional discussions, the relevant ICAO State Letters as well as the matters reported by States and the challenges reported by airspace users should be addressed.

19. States should coordinate with their respective ICAO regional offices to provide, on a periodic basis, the measures undertaken with respect to COVID-19 Pandemic. Regional offices will follow-up in this regard.

20. The following websites provide supporting material on the APAC COVID-19 ATM/ATFM Status Update, EUROCONTROL Network Operating Plan-COVID-19 Business Continuity Plan and CANSO – Latin America and Caribbean Region COVID-10 Limitation Update, and should prove useful to all States/regions:

- APAC: <u>https://www.icao.int/APAC/Pages/COVID-19-BCP.aspx</u>
- EUR: <u>https://www.public.nm.eurocontrol.int/PUBPORTAL/gateway/spec/index.html</u>
- CANSO: <u>https://www.cadenaois.org/vpublic\_advisorynew.jsp</u>

Note 3. A State could be assigned as a Collection Point for a group of States to consolidate the updates/inputs and provide them to the accredited ICAO Regional Office.

21. Also reference is made to the following links of ICAO, CANSO, EASA, IATA and IFATCA related to COVID-19:

ICAO https://www.icao.int/safety/COVID-19OPS

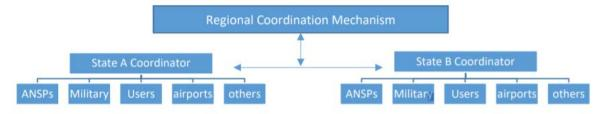
CANSO https://www.canso.org/covid-19-ensuring-continuity-ats-service-globally

EASA https://www.easa.europa.eu/the-agency/coronavirus-covid-19

IATA https://www.iata.org/en/programs/safety/health/diseases/government-measures-related-tocoronavirus

IFATCA https://www.ifatca.org/covid-19

22. The chart below illustrates the coordination process:



#### **Recovery Phase:**

23. In preparation for the recovery phase, adequate time for the gradual return of traffic should be anticipated taking into consideration the following:

- a) ATC capability to handle again an increased amount of traffic after the recess period. This includes the measures taken to ensure continued competency, qualifications and skills of air traffic controllers;
- b) status of aerodromes services/facilities and CNS/ATM infrastructure;
- c) availability of adequate number of ATC staff ready to handle the expected increase of traffic within the en-route and terminal airspaces considering the prevention measures that might be in place;
- d) availability of required air navigation services supporting ATM operations;
- e) agreement between adjacent States/ANSPs on necessary ATM measures/arrangements to be implemented to ensure a safe, smooth and orderly transition to that experienced prior to the COVID-19 Pandemic;
- f) development of regional transition plans for the resumption of normal operations in coordination with all regional stakeholders that should be based on the data provided by airlines and ANSPs:
  - i. airlines, through IATA regional offices, could use the template at **Appendix C** to provide their planned/forecasted flights for each FIR; and
  - ii. the excel sheet at **Appendix D** could be used by ANSPs to count the number of traffic at each entry/exit point to provide a better picture on the hourly distribution of traffic. Also the sheet could be beneficial for determining the impact of rerouting traffic through comparison between the situation before and after a crisis or the implementation of ATM measures.

Also reference is made to the following link to CANSO guidance related to ATFM and A-CDM and a regional cross-border initiative:

https://www.canso.org/implementing-air-traffic-flow-management-and-collaborative-decision-making

https://www.canso.org/guidelines-airport-collaborative-decision-making-cdm-key-performance-measures

https://www.cadenaois.org/index.html

# APPENDIX A

# Template for Daily Teleconferences between States/ANSPs during COVID-19

	Telecom.	Ref.	Date	Action/Remark
1	Covering period (date and time)	From:	То:	i.e. coming 12h, 24h, 5, 7 days
2	Between State/ANSPs	State/ANSP A: [title] [Coordinator name] [email] [Telephone/mobile]	State/ANSP B: [title] [Coordinator name] [email] [Telephone/mobile]	
3	Greetings			
4	Brief Overview of the situation			
5	Describe the measures planned/implemented due COVID-19 and/or any changes to these measures that may have impact on traffic flow during the coming period. Consider airlines reported challenges/requirements			
6	Aerodromes specific issues affecting capacity such as VIP movements, special flights, infrastructure, weather, etc.			
7	En-route specific issues such ATM restrictions, Military operations, weather, status of CNS/ATM infrastructure, etc.			
8	Changes to Coordination Processes/Communication			
	Preparation to the normalized situation: a) ANSP readiness b) Measures required during transition period			
9	c) Inputs from airlines			
	d) Inputs from CCTs			
	e) Common Date of implementation and publication of NOTAM f) other			
10	Other topics of mutual interest			
11	Required follow-up actions till next telecom			
12	Agreement what and who will report any relevant information or decisions to the relevant ICAO Regional Office and/or CCT			
13	Summary			

# APPENDIX B

# Template for Daily Teleconferences between Adjacent ACCs or ATFM units

	Telecom #.			
1	Covering period (date and time)	From:	То:	<i>i.e. coming 12h, 24h, 5, 7 days</i>
2	Between State/ANSPs	State/ANSP A: [title] [Coordinator name] [email] [Telephone/mobile]	State/ANSP B: [title] [Coordinator name] [email] [Telephone/mobile]	
3	Greetings			
4	Brief Overview of the situation			
	Describe the issues that may have impact on traffic flow during the coming period:			
	a) Weather: current or forecasted weather that would have impact on en-route or aerodrome operations such as reduced visibility, hurricanes, sandstorms, turbulence, thunderstorm activities, volcanic ash, etc.			
5	<ul> <li>b) Infrastructure (NAVAID outage, GNSS signal interference, planned maintenance, radar outage, direct COM issues, etc.) NOTAMed or planned to take place.</li> </ul>			
	c) Military activities			
	d) VIP movements			
	e) Special events			
	f) Pandemic-related issues			
	g) Others			

	Aerodromes issues	
	a) Airport capacity	
6	b) Projected terminal demand;	
	<ul> <li>c) Anticipated ATFM measures (MDI, MIT, GSt, GDP, MINIT, etc.)</li> </ul>	<i>Refer to Doc 9971</i> <i>Chap 4 Section 4.5</i>
	d) Other	
	En-route issues	
	a) Airspace capacity (Sector capacity)	
	<ul> <li>b) Changes to traffic flow with highlight on relevant Entry/Exist Points.</li> </ul>	
7	c) ATS Routes status (available, closed, CDR, DCTs, etc.)	
	d) Anticipated ATFM measures (MDI, MIT, MINIT, Re-route, etc.)	<i>Refer to Doc 9971</i> <i>Chap 4 Section 4.5</i>
	e) Other	
	Coordination Process/Communication	
8	a) Discuss changes to way of communication and exchange of info and coordination, of traffic between the 2 ATS units, if any. This would include, Direct Speech, OLDI/AIDC, AFTN Messages, etc.	
0	b) Transfer of control points	
	c) Flight level restrictions at entry/exit points	
	<ul> <li>d) Expected frequency changes in case of Sector opening/closure or combining sectors.</li> </ul>	
	e) Other	
9	Other topics of mutual interest	
10	Required follow-up actions till next telecom	
11	Agreement what and who will report any relevant information or	
12	decisions to the relevant ICAO Regional Office and/or CCT Summary	
	~ • • • • • • • • • • • • • • • • • • •	

# APPENDIX C

# Template for Daily traffic demand between Airspace users and ANSPs

								Oper	ating	Days			F	R1-FR	2	FI	R2-FR	3	F	R3-FR	4	FR	4-FR5	j	lase	
N	Flt No.	DEP	ARR	ETD	ETA	Sundays	Mondays	Tuesdays	Wednesdays	Thursdays	Fridays	Saturdays	WP/Fix	Time	FL	Priority/phase	Remarks									
1																										
2																										
3																										
4																										
5																										
6																										
7																										
8																										
9																										
10																										
11																										
12																										
13																										
14																										
15																										
16																										
17																										

# APPENDIX D

# Hourly Distribution of traffic on Entry/Exit points FIR

ſ		Declared Capacity:	Defined number of traffic that could be accepted on each point taking into consideration the available FLs, separation, ATCO workload, airspace complexity, etc.
	Note	No. of traffic:	Based on inputs received form airlines or FPLs (Appendix C)
		The spreadsheet coul	d also be used to analysis the distribution of traffic and impact of rerouted traffic due to contingency situation.
		% columns and Total	column are formulas based for automatic calculation

				0:00z			1:00z	
No.	Way Points	E=Entry X=Exit B=both	Declared Capacity	No. of Traffic	%	Declared Capacity	No. of Traffic	%
1								
2								
3								
4								
5								
6								
7								
8								
9								

## MIDANPIRG/18 & RASG-MID/8-PPT/28 Appendix C

# ACTION PLAN FOR IMPLEMENTATION OF ATFM IN THE MID REGION

Key Activities		Action	Target date	Deliverable	Champion	Supported	Status /
Key Activities	No	Description	Target date	Denverable	Champion	by	RMK
Key Activity 1	1.1	Recommending the best Scenario for a regional ATFM framework	20 Mar 2019	Recommendation	ATFM TF/2 meeting		Completed
Agreement on	1.2	Presentation to the ACAO ANC/40	21 Mar 2019	Support	ACAO		Completed
the ATFM Regional	1.3	Preparing a Working Paper to MIDANPIRG/17	30 Mar 2019	WP	Secretariat	Chairman	Completed
Framework	1.4	Agreement on the regional ATFM framework by MIDANPIRG	18 Apr 2019	MIDANPIRG Conclusion	MIDANPIRG/17	Secretariat	Completed
	1.5	Presentation to the ACAO Executive Council	28-29 Apr 2019	For support	ACAO		Completed
	1.6	Notifying States about MIDANPIRG/17 Conclusion and that the development of ATFM CONOPS started	30 Apr 2019	State Letter	ICAO	Chairman	Completed
Key Activity 2	2.1	Review of the CONOPS V0.1 during ATFM TF/3	12 Jan 2020	ATFM CONOPS draft V0.1	ATFM TF/3		Completed
Development of CONOPS	2.2	Further review V0.1 and develop V0.2 for presentation to the ATFM TF/4	20 Feb 2020	ATFM CONOPS draft V0.2	ATFM Core Team		Completed
	2.3	Review V0.2 by the ATFM TF/4	20 Sep 2020	ATFM CONOPS draft V0.2			Completed
	2.4	Presentation to ACAO ANC	28 Sep 2020	For Info and Support	ACAO		Completed
	2.5	Development of the CONOPS draft V0.3	20 Oct 2020	Chairperson and Secretariat			Completed
	2.6	Circulate the MID ATFM CONOPS draft V0.3 to ATFM TF members	20 Oct 2020	email to TF members for final comments	Secretariat	ACAO	Completed
	2.7	Feedback form Task Force members on the MID ATFM CONOPS draft V 0.3	31 Oct 2020	Feedback/comments	Task Force members		Completed
	2.8	Presentation of MID ATFM CONOPS draft V0.3 to ATM SG/6 for review	9 Nov 2020	Consolidated version of ATFM CONOPS V0.3	Chairman and Secretariat	ATFM Core Team	Completed
	2.9	Endorsement of the MID ATFM CONOPS V1.0 by MIDANPIRG/18	Feb 2021	ATFM CONOPS V1.0	MIDANPIRG/18		
	2.10		Mar 2021	State Letter	ICAO MID		
	2.11	Presentation to ACAO Executive Council	May 2021	For Info and Support	ACAO		

## MIDANPIRG/18 & RASG-MID/8-PPT/28 Appendix C

C-2

Key Activities		Action	Target date	Deliverable	Champion	Supported	Status /
	No	Description			<b>F</b>	by	RMK
Key Activity 3 Development of ATFM Regional	3.1	Development of ATFM Regional Framework and Common Operating Procedures initial draft V0.1 to be presented to the ATM SG/6	1 Nov 2020	ATFM Regional Framework and Common Operating Procedures initial draft V0.1	Chairperson and Secretariat		On going
Framework and Common Operating Procedures	3.2	Circulation of the ATFM Regional Framework and Common Operating Procedures initial draft V0.1 to ATFM TF members	15 Nov 2020	email to ATFM TF members for comments	Secretariat		On going
	3.3	Feedback form Task Force members on ATFM Regional Framework and Common Operating Procedures initial draft V0.1	15 Dec 2020	Feedback/comments			
	3.4	<ul> <li>Development of:</li> <li>ATFM Regional Framework draft V0.2,</li> <li>ATFM Common Operating Procedures draft V0.2.</li> </ul>	Jan 2021 Feb 2021	-ATFM Regional Framework draft V0.2, -ATFM Common Operating Procedures draft V0.2.	ATFM Core Team	Volunteers (States/ ANSPs/ ORGs)	
	3.5	<ul> <li>Presentation to ATFM TF/5 VTC of:</li> <li>ATFM Regional Framework draft V0.3,</li> <li>ATFM Common Operating Procedures draft V0.3.</li> </ul>	Apr 2021	-ATFM Regional Framework draft V0.3, -ATFM Common Operating Procedures draft V0.3.	ATFM TF/5 Virtual meeting		
	3.6	Presentation to ACAO ANC	Mar 2021	For Info and Support	ACAO		
	3.7	<ul> <li>Circulation of the:</li> <li>ATFM Regional Framework draft V0.3,</li> <li>ATFM Common Operating Procedures draft V0.3.</li> <li>to ATFM TF members.</li> </ul>	May 2021	email to ATFM TF members	ICAO	ACAO	
	3.8	Feedback on V0.3.	July 2021	Feedback/comments	ATFM TF members		
	3.9	Consolidation of: - ATFM Regional Framework draft V0.4,	Nov 2021	Consolidated version of Draft ATFM Regional Framework and draft	Chairman and Secretariat	Chairman ATFM Core Team	

C	2
U	-3

Key Activities -	Action		Target date	Deliverable	Champion	Supported	Status /
	No	Description	1 al get uate	Denverable	Champion	by	RMK
		- ATFM Common Operating Procedures draft V0.4. for presentation to ATM SG meeting.		Common Operating Procedures			
	3.10	Presentation to ACAO Executive Council.	Dec 2021	For Info and Support	ACAO		
	3.11	Endorsement of MID ATFM Regional Framework and Common Operating Procedures V1.0 by MIDANPIRG/19	Q1 2022	ATFM Regional Framework and Common Operating Procedures V1.0	MIDANPIRG/19		
	3.12	Circulation of the endorsed versions of CONOPS, Regional Framework and Common Operating Procedures and posting on the ICAO MID Website.	Q1 2022	State Letter	ICAO	ACAO	
	3.13	Presentation to ACAO Executive Council	May 2022	For Info and Support	ACAO		
Key Activity 4	4.1	Development of MID ATM/CDM	9 Nov 2020	MID ATM/CDM	Chairperson and Secretariat		On going
Implementation of ATFM in the MID Region	4.2	Teleconferences between concerned stakeholders to exchange ATM related info	Q1 2021	Teleconferences to exchange info	ICAO MID	States - ORGs	
	4.3	Implementation of the MID ATFM Regional Framework and Common Operating Procedures	Cont.	Implementation roadmap	States		
	4.4	Implementation of ATFM framework at national level	Cont.	National ATFM framework	States		
Key Activity 5	5.1	Post implementation review	Each 3 months	Post Implementation review	ATFM Core Team		
Post Implementation Review of the	5.2	Improvement of the ATFM Regional Framework and Common Operating Procedures	TBD 2022	Proposal for improved ATFM Regional Framework and Common Operating	ATFM TF	ATFM Core Team	

# MIDANPIRG/18 & RASG-MID/8-PPT/28 Appendix C

Key Activities	Action		Taugat data	Deliverable	Champion	Supported	Status /
	No	Description	Target date	Denverable	Champion	by	RMK
MID ATFM				Procedures			
Regional Framework	5.3	Review and continuous improvement of the ATFM Implementation in the MID Region with consideration of establishment of centralized ATFM system for the MID Region	TBD	Continuous improvement	ATFM TF	ATFM Core Team	
Key Activity 6 Training and raising awareness related to ATFM	6.1	Development of National ATFM Implementation Plan and Training Programme Template for qualifying ATFM Specialist	TBD 2021	Training Programme Template for ATFM Specialist	ATFM TF / ATFM Core Team		
	6.2	Development of working arrangement for the ATFM Visits to States that would include ATFM Workshop and/or training courses	TBD 2021	working arrangement for the ATFM Visits	ATFM TF / ATFM Core Team		
	6.3	Organizing an ATFM Workshop with the planned A-CDM Workshop	21-23 Oct 2019	A-CDM/ATFM Workshop	ICAO/ACAO	ATFM TF	Completed
	6.4	Organizing of ATFM Workshop/Training Courses	TBD 2021	ATFM Training Courses	ICAO/ACAO	TBD	
	6.5	Conduct ATFM Support visits to States	TBD 2021	ATFM Support visits	ATFM support Team	TBD	
	6.6	Conduct familiarization visits/webinars of ICAO ATM/CDM CADENA, Singapore, India, EUROCONTROL, FAA, etc.	TBD	ATFM Familiarization Visits	ACAO ICAO		

- END -