

## Airport & Air Navigation Charges Workshop (Rabat, Morocco 27-28 November 2018)



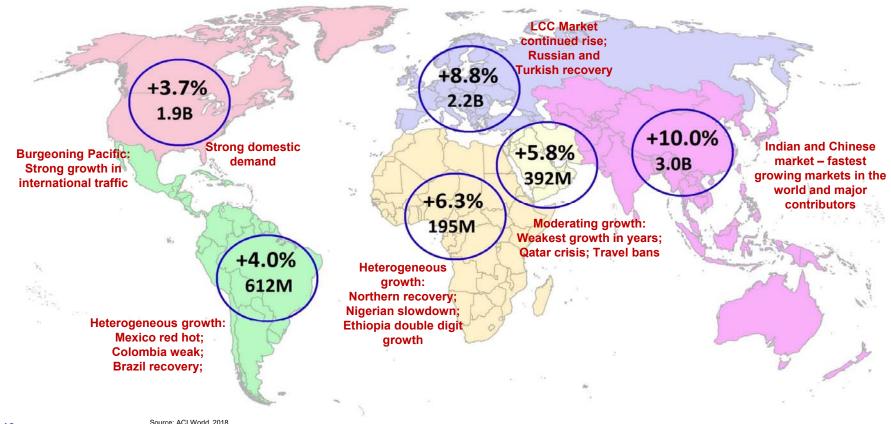
#### **Outline**

- 2017 passenger traffic volumes and growth rates
- Past and future contributions to growth in the MENA region.
- Medium and long-term forecasts
- Economic impact of the industry





#### Global passenger traffic 2017: 8.3B (+7.5%)



December 18 Source: ACI World, 2018



#### **MENA** passenger traffic 2017: 464 M (+6.4%)

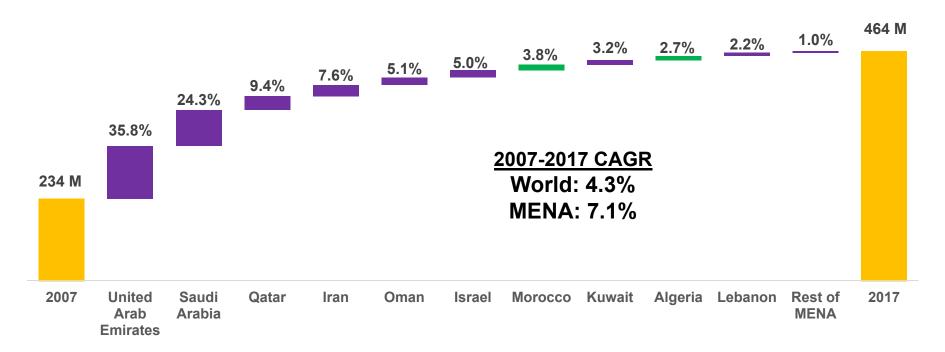
North Africa:
72 M, 9.2%

NORTH AFRICA

Rest of Africa:
123 M, 4.5%



## Contribution to MENA passenger traffic by major country share (2007-2017 compounded annual growth)

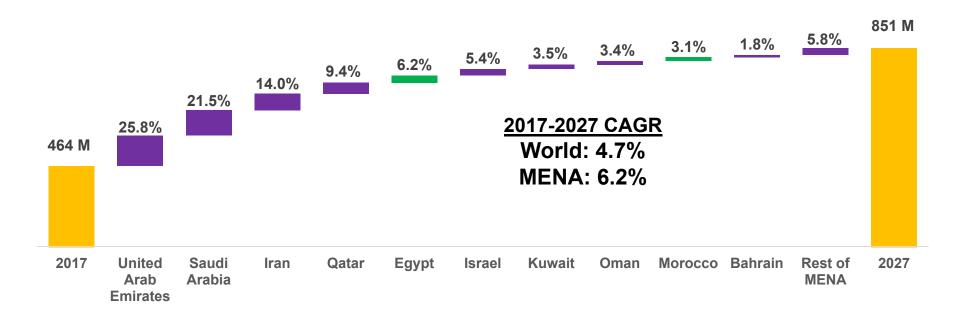


December 18

5

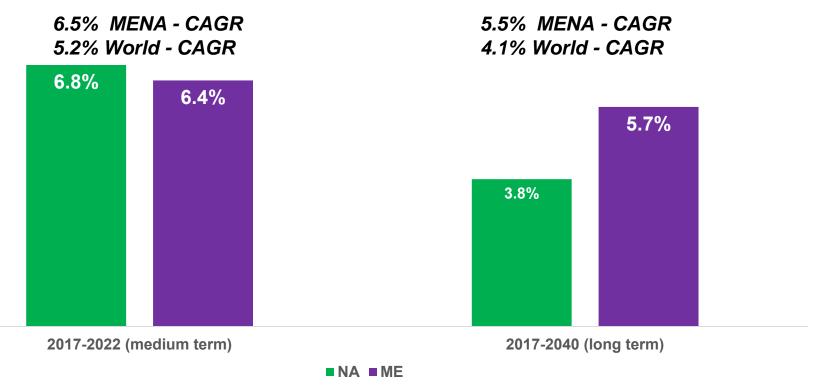


## Forecasted contribution to MENA passenger traffic by major country share (2017-2027 compounded annual growth)





# Medium-term and long-term forecasts for North Africa (NA) and the Middle East (ME) passenger traffic (CAGRs)

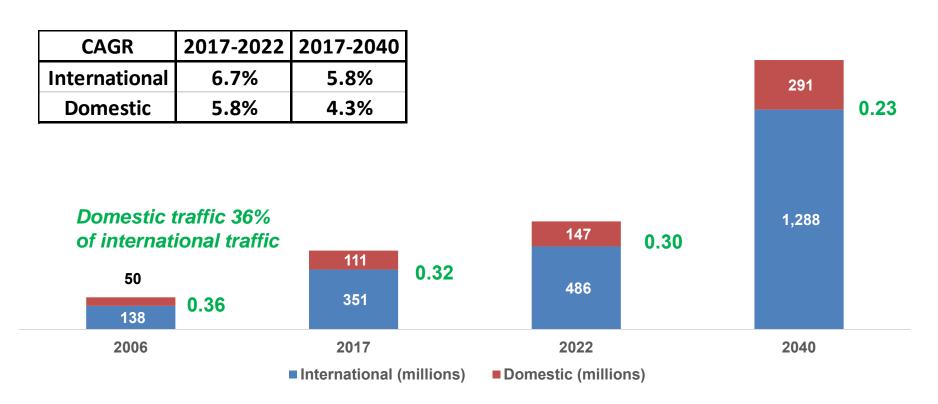


7



#### **MENA:** domestic to international pax ratio

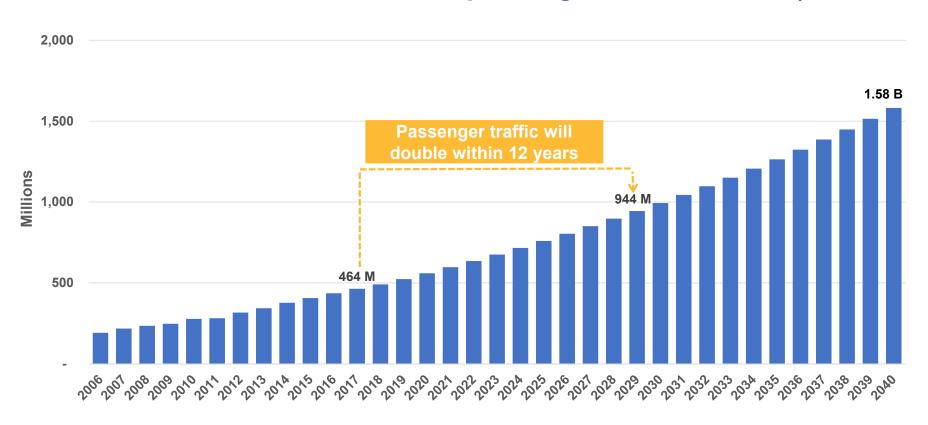
8





#### Forecasted passenger traffic – MENA (2006-2040)

9





#### **Need for infrastructure investment**

#### Airside projects:

- New runways or widening/lengthening existing ones
- Apron space to expand aircraft parking capacity

#### **Landside Projects:**

- Expanding capacity of passenger terminals
- Improving access to terminals through parking facilities or rail stations

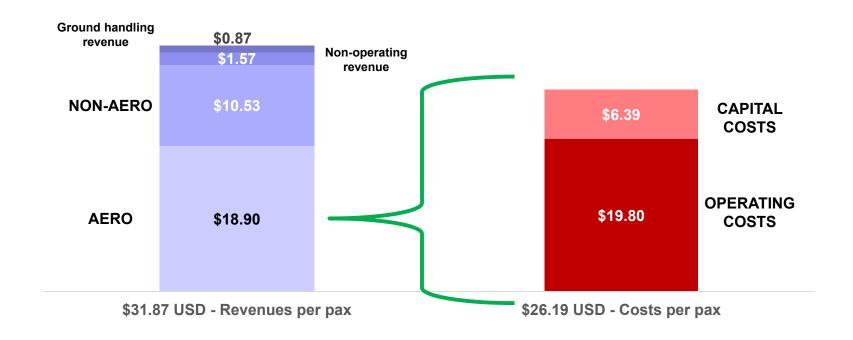
### Capital Expenditure per pax - MENA versus World (2016)



10



#### Revenues and cost per pax in MENA (2016)

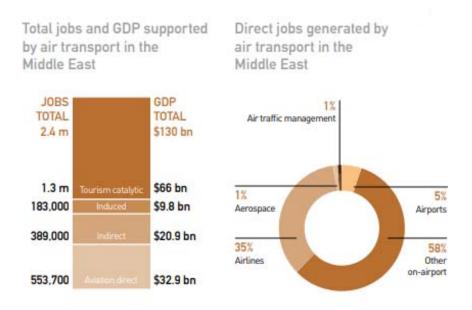


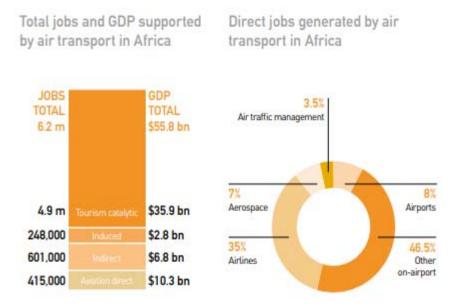
December 18 11



#### **Economic contribution of the industry**

- More than 400,000 jobs directly generated on airport sites in MENA
- The total GDP contribution of the industry reaches more than USD 23 Billion in the region





12

Source: ATAG, Aviation: Benefits Beyond Borders (2018)





December 18

13