



# DEVELOPMENT OF STATE SAFETY PROGRAMME (SSP) IN UAE

Capt. Nasir Iqbal



### SSP DEVELOPMENT

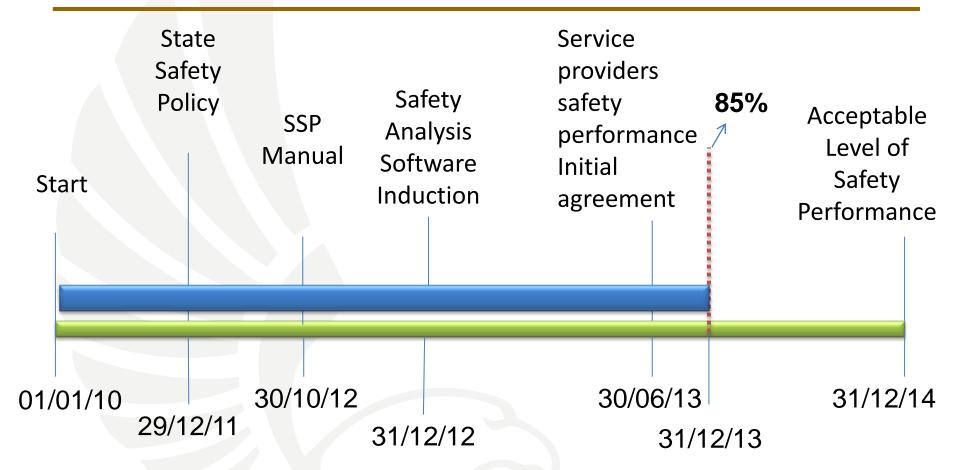


- Development Started in 2010
- Phased Approach
- Elevated to "Project Status" in 2011 monitored by PMO
- Project completion Date 31 Dec 2014



#### STATE SAFETY PROGRAM







### **SSP COMPONENTS**



- State Safety Policy and Objectives
- State Safety Risk Management
- State Safety Assurance
- State Safety Promotion



# STATE SAFETY POLICY & OBJECTIVES



- 1.1 State Safety Legislative Framework
  - CALs and CARs Established
  - State Safety Policy Developed in 2011
  - Search & Rescue Regulations Completed in 2012
    - Certification of SAR Service Providers added in 2013
    - Operations shared between UAE Defence Forces & Dubai Police
    - UAE National Centre for SAR Under UAE Supreme Council for National Security
    - Certification/Over-Sight/Audit GCAA
  - Mechanism for Periodic Review of regulations— PRP Departments



# STATE SAFETY POLICY & OBJECTIVES



- 1.2 State Safety Responsibilities and Accountabilities
  - H.E. the DG of GCAA is Accountable Manager
  - SSP Gap Analysis 2010
  - SSP Implementation Plan upgraded to Project in 2011
  - Development being monitored by PMO
  - Safety Management Panel (SMP) 2011
  - SMP upgraded to Safety Management Committee (SMC) -2012
  - SSP Manual 2012
  - SSP Interdepartmental Procedure Manual 2013



# STATE SAFETY POLICY & OBJECTIVES



- 1.3 Accident and Incident Investigation
  - GCAA AAIS An Independent Sector in GCAA
- 1.4 UAE Enforcement Standard
  - Enforcement Standard Established in 2013
  - Non Punitive



# STATE SAFETY RISK MANAGEMENT



- 2.1 Safety Requirements for Service Provider's SMS
  - CAR Part X issued in 2010
  - CAAP 50 Published as Guidance Material
  - CAR Part X revision in process as part of periodic review



# STATE SAFETY RISK MANAGEMENT



- 2.2 Agreement on Service Providers Safety Performance
  - SPM Model developed in 2012
    - Enhancement of ICAO guidelines as per SMM 9859



## FOUNDATIONS OF GCAA SPM



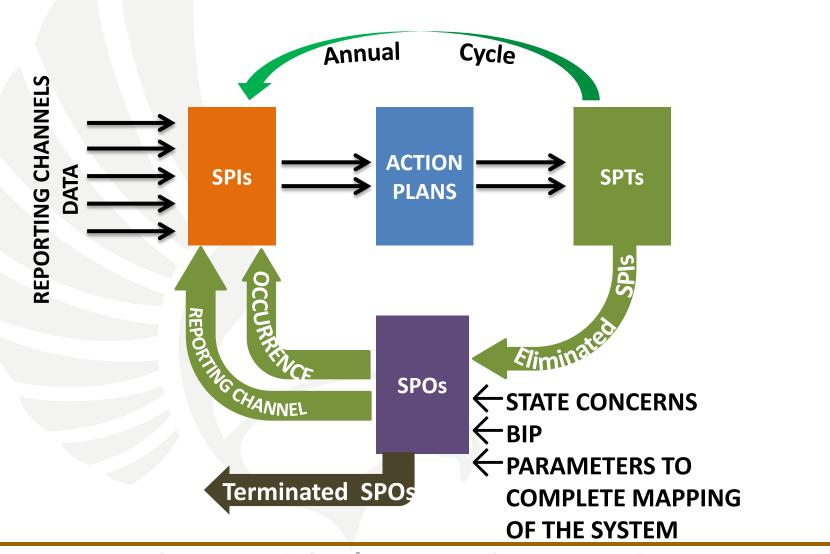
- Safety Performance Indicators (SPIs)
- Safety Performance Targets (SPTs)
- Safety Performance Objectives (SPOs)
- Action Plans





### **GCAA SPM MODEL**







# INITIAL INDUSTRY ENGAGEMENT







### **SPM DEVELOPMENT**



National Seminars : 02

Workshops held : 27

• Follow up meetings : 90+

• Inspector Trainings : 06

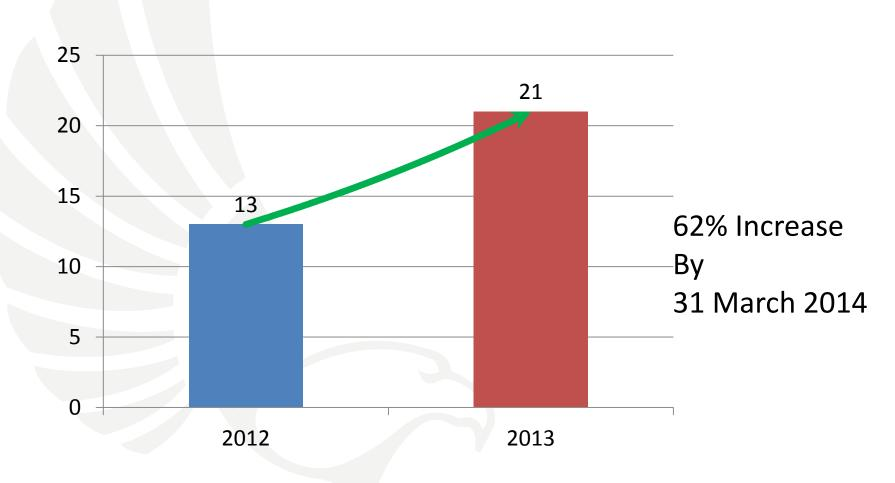
• Guidance Material : 2 + 1





## SPM IMPLEMENTATION IN UAE

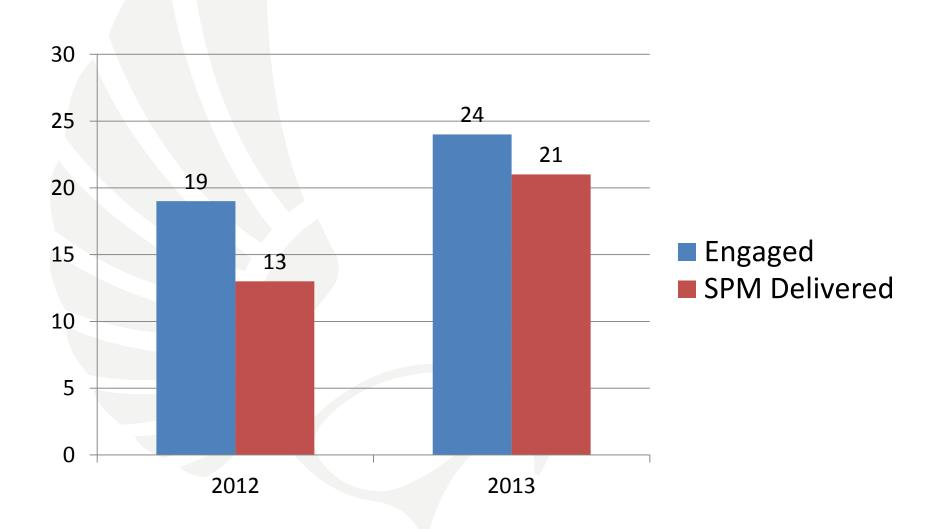






### **SPM DEVELOPMENT**

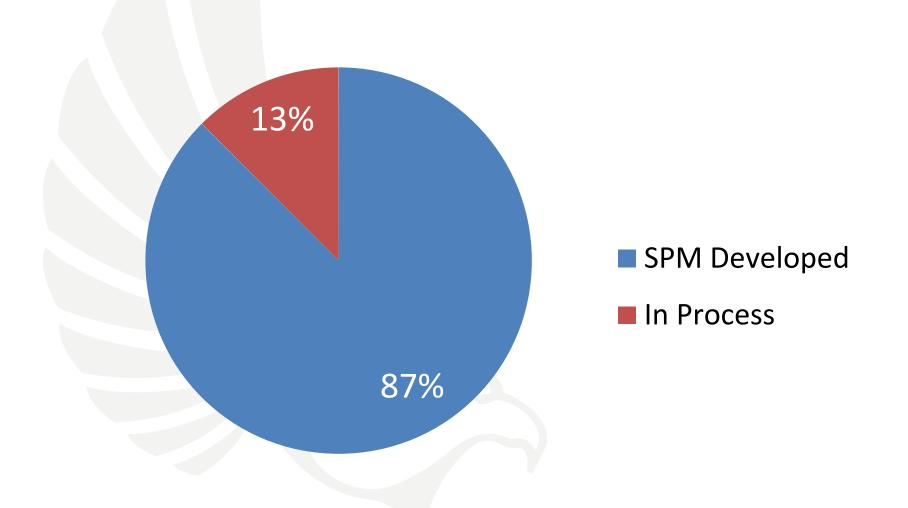






# SPM DEVELOPMENT THROUGH GCAA MODEL







# STATE SAFETY RISK MANAGEMENT



- 2.2 Agreement on Service Providers Safety Performance
  - Industry education/ Assistance Continues
  - Achievement being monitored by PMO
  - 2<sup>nd</sup> Cycle in process
     Completion by Jun 2014
  - Soft ALoSPJune 2014
  - Initial ALoSP31 Dec 2014



#### STATE SAFETY ASSURANCE



- 3.1 Safety Oversight
  - Annual Oversight Plan
  - Q Pulse for Audit Management
  - SMS Audit Criteria established in 2012
  - SMS Audits Completed by 2013
  - Detailed SMS Audit criteria development in process
  - SPMs incorporated in SMS Audits 2014



#### STATE SAFETY ASSURANCE



- 3.2 Safety Data Collection, Analysis & Exchange
  - SDCPS
    - ROSI 2010
    - VORSY 2012
    - RODGO/ROSB 2013
  - On line Reporting systems Investigations/Inquiry
  - Data Analysis 2013
  - Safety Information Protection Law In process
  - Accident & Incident reporting to ICAO In Place
  - Data Sharing & Information Exchange Development in process
  - ALoSP 31 Dec 2014



#### **ROSI DATA**



PERIOD

1 JAN 2010 - 31 DEC 2013

- TOTAL - 15193

OPS ROSI (AOAW)
 5469

ANA ROSI (ATC, AOP, BWI)9724

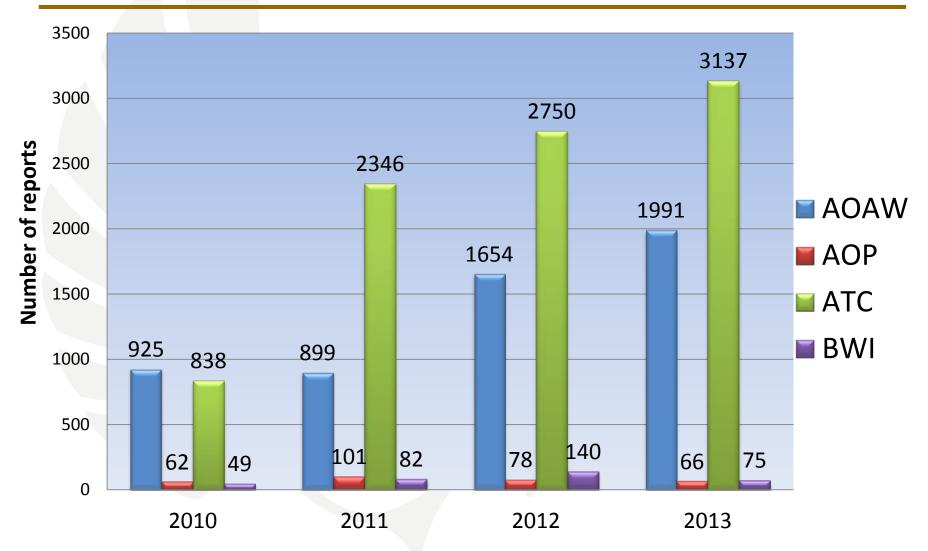


**ROSI - Aircraft Operations & Airworthiness** 



### **ANNUAL ROSI DATA**

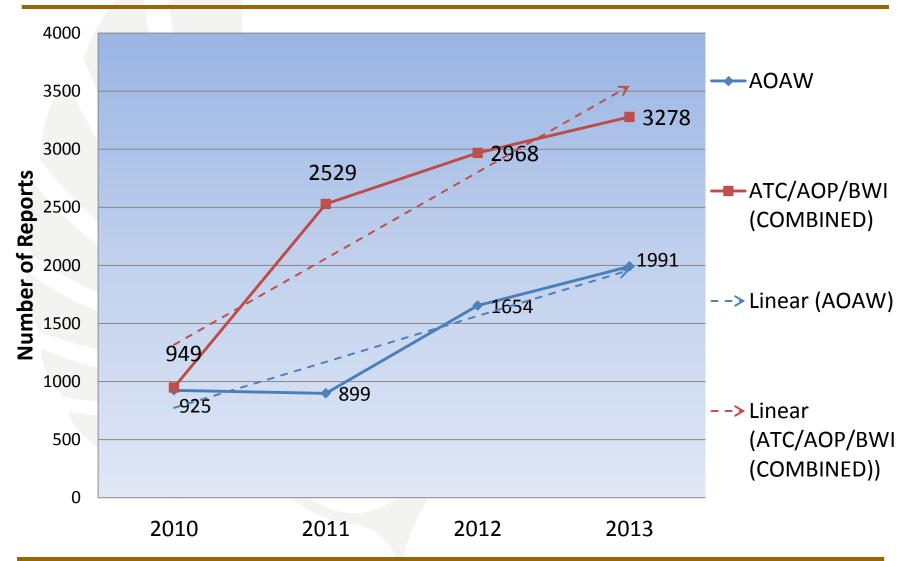






### **ANNUAL ROSI STATISTICS**







### SAFETY DATA ANALYSIS



## **Analysis**

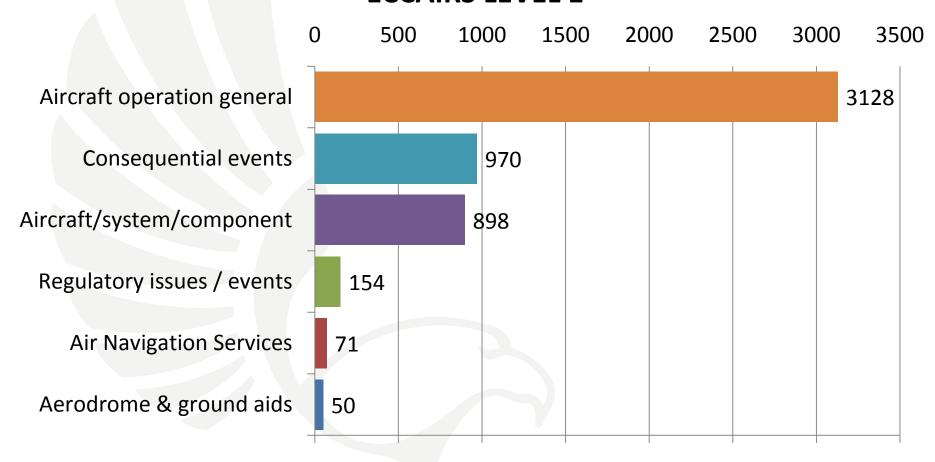
- a. <u>Exploratory data analysis (EDA)</u>: Analyzing data sets to summarize their main characteristics
- b. <u>Descriptive statistics</u>: Quantitatively describing the main features of a collection of information



# OPS ROSI DATA ANALYSIS - QLIKVIEW



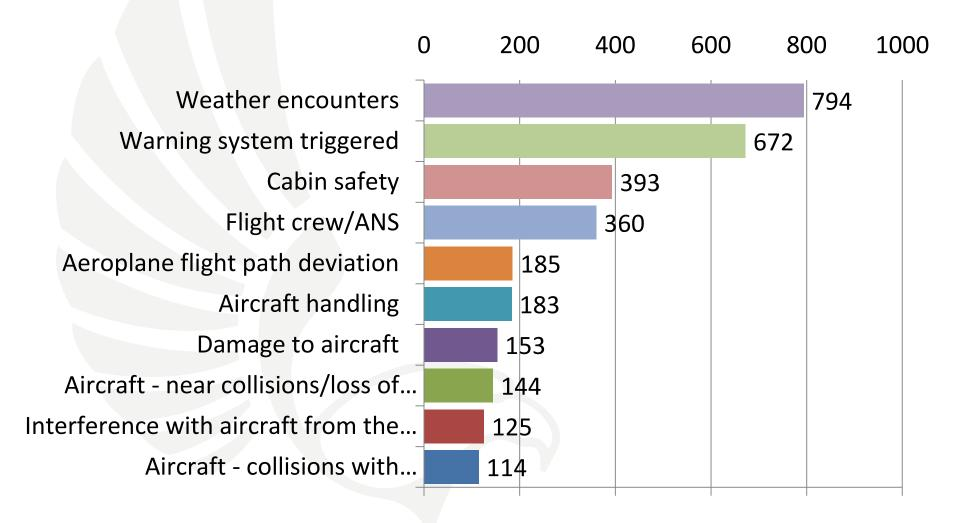
#### **ECCAIRS LEVEL 1**





# AIRCRAFT OPERATIONS LEVEL 2









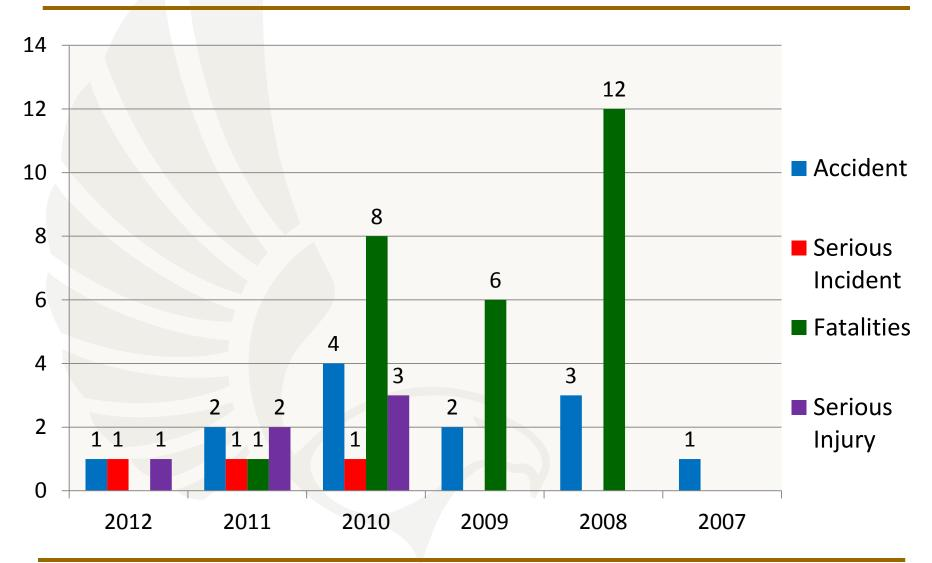
# SUPPORTING INFORMAITON FOR SAFETY ISSUE SELECTION PROCESS





# ACCIDENTS STATISTICS AAIS







# ACCIDENTS STATISTICS AAIS

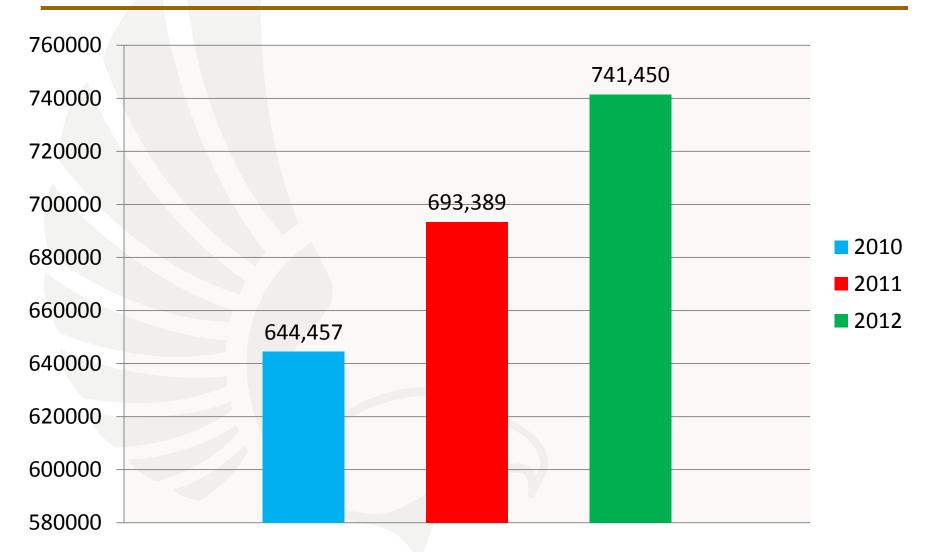


Year	Category	Accident	Serious Incident	Incident	Fatalities	Serious Injury
2012		1	1			1
2011		2	1		1	2
2010		4	1	2	8	3
2009		2		5	6	
2008		3		2	12	
2007		1		1		
Total		13	3	10	27	6



# TOTAL FLIGHT MOVEMENT DATA - SZC

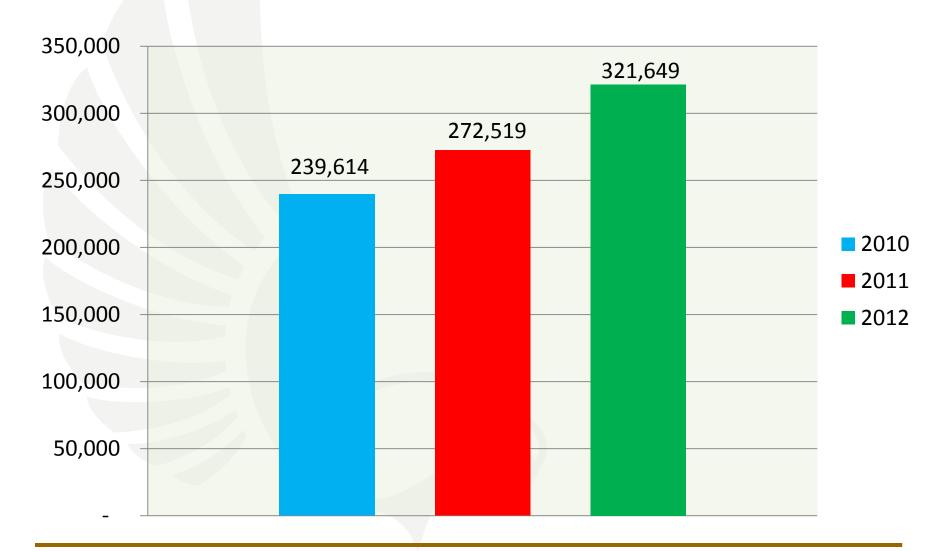






# UAE AIRCRAFT FLIGHT MOVEMENT DATA - SZC









#### **RISK ASSESSMENTS**



#### STATE LEVEL

- Airprox & Level Bust Jul 13
- Inflight Injuries due turbulence Nov 13
- ROSI Stat Reports
- Annual Report











# VOLUNTARY OCCURRENCE REPORTING SYSTEM



# UNITED ARAB EMIRATES GENERAL CIVIL AVIATION AUTHORITY







# VOLUNTARY REPORTING SYSTEM (VORSY)



#### Launched 2012

## Objective

- To capture hazards, incidents and errors which may not have been reported through mandatory reporting system
- Voluntary System
- Confidential

## **VORSY Reports**

- 2012 20
- 2013 36
- 2014 04 (till 31 Jan 2014)





#### STATE SAFETY ASSURANCE



- 3.3 Safety Data Driven Targeting of Oversight of Areas of Greater Concern or Need
  - Initiated in 2013
  - Organization Risk Profiling Criteria 2013
    - Developed from ICAO guidelines for UAE Air Operators



### STATE SAFETY PROMOTION



- 4.1 Internal Training, Communication and Dissemination of Safety Information
- 4.2 External Training, Communication and Dissemination of Safety Information
- Ongoing & Continuous Process/Program
  - Conferences
  - Seminars
  - Workshops
  - Newsletters
  - Promotional Materials



### SSP & SMS



