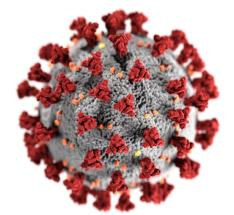


# **COVID-19 Pandemic**

Epidemiological Situation as of 4 June 2021

Dr. Mohammed Abdulaziz Head of Surveillance & Disease Intelligence Africa CDC

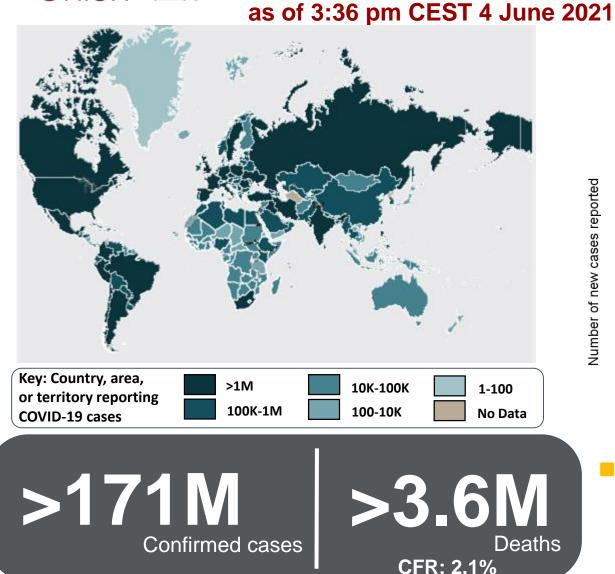




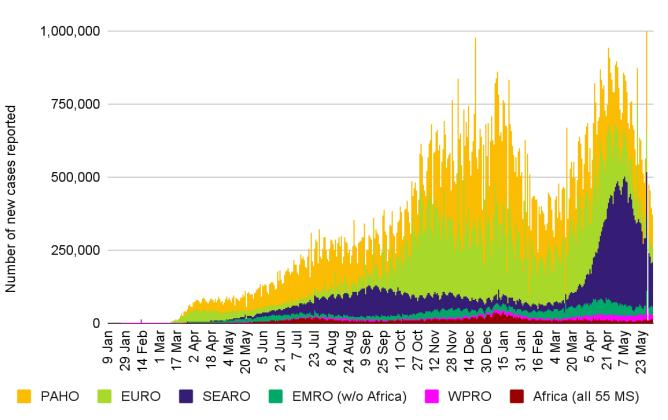


# **Global COVID-19 Situation**





New COVID-19 cases reported daily globally by WHO region from 9 January 2020 - 4 June 2021

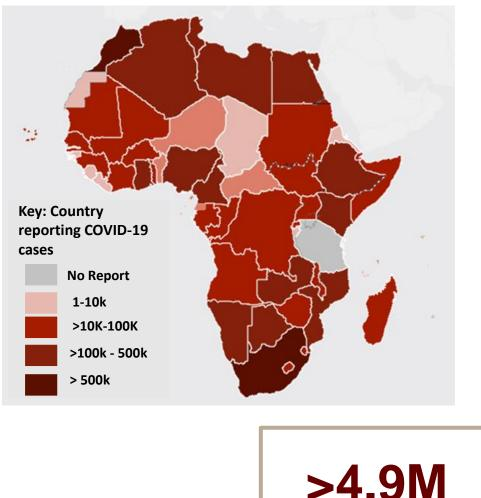


\*Global numbers are taken from the latest WHO sitrep and dashboard: <u>https://www.who.int/emergencies/diseases/novel-coronavirus-</u> 2019/situation-reports; https://covid19.who.int/

# **COVID-19 Situation in Africa**

as of 5 June 2021, 9am EAT

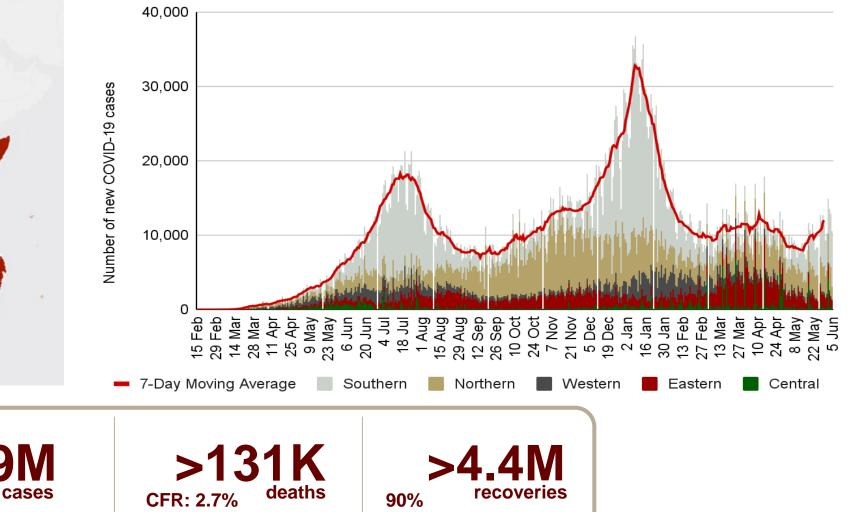




African

Union

New COVID-19 cases\* reported in Africa daily by AU Region from 15 February 2020 – 5 June 2021



\*Africa numbers are taken from official RCC and Member State reports.



Region	New* Epi Week 21: 24 - 30 May 2021			Cumulative 5 June 2021 9am			
	New* Cases	New* Deaths	New* Recoveries	Total Cases	Total Deaths	Cumulative CFR (%)	Total Recoveries
TOTAL	74,663	1,934	65,636	4,901,043	131,971	2.7	4,429,209
Central	2,375	19	2,896	179,586	2,805	1.56	162,003
Eastern	10,445	287	20,523	659,091	12,967	1.97	554,854
Northern	23,375	795	15,902	1,477,230	44,623	3.02	1,295,913
Southern	35,995	801	22,652	2,110,067	65,279	3.09	1,960,107
Western	2,473	32	3,663	475,069	6,297	1.33	456,332



## as of 5 June 2021, 9am EAT

Region	New* 4 June 2021			Cumulative 5 June 2021 6pm			
	New* Cases	New* Deaths	New* Recoveries	Total Cases	Total Deaths	Cumulative CFR (%)	Total Recoveries
TOTAL	10,604	258	10,262	4,901,043	131,971	2.7	4,429,209
Central	186	0	4	179,586	2,805	1.56	162,003
Eastern	944	32	1,446	659,091	12,967	1.97	554,854
Northern	1,649	126	3,102	1,477,230	44,623	3.02	1,295,913
Southern	7,540	80	2,795	2,110,067	65,279	3.09	1,960,107
Western	285	20	2,915	475,069	6,297	1.33	456,332



# New COVID-19 cases\* reported/1 million population per day by AU Member State



Epi week 21 (24 - 30 May 2021)

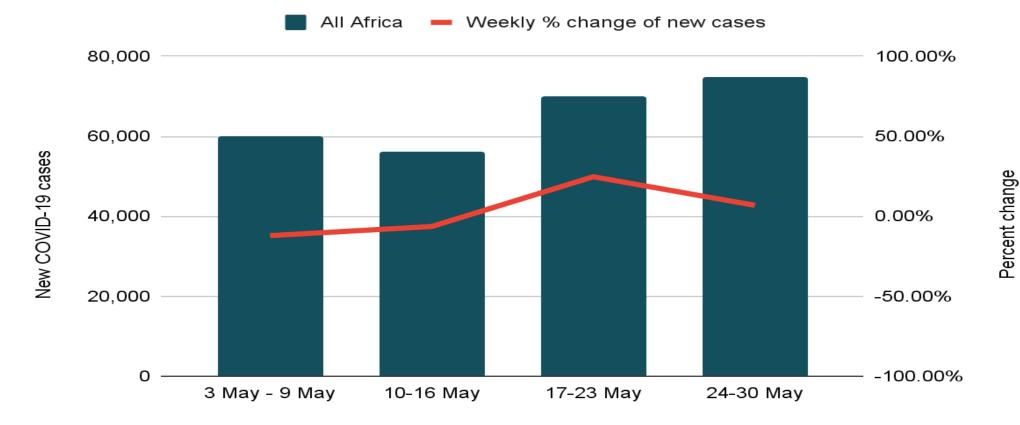


122

\*cases/1,000,000 population as reported from official RCC and Member State reports.





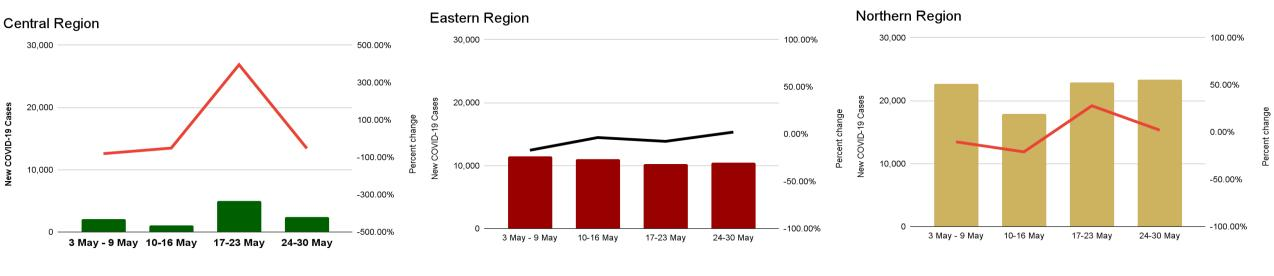


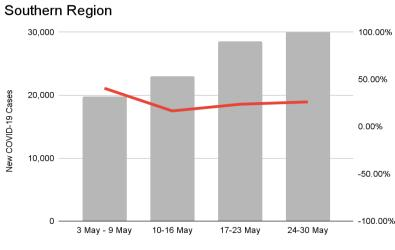
Week

**3% average increase** in the number of new cases reported by week over the last 4 weeks

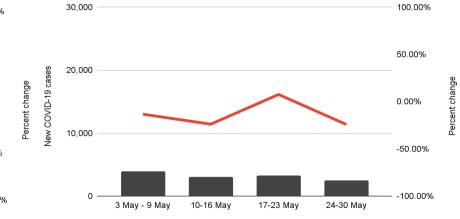


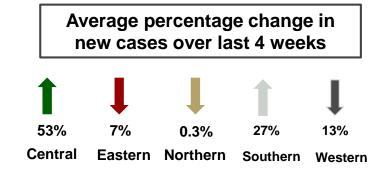
## Percentage change of new COVID-19 cases in Africa by week and region\* Epi week 18 - 21 (3 - 30 May 2021)





#### Western Region





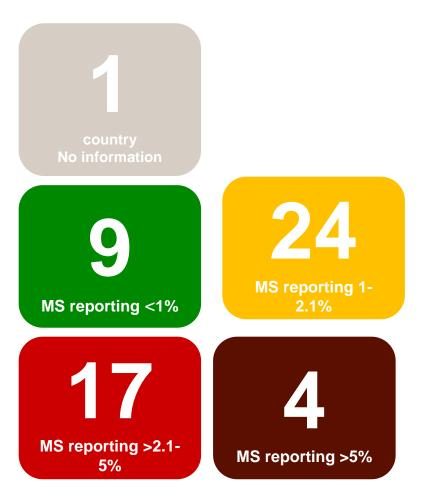
AFRICA CDO

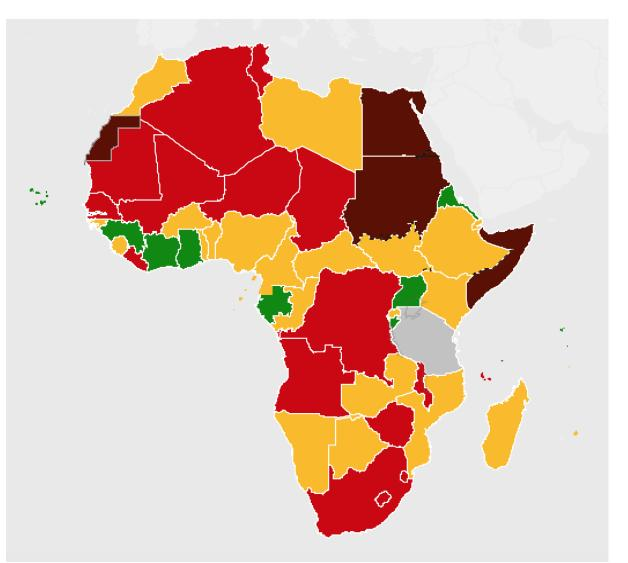
\*Africa numbers are taken from official RCC and Member State reports.









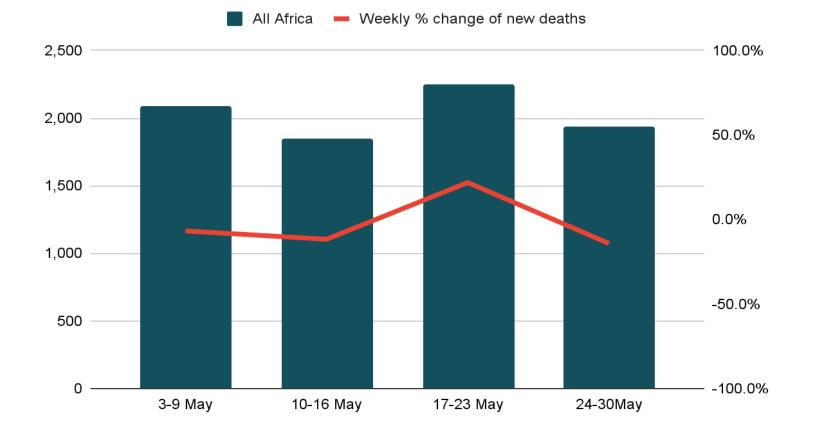


\*Africa numbers are taken from official RCC and Member State reports.



## Percentage change of new COVID-19 deaths in Africa by week\* Epi week 18 - 21 (3 - 30 May 2021)



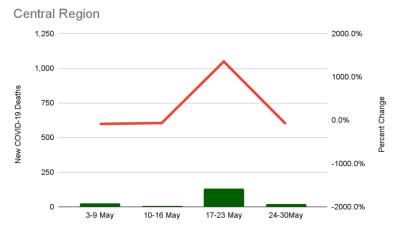


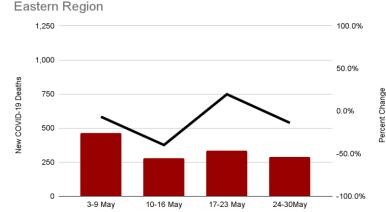
**3% average decrease** in the number of new deaths reported by week over the last 4 weeks

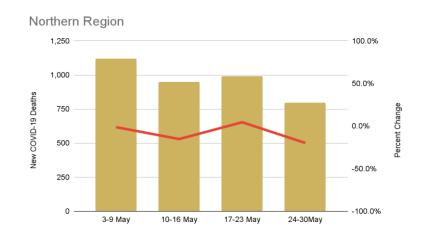
\*Africa numbers are taken from official RCC and Member State reports.



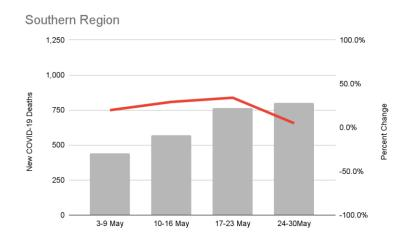
## Percentage change of new COVID-19 deaths in Africa by week and region\* Epi week 18 - 21 (3 - 30 May 2021)



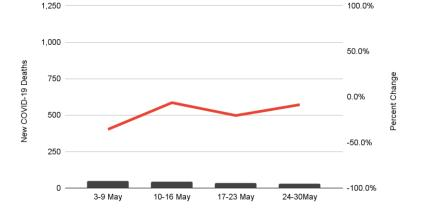


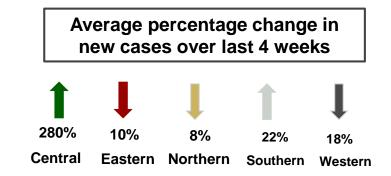


AFRICA CDO

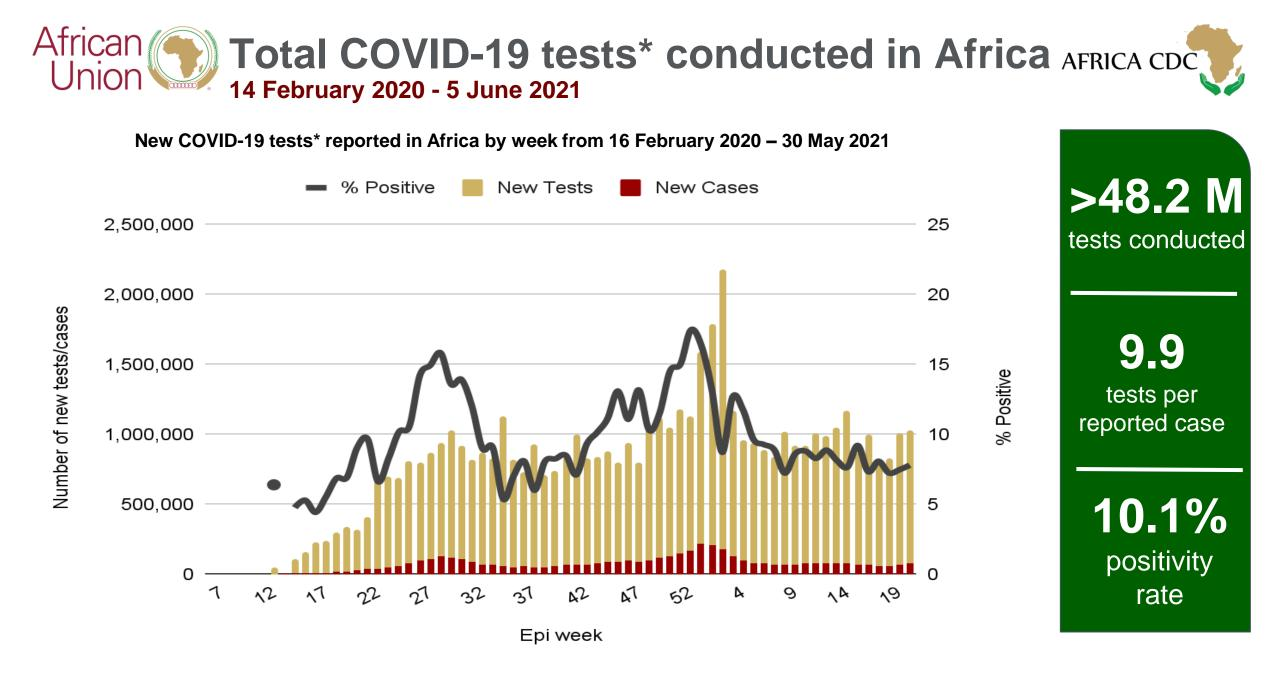


#### Western Region





\*Africa numbers are taken from official RCC and Member State reports.

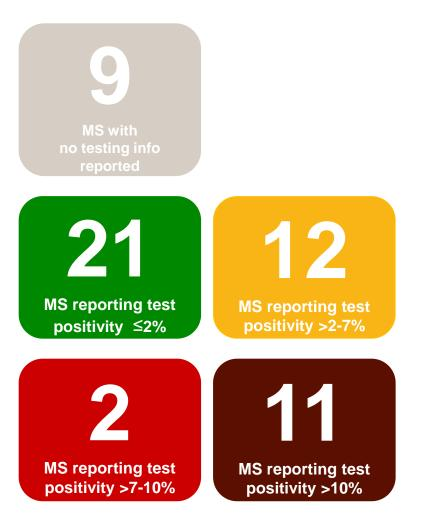




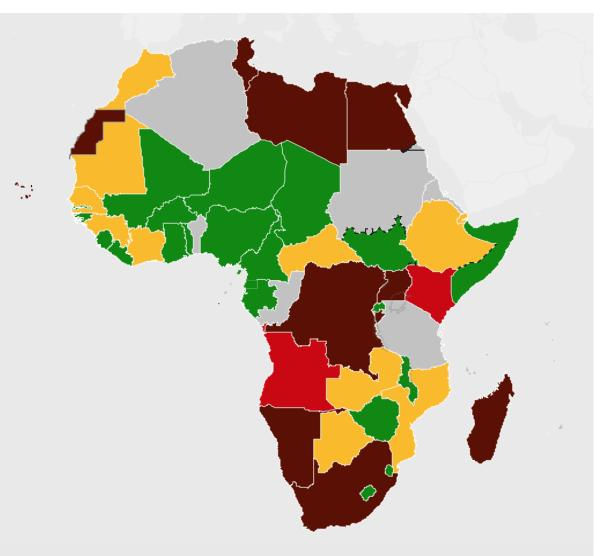
# SARS-CoV-2 test positivity by AU Member State



## Epi week 21 (24 - 30 May 2021)



\*Africa numbers are taken from official RCC and Member State reports.





AFRICA CDC

# Thank you!

For more information please contact: AfricaCDCEBS @africa-union.org

## or visit our website at: https://africacdc.org/covid-19/