

ORGANISATION DE L'AVIATION CIVILE INTERNATIONALE Quatrième réunion des Directeurs généraux de l'Aviation Civile (DGCA/4) de la Région AFI (Matsapha, Manzini, Swaziland, 8 au 9 novembre 2010)

Point 2 de l'ordre du jour: Sécurité de l'aviation

Groupe d'analyse des incidents des services de la circulation aérienne (AIAG)

(Note présentée par l'Association du transport aérien international (IATA))

#### RÉSUMÉ

Cette note invite les États et les fournisseurs de services de navigation aérienne à mener des enquêtes approfondies sur tous les incidents ATS signalés et à prendre les mesures appropriées pour éviter la répétition d'incidents semblables. Elle demande aux États de mettre à la disposition de toutes parties concernées le contenu des enquêtes, les conclusions et les recommandations.

#### RÉFÉRENCES

• Rapport de la réunion spéciale AFI RAN (2008)

• Rapport de la réunion ATS/AIS/SAR/SG/11

#### 1. INTRODUCTION

2.1 Conformément aux dispositions de l'Annexe 11 de l'OACI - Services de la circulation aérienne, Annexe 13 - Enquêtes sur les accidents et incidents d'aviation, les Procédures pour les services de navigation aérienne — Gestion du trafic aérien (PANS-ATM, Doc 4444) et le manuel de planification des services de la circulation aérienne (Doc 9426), les procédures de comptes rendus et d'investigation des incidents ATS sont nécessaires afin d'assurer les plus hautes normes de sécurité. Supposons les incidents ATS sont l'objet d'une enquête approfondie et que des mesures appropriées ont été prises pour prévenir des incidents semblables à l'avenir, toutefois, les mesures correctrices et recommandations de sécurité ne sont pas toujours communiqués à tous les exploitants d'aéronefs concernés. Malheureusement, les utilisateurs reçoivent les informations peu ou pas sur les rapports de sécurité aérienne (ASR) de certains États et les fournisseurs de services de navigation aérienne (ANSP).

2.2 La réunion speciale AFI RAN 2008 a approuvé les travaux du Groupe d'analyse des incidents des services de la circulation aérienne (AIAG), qui est un groupe multidisciplinaire<sup>1</sup> qui examine les incidents signalés par an dans la région et formule des recommandations visant à prévenir des incidents semblables dans la région AFI. L'IATA est le secrétariat de ce groupe.

Le rapport de la dernière réunion de l'AIAG est jointe à l'appendice A à cette note de travail.

2.3 La réunion speciale AFI RAN 2008 a approuvé l'établissement du Groupe d'action tactique (GAT). Il est admis que le groupe, dans le cadre de ses téléconférences aux deux semaines, devrait régler tactiquement toutes les carences ou erreurs opérationnelles constatées.

<sup>&</sup>lt;sup>1</sup> Le groupe AIAG comprend: IATA, OACI, différent ANSP (tels que ASECNA, NAMA et ATNS), AAC (telle que l'AAC Kenya), différents exploitants, IFATCA, IFALPA, ARMA, etc.

2.4 Les données recueillies (Rapports de sécurité aérienne signalés par les compagnies aériennes et les fournisseurs de services de navigation aérienne) sont compilées dans la base de données AIAG, qui est ensuite présenté au GAT toutes les deux semaines pour répondre aux besoins spécifiques.

#### 2. DISCUSSION

#### Rapport de l'enquête

2.1 Nous devons supposer que les incidents signalés font objet d'une enquête approfondie et que des mesures appropriées ont été prises pour éviter d'incidents semblables plus tard. Conformément au Doc 9426 de l'OACI, chapitre II-1-3-4 du paragraphe 3.4.2 de la Partie II, les conclusions et les recommandations sont mises en disposition de toutes les parties concernées.

2.2 Nous demandons aux fournisseurs de services de navigation aérienne et États à fournir des renseignements écrits complètes immédiatement après l'achèvement de l'enquête conformément à la Recommandation 4/6 de la réunion spéciale AFI RAN 2008 – Enquêtes sur les incidents ATS et communication de renseignements complets aux parties concernées :

En collaboration avec leurs fournisseurs de services de navigation aérienne, les États doivent:

- a) mener avec diligence des enquêtes sur tous les incidents ATS qui surviennent dans les espaces aériens dont ils ont la responsabilité ;
- b) communiquer en temps opportun des renseignements étayés à toutes les parties concernées en participant au processus AIAG par le truchement du bureau régional de l'OACI

2.3 Le taux de réactions aux enquêtes sur les incidents varie considérablement d'un État à un autre. En outre, l'AIAG et le TAG ont soulevé des inquiétudes sur la qualité des incidents signalés par l'équipage du poste de pilotage ainsi que sur la qualité des rapports d'enquêtes fournis par l'État.

2.4 Analyse des ASR par Région d'information de vol

2.5 Les données trouvées dans le tableau ci-joint représentent les ASR signalés entre le 1 janvier et le 30 septembre 2010.

Il faudrait noter ce qui suit :

- Les rapports de sécurité aérienne (ASR) sont principalement rapportés à l'AIAG par les exploitants, dans de très rares cas, les rapports ont été soumis par l'ANSP / État;
- Certains rapports de sécurité aérienne (ASR) ont été rapportés récemment par conséquent, les réactions sur l'enquête n'est pas encore reçu;
- Certains rapports de sécurité aérienne (ASR) sont en attente des réactions depuis janvier de cette année.

Région d'information de	Rapports de sécurité aérienne	ASR en	Date de plus anciens ASR	
vols (FIR)	(ASR) communiqué	attendant l'enquête	en attendant la réaction	Nature des ASR en attendant l'enquête
vois (i iii)	communique	Teliquete	reaction	18 ASR -ATS: 7 ASR - COMMS; 2 ASR -
				NAVAIDS; 2 ASR - MET; 1 ASR -
Luanda	90	30	3 janvier	AIRPROX
				20 ASR - COMMS; 5 ASR - ATS; 4 ASR -
Tripoli	32	29	14 janvier	AIRPROX
				11 ASR - ATS; 6 ASR – AIRPROX; 2 ASR
Nairobi*	29	21	24 février	- NAVAIDS; 1 ASR - COMMS
				7 ASR - COMMS; 4 ASR - AIRPROX; 1
Kinshasa	20	13	10 janvier	ASR - ATS; 1 ASR - RWY Incursion
				3 ASR - AIRPROX; 3 ASR - ATS; 2 ASR -
V	25	10	15	NAVAIDS; 2 ASR - COMMS; 1 ASR -
Kano	35	12	15 mars	MET; 1 ASR – aéroport 5 ASR - COMMS; 2 ASR - ATS; 1 ASR –
Khartoum	15	8	10 juillet	AIRPROX
Kilaitoulli	15	0	TO Jullet	2 ASR - AIRPROX; 2 ASR - ATS; 1 ASR
Johannesburg*	17	6	14 mars	– NAVAIDS
Johannesburg	17	0	14 mars	
Dar-es-Salaam	13	5	1 août	3 ASR - ATS; 1 ASR – AIRPROX
				2 ASR - AIRPROX 1 ASR - ATS; 1 ASR -
Accra	20	5	17 mai	COMMS; 1 ASR – Aéroport
		4.1.1		2 ASR - COMMS; 1 ASR - ATS; 1 ASR -
Harare*	16	4**	4 août	NAVAIDS
Addis Abeba	3	3	4 mars	1 ASR - ATS; 1 ASR – COMMS
Beira	8	3	23 mars	3 ASR – COMMS
Dakar Océanique	14	3	18 septembre	2 ASR - ATS; 1 ASR – AIRPROX
•	_	_		
Lilongwe	3	2	23 février	2 ASR- Aérodrome
SAL (Cape Verde)	6	2	31 janvier	2 ASR – COMMS
· · · /				
Entebbe	9	2	31 juillet	1 ASR – AIRPROX; 1 ASR – MET
				2 ASR - COMMS; 1 ASR - ATS; 1 ASR -
Brazzaville	17	4	20 juillet	AIRPROX
Alger	1	1	22 mars	1 ASR – COMMS
Burundi	1	1	14 août	1 ASR – COMMS
Dakar	7	1	7 août	1 ASR – ATS
T 1	0	0		
Lusaka	9	0		
N'Djamena	7	0		
Gaborone	6	0		
Johannesburg				
Océanique	5	0		

#### - 4 -

Région d'information de vols (FIR)	Rapports de sécurité aérienne (ASR) communiqué	ASR en attendant l'enquête	Date de plus anciens ASR en attendant la réaction	Nature des ASR en attendant l'enquête
Mogadishu	3	0		
Seychelles	3	0		
Windhoek	2	0		
Antananarivo	1	0		
Kigali	1	0		
Niamey	1	0		
Cape Town	1	0		

\* Les États ont communiqué les incidents volontaires (non communiqué par les exploitants au groupe AIAG).

\*\* Les États ont communiqué les incidents, mais l'enquête n'a pas encore été achevée.

#### 3. SUITE À DONNER

3.1 La réunion est invitée à :

- a) demander aux États de procéder à des mesures correctrices convenues conformément aux recommandations de la septième réunion AIAG jointe à l'annexe A de la présente note de travail.
- b) solliciter les États à mener avec diligence des enquêtes sur tous les incidents ATS et de communiquer toutes les conclusions et recommandations à toutes les parties concernées.
- c) inviter les États de participer à la réunion AIAG suivante prévue pour les 16–17 mars 2011 à Johannesburg, Afrique du Sud.

- FIN -



English only

Report of the Seventh AIAG Meeting Johannesburg, 8 and 9 March 2010



## Introduction

- 1. The seventh ATS Incident Analysis Group (AIAG) meeting was held on 8 and 9 March 2010, at Southern Sun Hotel in Johannesburg under the chairmanship of Mr. Gerrit Plaisier of KLM.
- 2. This meeting was attended by fifty one (51) participants from Air France, ADM (Mozambique ANSP), ARMA (AFI Regional Monitoring Agency), ASECNA (ANSP for Benin, Burkina Faso, Cameroon, Central African Republic, Chad, Comoros, Congo, Cote d'Ivoire, Gabon, Guinea Bissau, Equatorial Guinea, Madagascar, Mali, Mauritania, Niger, Senegal, and Togo); ATNS (South Africa ANSP), British Airways, Cape Verde CAA (ANSP); Delta Airlines; ENANA (Angola ANSP), Emirates Airlines; Ghana CAA (ANSP), IATA RO AFI (International Air Transport Association), ICAO RO WA (International Civil Aviation Organisation, IFATCA (International Federation of Air Traffic Controllers), (IFALPA (International Federation of airline Pilots Association), Kenya CAA (ANSP), KLM Royal Dutch Airlines, Kenya Airways, LAM Mozambique Airlines, NAMA (Nigeria ANSP), Namibia DCA, Nigeria CAA, RVA (DR Congo ANSP), South African Airways, Swiss Airlines, TAAG Angola Airlines, Tanzania CAA, Uganda CAA, WFP (World Food Programme), Zambia DCA, Zambia NACL (Zambia ANSP).
- 3. In his opening remarks, Mr. Gerrit Plaisier, the AIAG Chairman and Mr. Gaoussou Konate, the Regional Director IATA SO&I, welcomed the participants and wished them success in their deliberations.

#### **Reference Papers**

4. The Chairman reminded the meeting of the Terms of Reference of the Group. Thereafter, reviewed the methodology used in the meeting to ensure that new participants adhere to how AIAG determines an AIRPROX and how the Group draws lessons to be learned from the reports during the analysis.

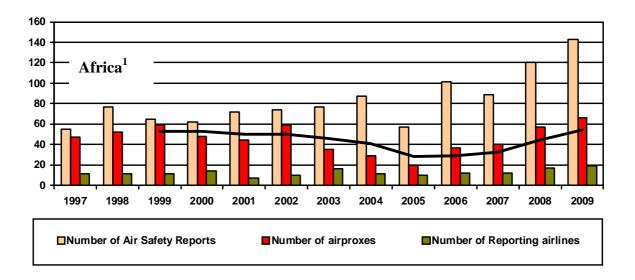
The following documents are included as attachments;

- List of participants Attachment A
- Terms of Reference Attachment B
- Methodology Attachment C
- Classification table Attachment D
- Summary of reported ASRs Attachment E
- 5. In total, AIAG analysed 142 reports in a plenary session, all submitted by Secretariat.

#### Airline reporting ATS Incidents

6. Nineteen (19) airlines operating in AFI contributed in reporting the 130 reports: South African Airways (23), Kenya airways (22), Air France (18), Emirates Airlines (12), British Airways (8), KLM Royal Dutch Airlines (8), Qatar airways (6), British airways Comair (5), South African Airlink (5), TAP Air Portugal (5), Virgin Atlantic airways (4), World Food Program (4), Brussels Airlines (3), Cargolux (3), Ethiopian Airlines (2), Air Austral (2), TAAG Angola Airlines (1), Air Madagascar (1) and Air Mauritius (1).





Eight (8) Air Navigation Service Providers (ANSPs) contributed in reporting 12 reports: RVA DR Congo (3), ENANA Angola<sup>2</sup> (2), NAMA Nigeria (2), ASECNA Cameroon (1), Ghana CAA (1), Mozambique ADM (1), ATNS South Africa (1) and Uganda CAA (1).

## AIAG Outcome of 2009-Incident Analysis

- 8. On 8 and 9 March 2010, the ATS Incident Analysis Group has processed 142 ATS incidents reported to the Regional Offices.
- 9. Of these 142 incidents occurred in 2009:
  - 24 reports were determined to not constitute incidents (Events, Non-events and System limitations),
  - 16 reports were inconclusive, thereby resulting in a total of
  - 36 ATS incidents and,
  - 66 AIRPROX.
- 10. Following the AIAG analysis 66 incidents were classified as AIRPROX:
  - 28 incidents are classified as AIRPROX with high risk,
  - 3 incidents are classified as AIRPROX with medium to high risk,
  - 29 incidents are classified as AIRPROX with medium risk and
  - 6 incidents are classified as AIRPROX with low risk.

<sup>&</sup>lt;sup>1</sup> Up to 2007 data is for IATA AFI region only, from 2008 data includes IATA AFI and remaining African states within IATA MENA region

<sup>&</sup>lt;sup>2</sup> Investigation outcomes (1 for DT and 1 for TP) received from ENANA via SAA



- 11. Where ATC separation was compromised it was found that the required separation was restored as follows:
  - 11.1 Separation was restored timely:
    - TCAS TA in 24 instances, of which:
      - o 19 were restored by TA only;
      - o 3 were restored by TA and ATC intervention;
      - o 1 was restored by TA, Pilot monitoring ATS frequency and pilot visual awareness;
      - o 1 was restored by TA & Pilot visual awareness.
    - ATC intervention in 8 instances, of which;
      - o 1 was restored by ATC intervention and IFBP.
    - ATC frequency monitored by pilot in 7 instances.
    - IFBP in 3 instances.
    - Pilot visual awareness in 2 instances
  - 11.2 Separation was note restored timely:
    - TACS RA in 18 instances;
    - Last minute visual separation in 2 instances;
    - No previous warning or no time for action in 2 instances.

## Air Navigation Service Provider Contribution in Investigating ATS Incident Reports

12. The 142 reported ATS incidents occurred in the airspaces of FIRs, namely:

- Accra (3);
- Addis Ababa;
  - o Djibouti (1)
  - Ethiopia (2)
- Antananarivo
  - o Comoros (1);
  - o Madagascar (1);
  - o Reunion (1)
- Beira (4);



- Brazzaville
  - o Cameroon (8);
  - Central African Republic (1);
  - o Congo (2)
  - o Equatorial Guinea (2);
  - o Gabon (1)
- Cape Verde (1);
- Dar es Salaam (3);
- Dakar terrestrial and oceanic
  - o Cote D'Ivoire (1)
  - o Dakar Oceanic (1)
  - o Senegal (2)
- Entebbe (4);
- Gaborone (1);
- Harare (2);
- Johannesburg (9), Cape Town (1) and Johannesburg Oceanic (1);
- Kinshasa (14),
- Khartoum (3);
- Kano (24);
- Kigali (1);
- Lilongwe (1)
- Luanda terrestrial and oceanic (8);
- Lusaka (3);
- Mauritius (1)
- Nairobi (13);
- Mogadishu (1);
- N'Djamena
  - o Chad (8);
- Niamey
  - o Burkina Faso (2);
  - o Niger (3);
- Seychelles (3) and
- Tripoli (4).



13. Out of the 142 incidents, the concerned air navigation service providers have provided 122 feedbacks on average, for 4 incidents feedback was not received as operator did not file incident with relevant ANSP. Therefore for calculating average feedback rate, 138 incidents were taken into calculation deriving 88% of average feedback rate.

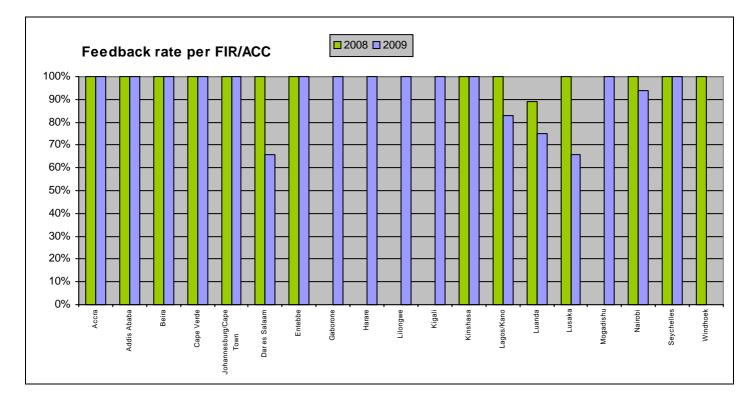
For 2008 the average was 86%; for 2007 the average was 63% for 2006 the average was 38.5% and 2005 the average was 23% only.

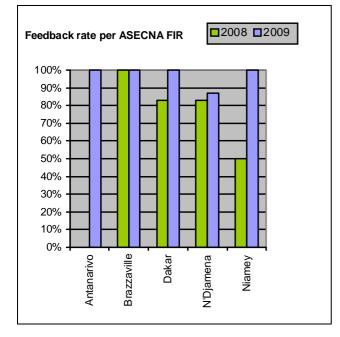
- 14. However, the responsiveness varied significantly from ANSP to ANSP.
  - ASECNA provided feedback to 96<sup>3</sup>% of reported incidents;
    - o Brazzaville 100%;
    - o Dakar 100%;
    - o Niamey 100%
    - N'Djamena 85% (one ASR received late from operator, therefore remaining investigation report);
    - o Antanarivo 100%
  - ATNS (South Africa) 100%;
  - ADM (Mozambique) 100%;
  - Botswana CAA 100%;
  - Cape Verde 100%;
  - Ghana CAA 100%;
  - ENANA (Angola) 75% (two ASRs remaining investigation reports);
  - Ethiopia CAA 100%;
  - Libya CAA 25% (three ASRs remaining investigation reports)
  - Kenya CAA 94% (one ASRs remaining investigation report);
  - Malawi CAA 100%;
  - Mauritius CAA 100%
  - NAMA (Nigeria) 83% (four ASRs remaining investigation reports);
  - RVA (DR Congo)  $-100\%^4$ ;
  - Rwanda CAA 100%
  - Seychelles CAA 100%;
  - Somalia ICAO 100%
  - Sudan CAA 66% (one ASRs remaining investigation report);
  - Tanzania CAA 66% (one ASRs remaining investigation report);

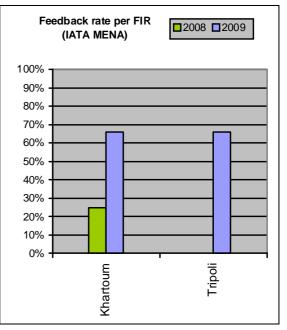
<sup>&</sup>lt;sup>3</sup>Two ASRs that were not filed by operator with ANSP were excluded from calculation <sup>4</sup> Two ASRs that were not filed by operator with ANSO were excluded from calculation



- Uganda CAA 100%;
- Zambia CAA 66% (one ASRs remaining investigation report);
- Zimbabwe CAA 100%.









- 15. All participants provided additional feedback during the meeting. The meeting was of the opinion that States must provide timely feedback to incident reports. As well concern was raised on the quality of reported incidents and feedback provided.
- 16. IATA emphasizes to Operators AFI RAN and ICAO Recommendations:

# **Recommendation 4/6** — Investigation of air traffic services incidents and provision of comprehensive feedback to parties involved

That, in coordination with their air navigation service providers, States:

- a) diligently conduct investigations on all reported air traffic services incidents having taken place in airspace under their responsibility; and
- b) provide timely, documented feedback to all involved parties through participation in the established AIAG mechanism via the relevant ICAO regional office.

#### Recommendation 4/7 — Reporting of air traffic services incidents

That air operators be reminded, by IATA and their State Authority, of their obligation to ensure that air traffic services incident reports are filed on a timely basis, following the ICAO model as contained in the *Procedures for Air Navigation Services – Air Traffic Management* (PANS-ATM, Doc 4444), Appendix 4, and provide sufficient relevant information to facilitate the ensuing investigation.

#### Analysis per FIRs/ACCs

17. ASECNA (ANSP for Benin, Burkina Faso, Cameroon, Central African Republic, Chad, Comoros, Congo, Cote d'Ivoire, Gabon, Guinea Bissau, Equatorial Guinea, Madagascar, Mali, Mauritania, Niger, Senegal, and Togo)

17a) Brazzaville FIR

Fourteen (14) Air Safety Reports were reported in Brazzaville FIR. Feedback had been received for thirteen (13) ASRs. As one (1) of incidents operator did not file with ANSP neither provided sufficient details enabling investigation, therefore feedback rate is calculated as -100% feedback rate.

- Seven (7) AIRPROX occurred;
- Three (3) ATS incidents occurred;
- Two (2) ASR are inconclusive, one (1) ASR is Event and one (1) ASR is System Limitation.

#### AIRPROX:

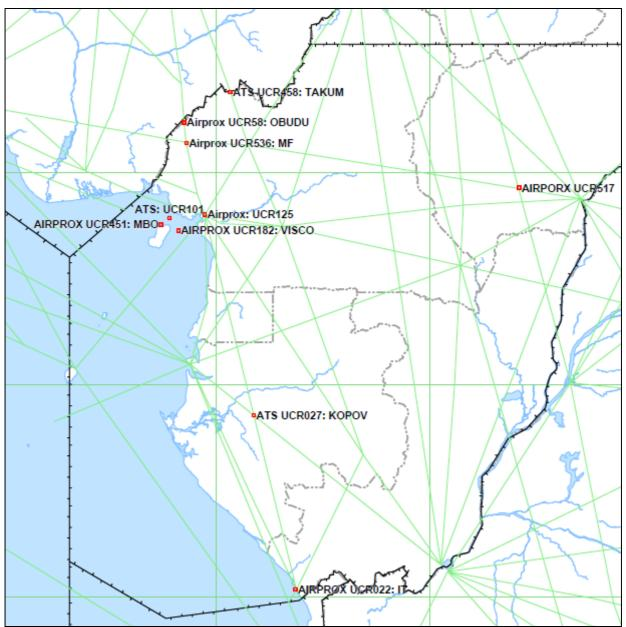
- I. Lack of ATC anticipation/ATC situational awareness/ATC proficiency was cause of four (4) AIRPROX.
  - Lack of Cockpit discipline was contributing factor in one (1) instance;
  - Lack of mobile communications was contributing factor in one (1) instance.
- II. Lack of cockpit disciplines was cause of one (1) AIRPROX.
- III. Lack of coordination between ATC was cause of two (2) AIRPROX. In addition, following factors contributed to lack of coordination between ATCs:



- Lack of Cockpit discipline (crew not contacting ACC) was contributing factor in one (1) instance;
- Lack of mobile communications and crew not using IFBP was contributing factor in one (1) instance;

#### ATS INCIDENT:

- i. Lack of ATC anticipation/ATC situational awareness/ATC proficiency was cause of one (1) ATS incident.
- ii. Cause for two (2) ATS incidents could not be determined.





#### 17b) Dakar Terrestrial & Oceanic FIRs

Four (4) Air Safety Reports were reported in Dakar Terrestrial and Oceanic FIRs. Feedback had been received for four (4) incidents – 100% feedback rate.

- Two (2) AIRPROX occurred.
- One (1) ATS incident occurred;
- One (1) ASR is System Limitation.

#### AIRPROX:

- I. Lack of Coordination between units (Abidjan and Accra) and insufficient mobile COMMS as contributing factor was cause of one (1) AIRPROX.
- II. Lack of ATC anticipation/ATC situational awareness/ATC proficiency was cause of one (1) AIRPROX.

#### ATS INCIDENT:

iii.Lack of ATC anticipation/ATC situational awareness/ATC proficiency was cause of one (1) ATS incident.



> Lack of mobile communications was contributing factor in this instance.



#### 17c) Niamey FIR

Five (5) Air Safety Reports were reported in Niamey FIR. Feedback had been received for five (5) incidents – 100% feedback rate.

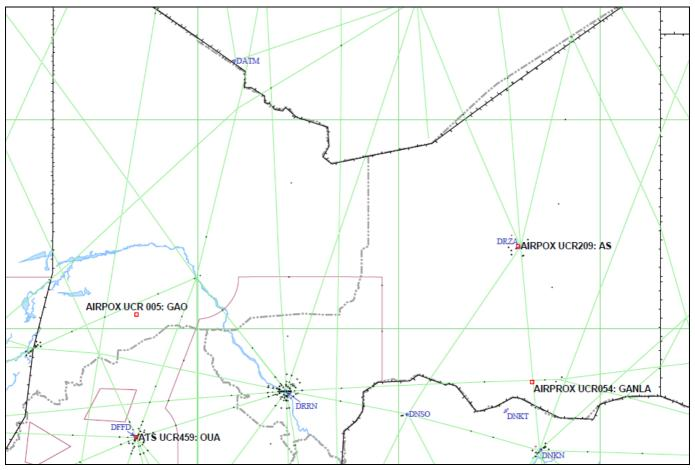
- Three (3) AIRPROX occurred;
- One (1) ATS incident occurred;
- One (1) ASR is non-event.

#### AIRPROX:

- I. Lack of Coordination between units was cause of one (1) AIRPROX.
- II. Lack of ATC anticipation/ATC situational awareness/ATC proficiency was cause of one (1) AIRPROX.
- III. Lack of communications was cause of one (1) AIRPROX.

#### ATS INCIDENT:

i. Lack of cockpit disciplines was cause of one (1) ATS incident.





#### 17d) N'Djamena FIR

Eight (8) Air Safety Reports were reported in Niamey FIR. Feedback had been received for six (6) ASRs. As one (1) of incidents operator did not file with ANSP neither provided sufficient details enabling investigation, therefore feedback rate is calculated as -85% feedback rate, with one (1) investigation outcome pending.

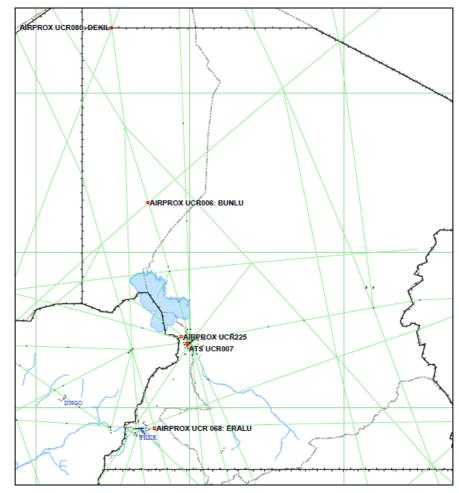
- Four (4) AIRPROX occurred;
- One (1) ATS incident occurred;
- Three (3) ASRs are inconclusive due to two (2) ASRs not providing sufficient information and one (1) investigation report without crew ASR.

#### AIRPROX:

- I. Lack of ATC anticipation/ATC situational awareness/ATC proficiency was cause of two (2) AIRPROX.
- II. Lack of Coordination between units was cause of two (2) AIRPROX.

#### ATS INCIDENT:

i. Lack of mobile communications was cause of one (1) ATS incident.





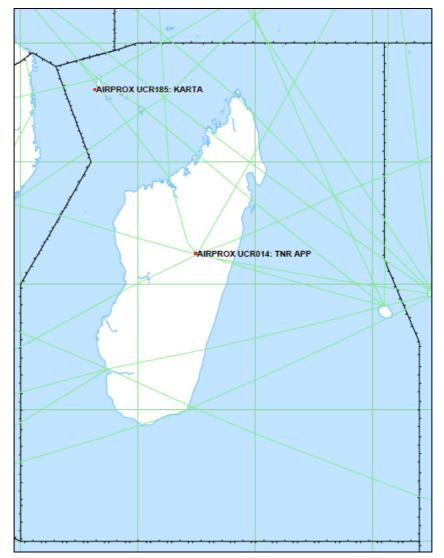
#### 17e) Antananarivo UIR

Three (3) Air Safety Reports were reported in Antananarivo UIR. Feedback had been received for five (5) incidents -100% feedback rate.

- Two (2) AIRPROX occurred;
- One (1) ASR was event.

#### AIRPROX:

- I. Lack of cockpit disciplines was cause of one (1) AIRPROX.
- II. Cause for one (1) AIRPROX could not be determined.





#### 18. Johannesburg, Cape Town and Johannesburg Oceanic FIRs

Eleven (11) Air Safety Reports were reported in Johannesburg, Cape Town and Johannesburg Oceanic FIRs. Feedback had been received for eleven (11) incidents – 100% feedback rate.

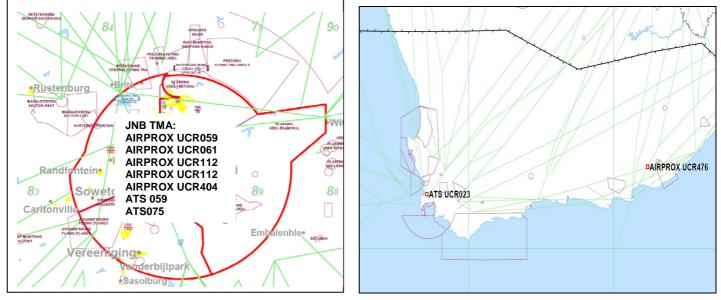
- Five (5) AIRPROX occurred;
- One (3) ATS incident occurred;
- Two (2) ASRs were Events while one (1) ASR was System Limitation.

#### AIRPROX:

- I. Lack of cockpit discipline/cockpit error was cause of three (3) AIRPROX.
  - ▶ Lost crew within JNB TMA was contributing factor in one (1) instance;
  - Call sign crew confusion was contribution factor in one (1) instance;
  - Unknown VFR traffic not complying with standard routing was contributing factor in one (1) instance.
- II. Lack of ATC anticipation/ATC situational awareness/ATC proficiency was cause of two (2) AIRPROX.

#### ATS INCIDENT:

i. Lack of cockpit discipline/cockpit error was cause of three (3) ATS incident.



Johannesburg TMA

Cape Town FIR



#### 19. Beira FIR

Four (4) Air Safety Reports were reported in Beira FIR. Feedback had been received for four (4) incidents – 100% feedback rate.

- One (1) AIRPROX occurred;
- Two (2) ATS incidents occurred;
- One (1) ASR was Event.

#### AIRPROX:

- I. Lack of cockpit discipline/cockpit error was cause of three (3) AIRPROX.
  - Lack of ATC procedures were contributing factor in one (1) instance.

#### ATS INCIDENT:

- i. Lack of Coordination between units was cause of one (1) ATS incident:
  - ▶ Lack of ATC attention was contributing factor.
- ii. Cause of one (1) ATS incident was inconclusive.



Page 15 of 36



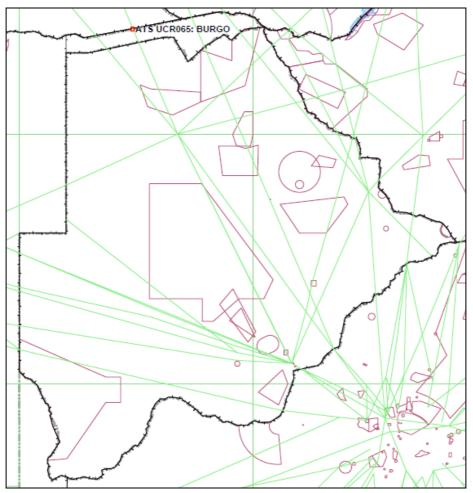
#### 20. Gaborone FIR

One () incident was reported in Gaborone FIR. Feedback had been received for one (1) incident – 100% feedback rate.

• One (1) ATS incident occurred.

#### ATS INCIDENT:

i. Lack coordination between ATS units with ATC proficiency as contribution factor was cause of one (1) ATS incident.



#### 21. Sal Oceanic FIR (Cape Verde)

One (1) Air Safety Report was reported in Sal Oceanic FIR. Feedback had been received for one (1) incident -100% feedback rate.

• One (1) ASR was Non-Event.



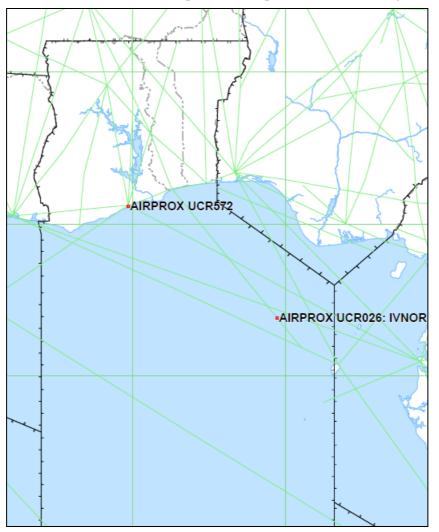
#### 22. Accra FIR

Three (3) Air Safety Reports were reported in Accra FIR. Feedback had been received for three (3) incidents -100% feedback rate.

- Two (2) AIRPROX occurred;
- One (1) ASR was Event.

#### AIRPROX:

- I. Lack of Coordination between units was cause of one (1) AIRPROX:
  - > ATC error, workload and lack of communications were contributing factor.
- II. Equipment failure (radar) was cause of one (1) AIRPROX:
  - > ATC error and cockpit crew discipline were contributing factor.





#### 23. Luanda FIR

Eight (8) Air Safety Reports were reported in Luanda FIR. Feedback had been received for six (6) incidents –75% feedback rate.

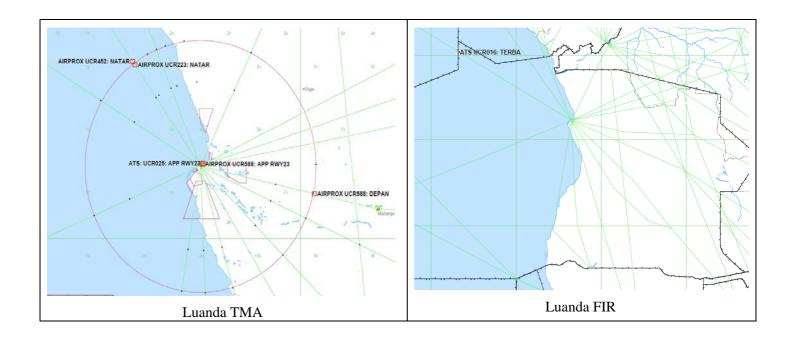
- Four (4) AIRPROX occurred;
- Two (2) ATS incidents occurred;
- Two (2) ASRs are inconclusive due to one (1) ASRs lacking investigation report and one (1) investigation report without crew ASR.

#### AIRPROX:

- I. Lack of ATC anticipation/ATC situational awareness/ATC proficiency was cause of four (4) AIRPROX:
  - > Airspace organisation was contributing factor in one (1) instance.

#### ATS INCIDENT:

- i. Lack of ATC anticipation/ATC situational awareness/ATC proficiency was cause of one (1) ATS incident.
- ii. Cause for one (1) ATS incident could not be determined.





#### 24. Addis Ababa FIR

Three (3) Air Safety Reports were reported in Addis Ababa FIR. Feedback had been received for three (3) incidents -100% feedback rate.

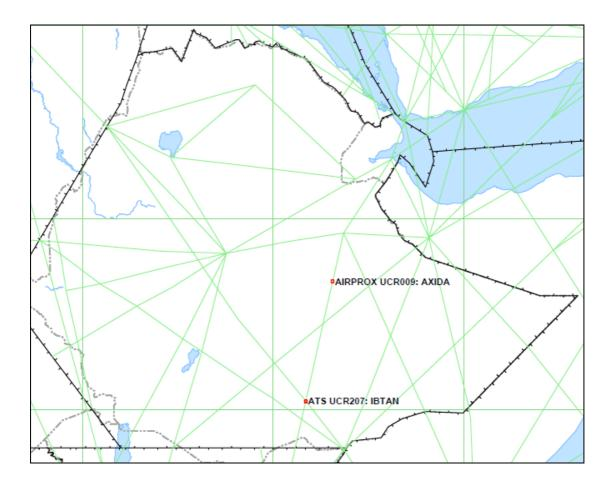
- One (1) AIRPROX occurred;
- One (1) ATS incident occurred;
- One (1) ASR is inconclusive.

## AIRPROX:

- I. Lack of ATC situational awareness/ATC proficiency was cause of one (1) AIRPROX:
  - ➤ Shift hand over was contributing factor.

#### ATS INCIDENT:

i. Lack of cockpit discipline/ was cause of one (1) ATS incident.





#### 25. Nairobi FIR

Thirteen (13) Air Safety Reports were reported in Nairobi FIR. Feedback had been received for eleven (11) ASRs. For one (1) ASR it was not clear FL where event occurred therefore Kenya CAA could not conduct investigation, feedback rate is calculated as -94% feedback rate.

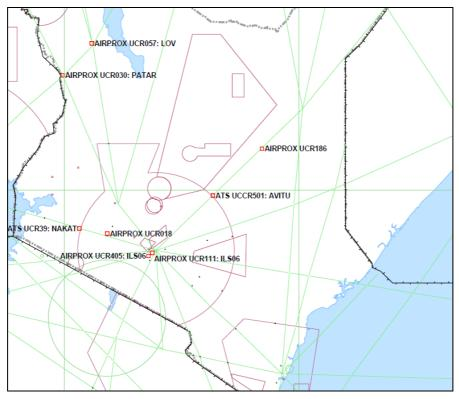
- Six (6) AIRPROX occurred;
- Two (2) ATS incidents occurred;
- Two (2) ASRs are inconclusive and three (3) ASRs were System Limitations.

#### AIRPROX:

- I. Lack of ATC anticipation/ATC situational awareness/ATC proficiency was cause of three (3) AIRPROX:
  - > Aircraft equipment failure was contributing factor in one (1) instance;
  - Lack of coordination between ATS units and cockpit discipline was contributing factor in one (1) instance.
- II. Lack of coordination between ATS units was cause of three (3) AIRPROX:
  - Lack of mobile communication was contributing factor in one (1) instance.

#### ATS INCIDENT:

i. Lack of ATC anticipation/ATC situational awareness/ATC proficiency was cause of one (1) ATS incident.





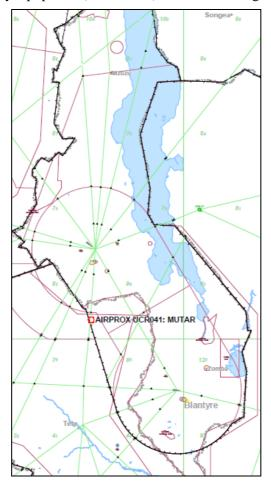
#### 26. Lilongwe FIR

One (1) Air Safety Report was reported in Lilongwe FIR. Feedback had been received for one (1) incident – 100% feedback rate.

• One (1) AIRPROX occurred.

#### AIRPROX:

- I. ATC anticipation/ATC situational awareness/ATC proficiency was cause of one (1) AIRPROX:
  - ▶ Faulty equipment (NAVAIDS) was contributing factor.



#### 27. Mauritius FIR

One (1) Air Safety Report was reported in Mauritius FIR. Feedback had been received for one (1) incident – 100% feedback rate.

• One (1) ASR was Event.



#### 28. Kano FIR

Twenty four (24) Air Safety Reports were reported in Kano FIR. Feedback had been received for eleven (20) incidents – 83% feedback rate.

- Sixteen (16) AIRPROX occurred;
- Six (6) ATS incidents occurred;
- One (1) ASR was Event while one (1) ASR was Inconclusive.

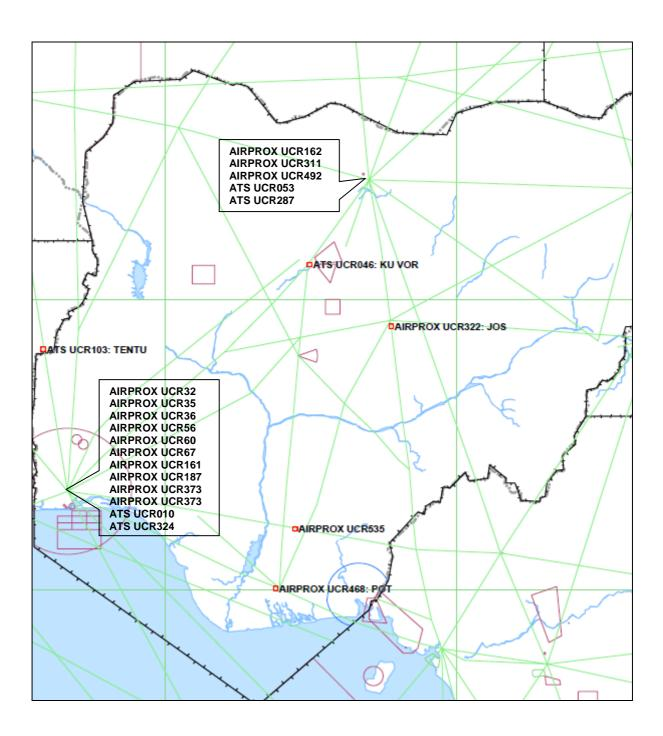
#### AIRPROX:

- I. Inadequate airspace organisation was cause of eight (8) AIRPROX.
  - Lack of coordination between ATS units was contributing factor in three (3) instances;
  - Inadequate mobile communications / frequency congestion was contributing factor in four (4) instances;
  - Lack of ATC anticipation/ATC situational awareness/ATC proficiency was contribution factor in two (2) instances;
  - Inadequate ATS procedures was contributing factor in one (1) instance;
  - Cockpit crew discipline was contributing factor in one (1) instance.
- II. Lack of ATC anticipation/ATC situational awareness/ATC proficiency was cause of six (6) AIRPROX.
- III. Cause for two (2) AIRPROX could not be determined.

#### ATS INCIDENT:

- i. Lack of ATC anticipation/ATC situational awareness/ATC proficiency was cause of two (2) ATS incidents:
  - > Inadequate mobile communications was contributing factor in one (1) instance.
- ii. Inadequate airspace organisation was cause of was cause of two (2) ATS incidents:
  - Lack of coordination between ATS units was contributing factor in one (1) instance;
  - Combination of inadequate mobile communications / frequency congestion and ATC using non standard phraseology was contributing factor in one (1) instance.
- iii. Cockpit crew discipline was cause of was cause of one (1) ATS incident.
- iv. Inadequate mobile communications was cause of one (1) ATS incident.







#### 29. Kinshasa FIR

Fourteen (14) Air Safety Reports were reported in Kinshasa FIR. Feedback had been received for twelve (12) ASRs. As two (2) of incidents operator did not file with ANSP neither provided sufficient details enabling investigation, therefore feedback rate is calculated as -100% feedback rate.

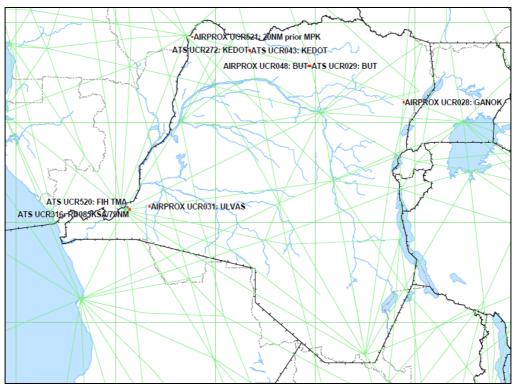
- Four (4) AIRPROX occurred;
- Five (5) ATS incidents occurred;
- Three (3) ASR was Events while two (2) ASR were Inconclusive.

#### AIRPROX:

- I. Combination of lack of ATC anticipation/ATC situational awareness/ATC proficiency and lack of coordination between ATS units was cause of two (2) AIRPROX.
- II. Lack of mobile communications was cause of one (1) AIRPROX.
- III. Cockpit crew discipline was cause of one (1) AIRPROX.

#### ATS INCIDENT:

- i. Lack of mobile communications was cause of three (3) ATS incidents:
  - Lack of coordination between ATS units was contributing factor in one (1) instance.
- ii. Cockpit crew discipline was cause of was cause of one (1) ATS incident.
- iii. Lack of ATC anticipation/ATC situational awareness/ATC proficiency was cause of one (1) ATS incident.





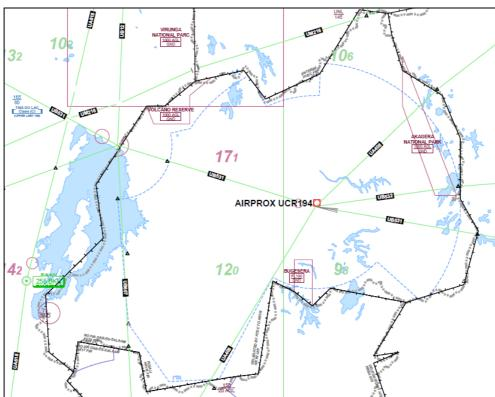
#### 30. Kigali FIR

One (1) Air Safety Report was reported in Kigali FIR. Feedback had been received for one (1) incident – 100% feedback rate.

• One (1) AIRPROX occurred.

# AIRPROX:

I. Lack of ATC anticipation/ATC situational awareness/ATC proficiency was cause of one (1) AIRPROX.





#### 31. Seychelles FIR

Three (3) Air Safety Reports were reported in Seychelles FIR. Feedback had been received for three (3) incidents -100% feedback rate.

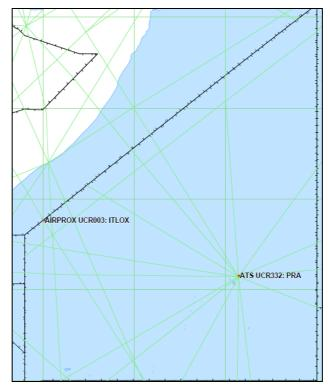
- One (1) AIRPROX occurred;
- One (1) ATS incident occurred;
- One (1) ASR was Event.

#### AIRPROX:

I. Lack of ATC anticipation/ATC situational awareness/ATC proficiency was cause of one (1) AIRPROX.

#### ATS INCIDENT:

i. Inadequate airspace classification was cause of was cause of one (1) ATS incident.



#### 32. Mogadishu FIR

One (1) Air Safety Report was reported in Mogadishu FIR. Feedback had been received for one (1) incident – 100% feedback rate.

• One (1) ASR was Inconclusive due to discrepancy in position reporting.



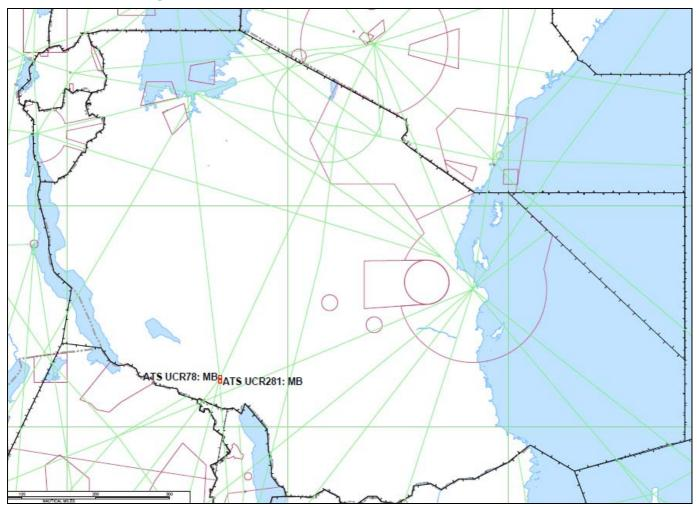
#### 33. Dar Es Salaam FIR

Three (3) Air Safety Reports were reported in Dar Es Salaam FIR. Feedback had been received for two (2) incidents – 66% feedback rate.

- Two (2) ATS incidents occurred;
- One (1) ASR was Event.

#### ATS INCIDENT:

- i. Lack of ATC anticipation/ATC situational awareness/ATC proficiency was cause of one (1) ATS incident.
- ii. Cockpit crew error was cause of one (1) ATS incident.





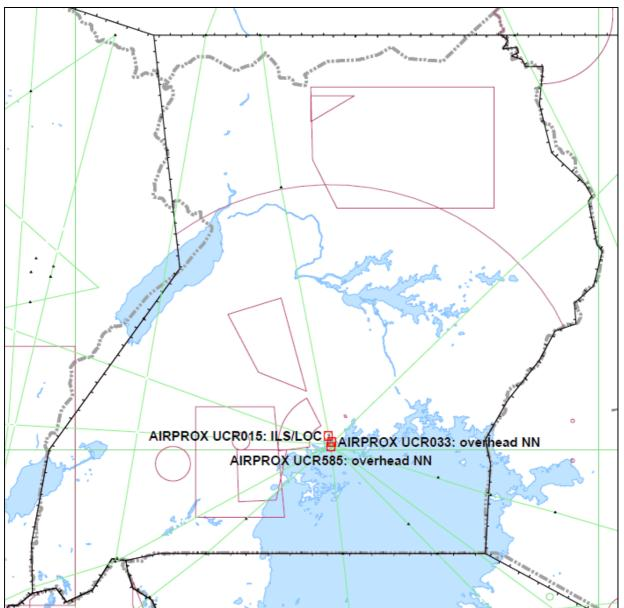
#### 34. Entebbe FIR

Four (4) Air Safety Reports were reported in Entebbe FIR. Feedback had been received for four (4) incidents -100% feedback rate.

- Three (3) AIRPROX occurred;
- One (1) ASR was Inconclusive.

#### AIRPROX:

I. Lack of ATC anticipation/ATC situational awareness/ATC proficiency was cause of three (3) AIRPROX.





#### 35. Lusaka FIR

Three (3) Air Safety Reports were reported in Lusaka FIR. Feedback had been received for two (2) incidents -66% feedback rate.

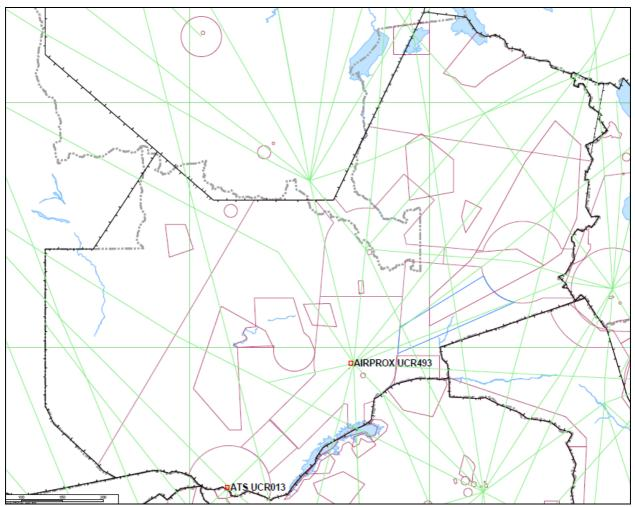
- One (1) AIRPROX occurred;
- One (1) ATS incident occurred;
- One (1) ASR was Event.

#### AIRPROX:

I. Lack of ATC anticipation/ATC situational awareness/ATC proficiency was cause of one (1) AIRPROX.

## ATS INCIDENT:

i. Combination of cockpit crew discipline and ATS procedure was cause of one (1) ATS incident.





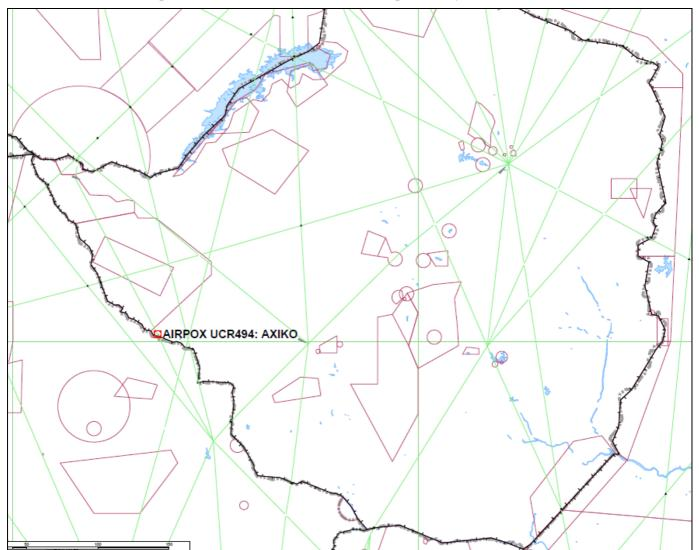
#### 36. Harare FIR

Two (2) Air Safety Reports were reported in Harare FIR. Feedback had been received for two (2) incidents -100% feedback rate.

- One (1) AIRPROX occurred;
- One (1) ASR was Event.

## AIRPROX:

I. Combination of lack of coordination between ATS units and lack of ATC anticipation/ATC situational awareness/ATC proficiency was cause of one (1) AIRPROX.





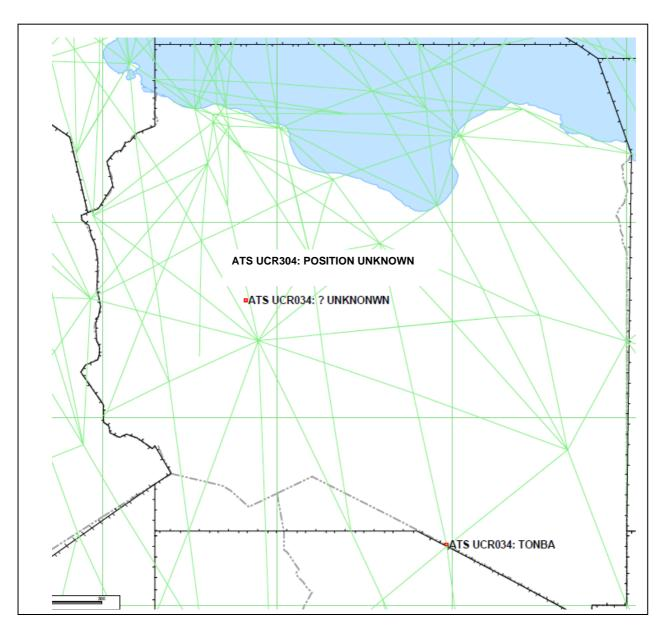
## 37. Tripoli FIR

Four (4) Air Safety Reports were reported in Tripoli FIR. Feedback had been received for one (1) incident -25% feedback rate.

- Two (2) ATS incidents occurred;
- One (1) ASR was Event and that one (1) ASR was inconclusive.

## ATS INCIDENT:

- i. Lack of mobile communication was cause of one (1) ATS incident.
- ii. Lack of ATC anticipation/ATC situational awareness/ATC proficiency was cause of one (1) ATS incident.





#### 38. Khartoum FIR

Three (3) Air Safety Reports were reported in Khartoum FIR. Feedback had been received for two (2) incidents – 66% feedback rate.

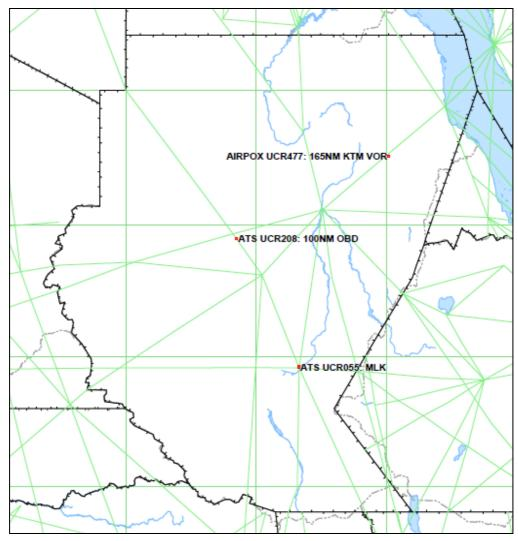
- One (1) AIRPROX occurred;
- Two (2) ATS incident occurred.

#### AIRPROX:

I. Combination of lack of ATC anticipation/ATC situational awareness/ATC proficiency and lack of mobile communications was cause of one (1) AIRPROX.

#### ATS INCIDENT:

- i. Combination of cockpit crew discipline and ATC anticipation/ATC situational awareness/ATC proficiency was cause of one (1) ATS incident.
- ii. Cause for one (1) ATS incident could not be determined.





#### 39. General

- The number of incidents due to lack of ATC anticipation/ATC situational awareness/ATC proficiency, has doubled as compared to 2008<sup>5</sup>. This was either the main cause of incident or a contributing factor in fifty (50) instances.
- On board discipline/procedures need to be promoted with operators as this has increasingly become a contributing factor each year<sup>6</sup>. It was either the main cause of incident or a contributing factor to in twenty three (23) instances.
- The lack of coordination between ATC is becoming increased contributing factor from previous year<sup>7</sup>. It was either the main cause of incident or a contribution factor in twenty one (21) instances.
  - Due to lack of communications;
  - Due to ATC error during coordination
- The lack of mobile communications has increasingly become a contributing factor from previous year<sup>8</sup>. It was either the main cause of incident or a contributing factor to incident in eighteen (18) instances.
- The Airspace organisation was either the main cause of incident or a contributing factor in twelve (12) instances.
  - No airway should be classified as "Class F or G airspace".
- The crew not using IFBP was either main cause of incident or contributing factor in seven (7) instances.
- ATS procedures were either main cause of incident or contributing factor in six (6) instances.

#### 40. Recommendations

I. For almost half of analyzed incidents, the contributing factor is either ATC or crew – HUMAN FACTORS. In order to ensure prevention, we all need to understand Human Factors through a proper. Training programme including CRM or Team Resource Management. intended for Authorities, ANSPs and ATCOs

The ATS providers are urged to monitor ATC fatigue and improve the proficiency and number of Air Traffic Controllers.

II. The pursuit of the SMS concept "Just Culture" is a concern. Many investigation reports show authorities "seriously reprimanding ATCO's". ANSPs should be committed to the adoption of a non-punitive attitude toward the persons involved in air navigation occurrences by virtue of the exercise of their respective professions.

<sup>&</sup>lt;sup>5</sup> 27 instances in 2008

<sup>&</sup>lt;sup>6</sup> 14 instances in 2008

<sup>&</sup>lt;sup>7</sup> 15 instances in 2008

<sup>&</sup>lt;sup>8</sup> 11 instances in 2008

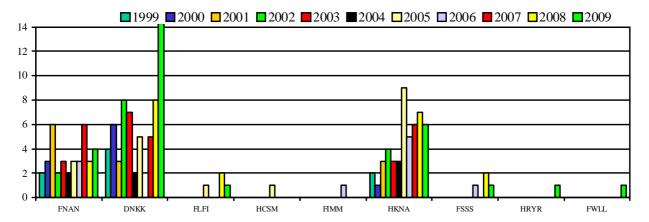


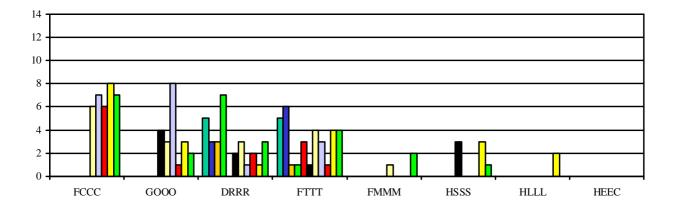
- III. VHF/HF communications need to be enhanced in order to enable positive Air Traffic Control. Controller-pilot data link communications (CPDLC) for en-route operations in accordance with the Regional Air Navigation Plan (ICAO Doc 7474) should also be implemented.
- IV. Airspace re-organisation where more sectors are required and clarifying ATC procedures. Appropriate classification of airways and airspace.
- IV. Encourage the use of IFBP in the corresponding applicability area.

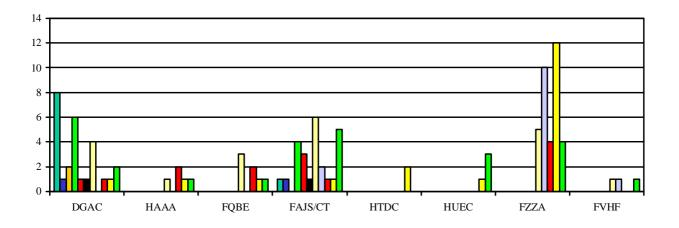
The lack of positive Control by ATC remains a reason for IFBP to be maintained as a safety in the African region.



## Contribution of AIRPROX per FIR

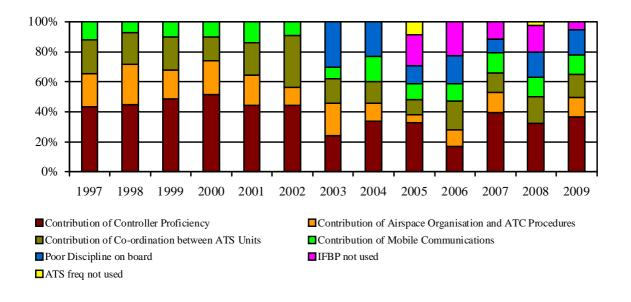








## Contributing factors of AIRPROX:



# Date & Venue of the Next Meeting

41. AIAG will meet in March 2011 at IATA premises in Johannesburg.