

AIR TRANSPORT IN FIGURES

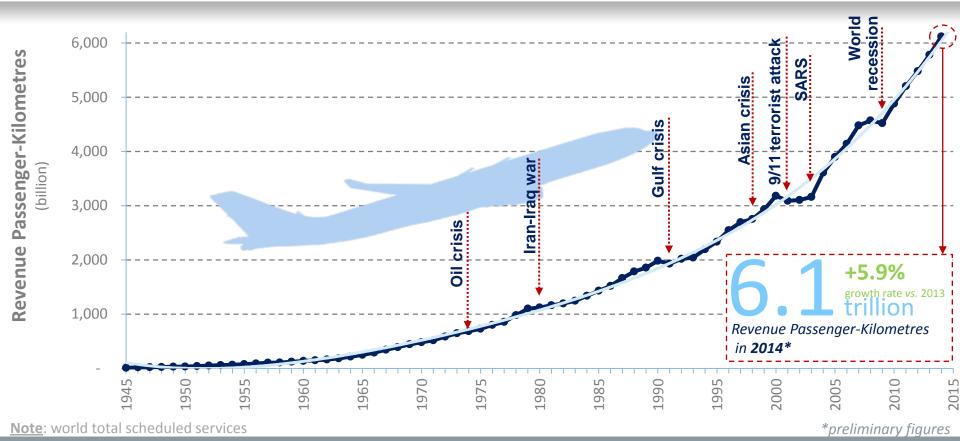
Economic Development at a glance



The air transport industry is not only

- a vital engine of global socio-economic growth
- but is also of vital importance as <u>a catalyst for</u> <u>economic development</u>,
 - creating direct and indirect employment,
 - supporting tourism and local businesses, and
 - stimulating foreign investment and international trade.

Continuous growth of air traffic



UNITING AVIATION

ICAO

Source: ICAO



Economic Benefits of Aviation Worldwide

in 2012 - Worldwide



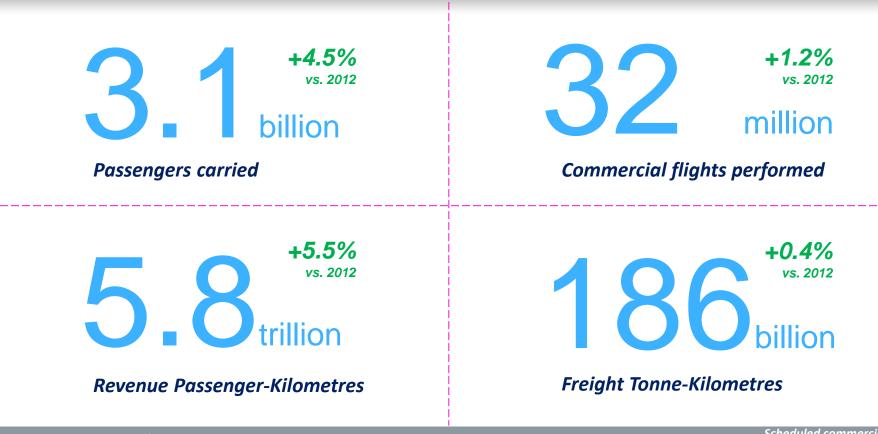
<u>Jobs*</u> supported by aviation worldwide



**including direct, indirect, induced and tourism catalytic*



World Air Transport in 2013





Economic Benefits of Travel and Tourism Worldwide

In 2012, for the first time of history, there were over 1 billion international arrivals.

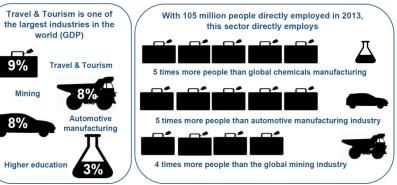
Travel and Tourism...

...employs **105 million people** and sustains **277 million jobs** around the world.

... is one of the largest industry in the world.

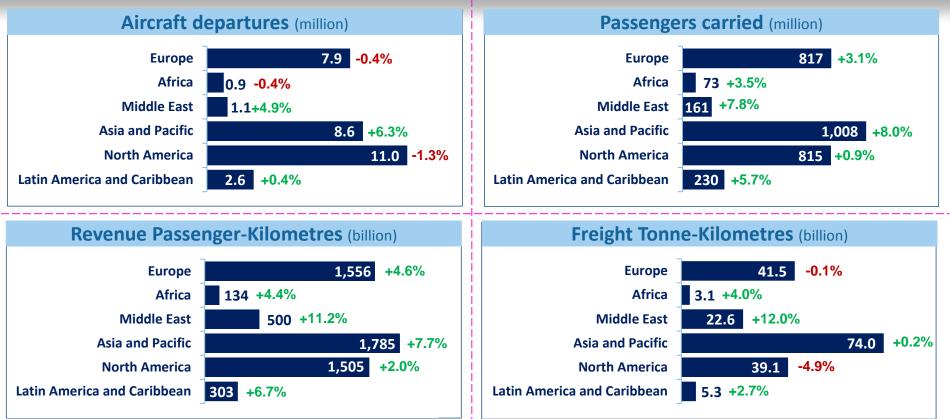
Over the next 10 years, travel and tourism will create **80 million new jobs**, contribute to the global GDP by **11.4 trillion US\$**.





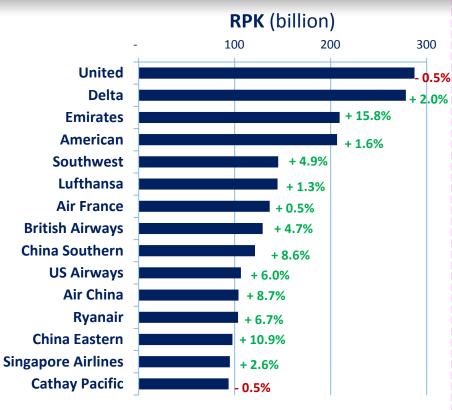


World Air Transport in 2013 by Region





World Top 15 Airlines in 2013



- 5 carriers from North America
- 5 carriers from Asia/Pacific
- 4 carriers from Europe
- **1** carrier from Middle East
- 2 low-cost carriers: Southwest and Ryanair
- Highest growth → Emirates with +15.8 %

RPK growth in 2013 vs 2012

Note: scheduled services

Source: ICAO Form A and ICAO estimates



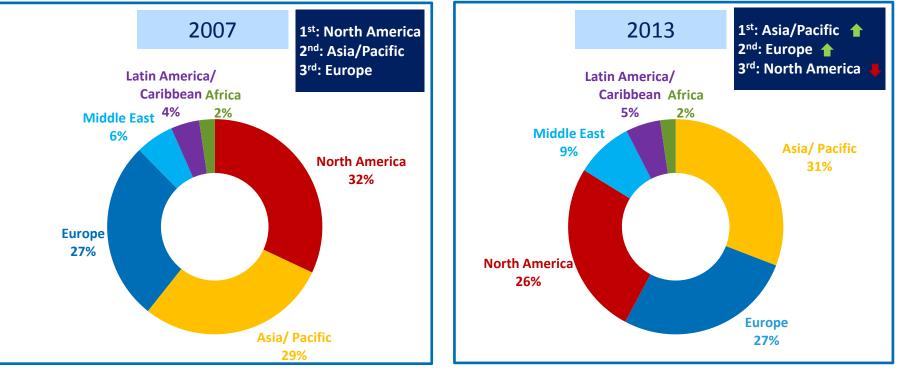
World Top 15 Airports in 2013





Passenger traffic: Worldwide distribution

Distribution in Revenue Passenger-Kilometres






World International Cargo Shipment

<u>Volume</u> of world international cargo shipment

<u>Value</u> of world international cargo shipment

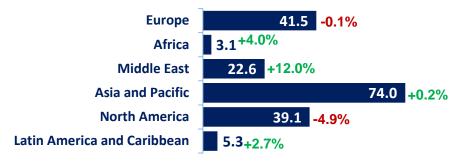


Surface modes



World Air Cargo in 2013







Freight Tonne-Kilometres

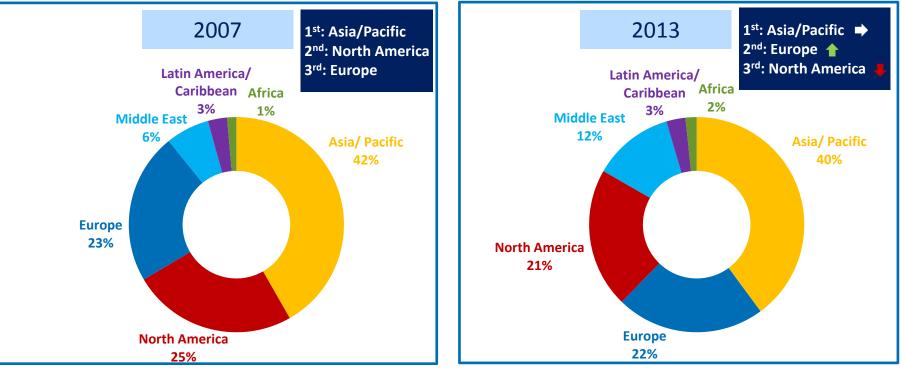
ICAO is expecting **+4.6** % freight traffic growth in 2014*

* Preliminary result



Air Cargo Traffic: Worldwide Distribution

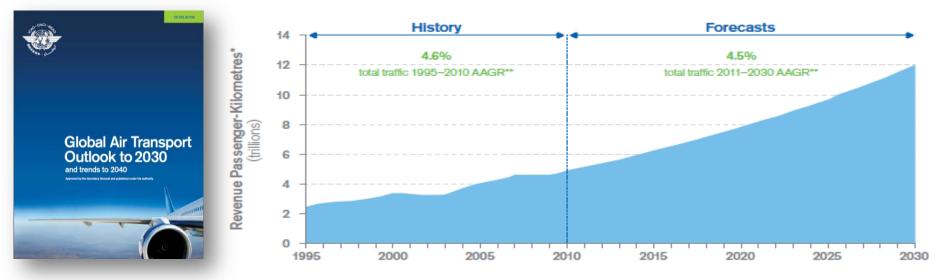
Distribution in Freight Tonne-Kilometres





Encouraging Outlook

World scheduled passenger traffic



*: Scheduled and non-scheduled services **: Average Annual Growth Rate



Encouraging Outlook

